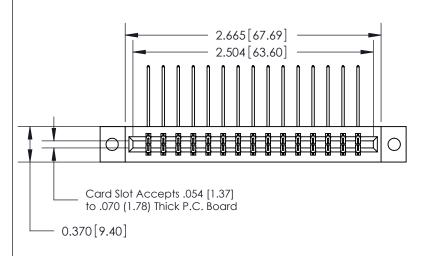
#### **Mounting Option**

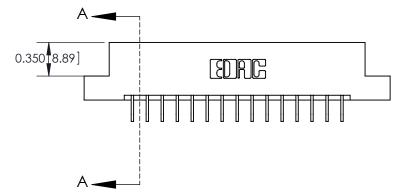
02-.128 (3.25) Dia. Mounting Holes

#### **Contact Detail**

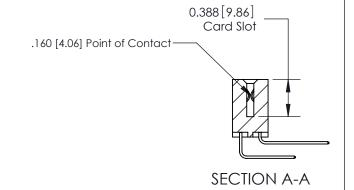
559-90 Degree Bend (Code 541 Contacts)

.156 [3.96] Contact Spacing x .200 [5.08] Row Spacing









## **See Accompanying Page for:**

- **Bend Detail**
- **Mounting Options**
- **Features and Specifications**

| 333 Series Card Edge Connector |
|--------------------------------|
| Part Number: 333-030-559-202   |

YOUR CONNECTION TO QUALITY & SERVICE

|   | ACAD REFERENCE NO | . 333 ENG MASTER |
|---|-------------------|------------------|
|   | DRAWN: J.LEE      | DATE: OCT. 14/09 |
|   | CHECKED:          | DATE:            |
|   | SCALE: NTS        | SHEET 1 OF 4     |
| 0 | DRAWING NUMBER    | ISSUE            |

333 Assembly

THIS IS A C.A.D. GENERATED DRAWING DO NOT MAKE MANUAL REVISIONS TO MASTER.

ISSUE NUMBER

ORIGINAL

1



| 333 Series Card Edge Conn  | ACAD REFERENCE NO. 333 ENG MASTER   |                  |         |        |
|--|---|------------------|---------|--------|
| Contact Bend Detail  | DRAWN: J.LEE  | DATE: OCT. 14/09 |         |        |
| Contact bend betail  |   | CHECKED:         | DATE:   |        |
| TO THE BROWN OF TH |   | SCALE: NTS       | SHEET 2 | 2 OF 4 |
|  | TORONTO, ONTARIO SHELL PROPERTY OF EDAC INC., AND SHALL NOT BE REPRODUCED, OR COPIED OR USED AS THE BASIS FOR THE | DRAWING NUMBER   |         | ISSUE  |
|  | CANADA  OR USED AS THE BASIS FOR THE MANUFACTURE OR SALE OF APPARATUS WITHOUT WRITTEN PERMISSION.                 |                  |         | 1      |

THIS IS A C.A.D. GENERATED DRAWING DO NOT MAKE MANUAL REVISIONS TO MASTER



SSUE NUMBER

DRIGINAL

1



| 333 Series Card Edge Connector |  |                | ACAD REFERENCE NO. 333 ENG MASTER  |             |         |           |       |
|--------------------------------|--|----------------|--|-------------|---------|-----------|-------|
|                                | Mounting Options   |                | DRAWN:   | J.LEE       | DATE: O | CT. 14/09 |       |
|                                |  |                | CHECKED  | ):          | DATE:   |           |       |
|                                | The second secon |                | SCALE:   | NTS         | SHEET : | 3 OF 4    |       |
|                                |  | RONTO, ONTARIO | ARE THE PROPERTY OF EDAC INC.,AND SHALL NOT BE REPRODUCED,OR COPIED OR USED AS THE BASIS FOR THE | DRAWING     | NUMBER  |           | ISSUE |
|                                | YOUR CONNECTION TO QUALITY & SERVICE OR USED AS THE BASIS FOR THE MANUFACTURE OR SALE OF APPARATUS WITHOUT WRITTEN PERMISSION.   |                | 3  | 33 Assembly |         | 1         |       |

ISSUE NUMBER

ORIGINAL



#### **Features**

- .156 (3.96) Contact Spacing x .200 (5.08) Row Spacing
- Accepts .062 (1.57) Nominal Thickness P.C. Board
- High Profile Insulator Body .600 (15.24)
- Contact Termination Options include P.C. Tail, Wire Hole, Wire Wrap, 90 Degree, & Extender Board Bends
- Single or Dual Row Configurations
- Variety of Mounting Options, Flush or Offset Lugs
- Accepts Between Contact and In-Contact Polarizing Keys

### **Specifications**

- Insulator Material: Thermoplastic Polyester, UL 94V-0, Colour: Green
- Contact Material: Copper, Nickel, Tin Alloy CA-725
- Contact Plating: Gold on the Mating Area, Tin on the Contact Tails, Nickel Underplate
- Current Rating: 3 Amperes Continuous
- Contact Resistance: 10 Milliohms Maximum
- Dielectric Withstanding Voltage: 1800 V AC rms at Sea Level Between Adjacent Contacts
- Insulation Resistance: 5000 Megohms Minimum
- Operating Temperature: -65 to +105 Degrees C
- Insertion Force: 16 oz (4.45 N) Maximum per Contact Pair when Tested with a .070 (1.78) Thick Gauge
- Withdrawal Force: 1 oz (0.28 N) Minimum per Contact Pair when Tested with a .054 (1.37) Thick Gauge

| 333 Series Card Edge Connector     | ACAD REFERENCE NO. 333 ENG MASTER                |
|------------------------------------|--|
| Features and Specifications        | DRAWN: J.LEE DATE: OCT. 14/09                    |
| realities and specifications       | CHECKED: DATE:                                   |
|                                    | WINGS AND SPECIFICATIONS SCALE: NTS SHEET 4 OF 4 |
| I SI I I ORONTO, ONTARIO SHALL NOT | BE REPRODUCED, OR COPIED DRAWING NUMBER ISSUE    |
|                                    | JRE OR SALE OF APPARATUS 333 Assombly 1          |

# **Mouser Electronics**

**Authorized Distributor** 

Click to View Pricing, Inventory, Delivery & Lifecycle Information:

EDAC:

333-030-559-202