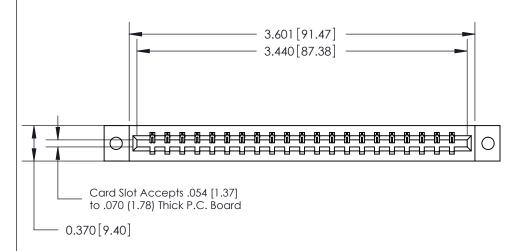
**Mounting Option** 

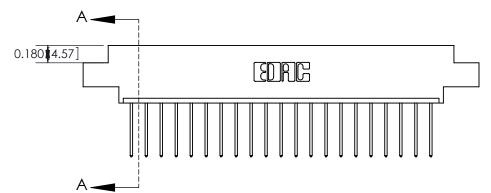
02-.128 (3.25) Dia. Mounting Holes

#### **Contact Detail**

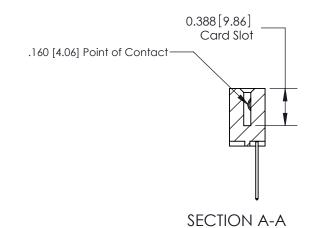
540-Wire Wrap .025 Sq.(0.64 Sq.) - Tail LG=.560(14.22)

.156 [3.96] Contact Spacing x .200 [5.08] Row Spacing









## **See Accompanying Page for:**

- **Bend Detail**
- **Mounting Options**
- **Features and Specifications**

333 Series Card Edge Connector Part Number: 333-021-540-602



|   | ACAD REFERENCE NO. 333 ENG MASTER |                  |  |  |  |
|---|-----------------------------------|------------------|--|--|--|
|   | DRAWN: J.LEE                      | DATE: OCT. 14/09 |  |  |  |
|   | CHECKED:                          | DATE:            |  |  |  |
|   | SCALE: NTS                        | SHEET 1 OF 4     |  |  |  |
| ) | DRAWING NUMBER                    | ISSUE            |  |  |  |

333 Assembly

THIS IS A C.A.D. GENERATED DRAWING DO NOT MAKE MANUAL REVISIONS TO MASTER.

1



| 333 Series Card Edge Conn  | ACAD REFERENCE NO. 333 ENG MASTER  |                  |         |        |
|--|--|------------------|---------|--------|
| Contact Bend Detail  | DRAWN: J.LEE   | DATE: OCT. 14/09 |         |        |
| Contact bend Detail  |  | CHECKED:         | DATE:   |        |
| EDAC INC   |  |                  | SHEET 2 | 2 OF 4 |
| TORONTO, ONTARIO  ARE THE PROPERTY OF EDAC INC., AND SHALL NOT BE REPRODUCED, OR COPIE OR LISED AS THE RASIS FOR THE | DRAWING NUMBER   |                  | ISSUE   |        |
|  | CANADA OR USED AS THE BASIS FOR THE MANUFACTURE OR SALE OF APPARATUS WITHOUT WRITTEN PERMISSION. |                  |         | 1      |

THIS IS A C.A.D. GENERATED DRAWING
DO NOT MAKE MANUAL REVISIONS TO MASTER



1220F NOWRE

ORIGINAL

1



| 333 Series Card Edge Connector      |   |          | ACAD REFERENCE NO. 333 ENG MASTER |         |           |  |
|-------------------------------------|---|----------|-----------------------------------|---------|-----------|--|
|                                     |   | DRAWN:   | J.LEE                             | DATE: O | CT. 14/09 |  |
|                                     |   | CHECKED: |                                   | DATE:   |           |  |
| EDAC INC                            |   |          | NTS                               | SHEET ; | 3 OF 4    |  |
| TORONTO, ONTARIO                    | ARE THE PROPERTY OF EDAC INC.,AND SHALL NOT BE REPRODUCED,OR COPIED OR USED AS THE BASIS FOR THE MANUFACTURE OR SALE OF APPARATUS WITHOUT WRITTEN PERMISSION. | DRAWING  | NUMBER                            |         | ISSUE     |  |
| YOUR CONNECTION TO QUALITY & SERVIC |   | 33       | 33 Assembly                       |         | 1         |  |

ISSUE NUMBER

ORIGINAL



### **Features**

- .156 (3.96) Contact Spacing x .200 (5.08) Row Spacing
- Accepts .062 (1.57) Nominal Thickness P.C. Board
- High Profile Insulator Body .600 (15.24)
- Contact Termination Options include P.C. Tail, Wire Hole, Wire Wrap, 90 Degree, & Extender Board Bends
- Single or Dual Row Configurations
- Variety of Mounting Options, Flush or Offset Lugs
- Accepts Between Contact and In-Contact Polarizing Keys

## **Specifications**

- Insulator Material: Thermoplastic Polyester, UL 94V-0, Colour: Green
- Contact Material: Copper, Nickel, Tin Alloy CA-725
- Contact Plating: Gold on the Mating Area, Tin on the Contact Tails, Nickel Underplate
- Current Rating: 3 Amperes Continuous
- Contact Resistance: 10 Milliohms Maximum
- Dielectric Withstanding Voltage: 1800 V AC rms at Sea Level Between Adjacent Contacts
- Insulation Resistance: 5000 Megohms Minimum
- Operating Temperature: -65 to +105 Degrees C
- Insertion Force: 16 oz (4.45 N) Maximum per Contact Pair when Tested with a .070 (1.78) Thick Gauge
- Withdrawal Force: 1 oz (0.28 N) Minimum per Contact Pair when Tested with a .054 (1.37) Thick Gauge

| 333 Series Card Edge Connector     | ACAD REFERENCE NO. 333 ENG MASTER                |
|------------------------------------|--|
| Features and Specifications        | DRAWN: J.LEE DATE: OCT. 14/09                    |
| realities and specifications       | CHECKED: DATE:                                   |
|                                    | WINGS AND SPECIFICATIONS SCALE: NTS SHEET 4 OF 4 |
| I SI I I ORONTO, ONTARIO SHALL NOT | BE REPRODUCED, OR COPIED DRAWING NUMBER ISSUE    |
|                                    | JRE OR SALE OF APPARATUS 333 Assombly 1          |

# **Mouser Electronics**

**Authorized Distributor** 

Click to View Pricing, Inventory, Delivery & Lifecycle Information:

EDAC:

333-021-540-602