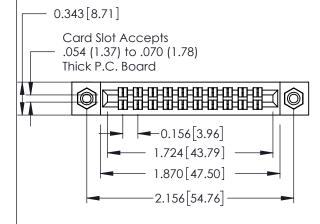
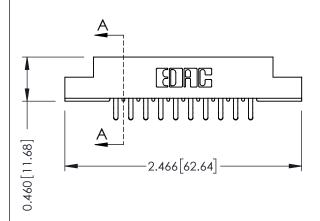
Mounting Option
08-#4-40 Unified Threaded Inserts

Contact Detail

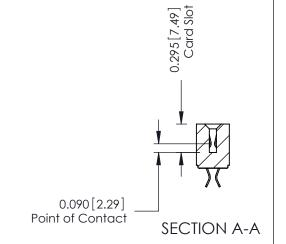
556-Extender Board Bend (Code 520 Contacts) .156 [3.96] Contact Spacing x .140 [3.56] Row Spacing THIS IS A C.A.D. GENERATED DRAWING DO NOT MAKE MANUAL REVISIONS TO M

ORIGINAL





See Accompanying Page for:
Mounting Options



305 ENG MASTER

DATE: SEPT. 21/09

SHEET 1 OF 2

305 / 315 / 355 Card Edge Connector Part Number: 305-020-556-208			ACAD REFERENCE NO.	
			DRAWN:	J.LEE
			CHECKED:	
	EDAC INC	THESE DRAWINGS AND SPECIFICATIONS ARE THE PROPERTY OF EDAC INCAND	SCALE:	NTS
	TORONTO, ONTARIO	SHALL NOT BE REPRODUCED,OR COPIED OR USED AS THE BASIS FOR THE	DRAWING	NUMBER
OUR CONNECTION TO	0711171071	MANUFACTURE OR SALE OF APPARATUS WITHOUT WRITTEN PERMISSION.	3	05 Assembly



Mouser Electronics

Authorized Distributor

Click to View Pricing, Inventory, Delivery & Lifecycle Information:

EDAC:

305-020-556-208