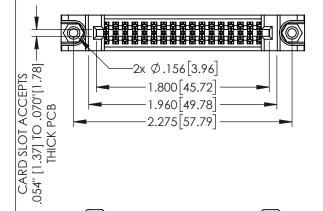
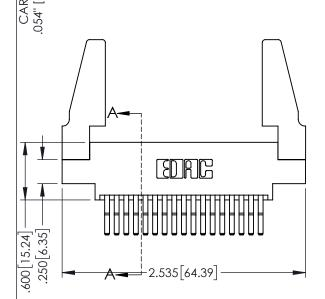
<u>Contact Dimensions:</u>
560-Extender Board Bend (Code 523 Contacts)
See Sheet 2 for Contact Code 555, 556, 558, 559, 560 Dimensions

1





345/395 SERIES CARD EDGE CONNECTOR PART NUMBER: 345-034-560-888

YOUR CONNECTION TO QUALITY & SERVICE

	CHECKED:		DATE:	
	SCALE:	1:1	SHEET '	1 OF 2
)	DRAWING	NUMBER	•	ISSUE
	34	5-ENG-MASTER		1

DRAWN: R.STA.MONICA

SECTION A-A

345-ENG-MASTER

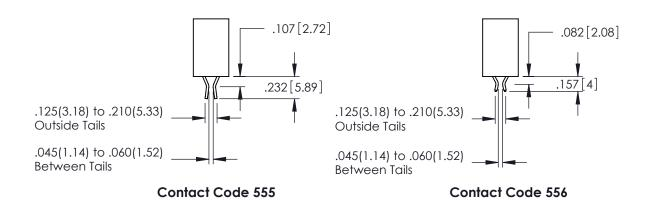
DATE:MAY.16/2017

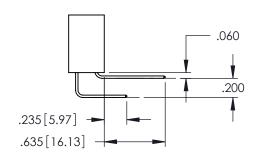
INSULATOR MATERIAL: THERMOPLASTIC PBT BLACK, UL 94V-0 CONTACT MATERIAL; COPPER TIN ALLOY

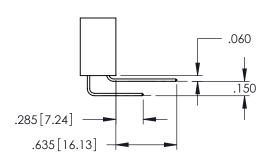
CONTACT PLATING: GOLD ON THE MATING AREA, TIN PLATING ON THE CONTACT TAILS, NICKEL UNDERPLATE

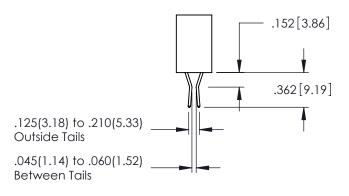
160 [4.06] POINT OF CONTACT .330[8.38] CARD SLOT











Contact Code 558

Contact Code 559

Contact Code 560

INSULATOR MATERIAL: THERMOPLASTIC POLYESTER, UL 94V-0

DAP MATERIAL AVAILABLE UPON REQUEST

CONTACT MATERIAL; COPPER ALLOY CONTACT PLATING: GOLD ON THE MATING AREA, TIN PLATING ON THE CONTACT TAILS, NICKEL UNDERPLATE

345/395 SERIES CARD EDGE CONNECTOR CONTACT CODE 555,556,558,559,560 DIMENSIONS

YOUR CONNECTION TO QUALITY & SERVICE

	ACAD REFERENCE NO. 345-ENG-MASTER				
	DRAWN: R.STA.MONICA	DATE:MAY.16/2017			
	CHECKED:	DATE:			
	SCALE: 1:1	SHEET 2 OF 2			
D	DRAWING NUMBER	ISSUE			

345-ENG-MASTER

Mouser Electronics

Authorized Distributor

Click to View Pricing, Inventory, Delivery & Lifecycle Information:

EDAC:

345-034-560-888