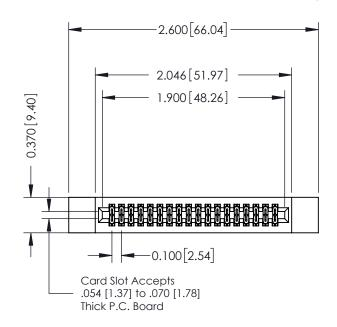
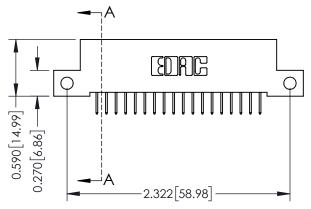
Mounting Option

12-.128 (3.25) Dia. Side Mounting Holes

Contact Detail

524-P.C. Tail .018 Sq.(0.46 Sq.) - Tail LG=.185(4.70) .100 [2.54] Contact Spacing x .200 [5.08] Row Spacing





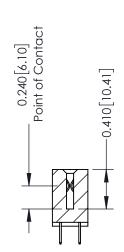
342 / 392 Card Edge Connector Part Number: 342-036-524-212

YOUR CONNECTION TO QUALITY & SERVICE

	DRAWN: J.LEE	DATE: OCT. 06/09		
	CHECKED:	DATE:		
S ID IED	SCALE: NTS	SHEET	1 OF 3	
	DRAWING NUMBER		ISSUE	
IS	342 Assembly		1	

See Accompanying Pages for:

- **Contact Bend Details**
- **Mounting Options**



SECTION A-A

342 ENG MASTER

THIS IS A C.A.D. GENERATED DRAWING DO NOT MAKE MANUAL REVISIONS TO MASTER. ISSUE NUMBER

ORIGINAL

1



342 / 392 Series Card Edge	ACAD REFERENCE NO. 342 ENG MASTER				
Contact Bend Detail			J.LEE	DATE: OCT. 06/09	
			CHECKED:		DATE:
TORONTO, ONTARIO ARE SHA	ARE THE PROBERTY OF EDAC INC. AND	SCALE:	NTS	SHEET :	2 OF 3
		DRAWING	NUMBER		ISSUE
		3	42 Assembly		1

THIS IS A C.A.D. GENERATED DRAWING DO NOT MAKE MANUAL REVISIONS TO MASTER



ISSUE NUMBER

ORIGINAL

1



342 / 392 Card Edge Conne	ACAD REFERENCE NO. 342 ENG MASTER				
Mounting Options	DRAWN: J.LEE	DATE: OCT. 06/09			
Moorning Opnoris		CHECKED:	DATE:		
EDAC INC	TORONTO, ONTARIO ARE THE PROPERTY OF EDAC INC.,AND SHALL NOT BE REPRODUCED,OR COPIED	SCALE: NTS	SHEET :	3 OF 3	
		DRAWING NUMBER	•	ISSUE	
YOUR CONNECTION TO QUALITY & SERVICE	MANUFACTURE OR SALE OF APPARATUS	342 Assembly		1	

Mouser Electronics

Authorized Distributor

Click to View Pricing, Inventory, Delivery & Lifecycle Information:

EDAC:

342-036-524-212