

- Chip Type SMD package
- Wide Frequency range
- Tape & Reel Packaging

PART NUMBERING GUIDE "EXAMPLE"

	Package Type	Frequency	Version	Tape and Reel Packaging
ECS -	HFR	- 20.00	Α	- TR

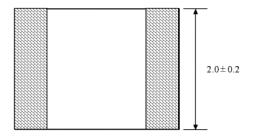
Sample Part Number: ECS-HFR-20.00-A-TR

OPERATING CONDITIONS/ELECTRICAL CHARACTERISTICS

PART NUMBER *	FREQUENCY RANGE (MHz)	FREQUENCY ACCURACY @ +25°C (%)	FREQUENCY STABILITY -20 ~ +80°C (%)		RESONANT RESISTANCE (Ω) MAX.	IC
ECS-HFR-[][].[][]-A	20.00 ~ 30.00	± 0.5	± 0.4	± 0.3	70	1/6 TC74
ECS-HFR-[][].[][]-A	30.01 ~ 50.00	± 0.5	± 0.3	± 0.3	60	HCUO4 x 2

^{*} Complete part number to include frequency i.e. ECS-HFR-20.00-A-TR

PACKAGE DIMENSIONS (mm)



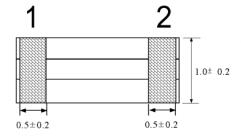
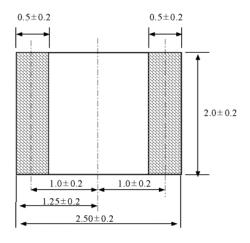


Figure 1) Top & Side View

Pad Connections		
1	In/Out	
2	Out/In	



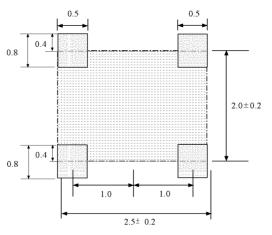


Figure 2) Bottom View & Suggested Land

Mouser Electronics

Authorized Distributor

Click to View Pricing, Inventory, Delivery & Lifecycle Information:

ECS:

ECS-HFR-48.00-A-TR