SEMI CONDUCTOR		
S2GF SERIES		
SURFACE MOUNT RECTIFIER VOLTAGE 400-1000 Volt CURRENT 2 Ampere	SMBF	Unit : inch(r
FEATURES		
 Plastic package has Underwriters Laboratory Flammability Classification 94V-O For surface mounted applications in order to optimize board space Low profile package Easy pick and place Glass passivated junction Lead free in compliance with EU RoHS 2011/65/EU directive Green molding compound as per IEC61249 Std (Halogen Free) 	0.178(4.50) 0.161(4.10)	(02:5)/(0) (02:5)/(0) (02:5)/(0) (02:5)/(0) (0) (0) (0) (0) (0) (0) (0) (0) (0)
MECHANICAL DATA	0.217(5.50)	Ť
Case: SMBF molded plastic Terminals: Solder plated, solderable per MIL-STD-750,Method 2026 Approx. Weight: 0.0018 ounces, 0.05 grams Polarity: Color band denotes cathode end		
	0.048(1.20) 0.031(0.80)	0.048(1.20) 0.031(0.80)
Cathode Anode		

MAXIMUM RATINGS AND ELECTRICAL CHARACTERISTICS (TA=25°C unless otherwise noted)

PARAMETER		SYMBOL	S2GF	S2JF	S2KF	S2MF	UNITS
Recurrent Peak Reverse Voltage		V _{rrm}	400	600	800	1000	V
RMS Voltage		V _{rms}	280	420	560	700	V
DC Blocking Voltage		V _R	400	600	800	1000	V
Average Forward Current		I _{F(AV)}		А			
Peak Forward Surge Current : 8.3ms sing superimposed on rated load	gle half sine-wave	I _{FSM}		А			
Forward Voltage at 2A		V _F	1.1				V
DC Reverse Current at Rated DC Blocking Voltage	T _J =25°C	I _R	1				μΑ
Typical Junction Capacitance	$V_R=4V, 1MHz$	C		рF			
Typical Thermal Resistance ,Junction to I Junction to A	_ead (Note 1) Ambient (Note 1)	$f R_{_{ heta JL}} \ R_{_{ heta JA}}$	22 62.5			°C / W	
Operating Junction Temperature and Stor	age Temperature Range	T_,T _{stg}				°C	

NOTES :

1. Mounted on 48cm² FR-4 PCB.

ΡΛΝ

SEMI CONDUCTOR

S2GF SERIES

RATING AND CHARACTERISTIC CURVES

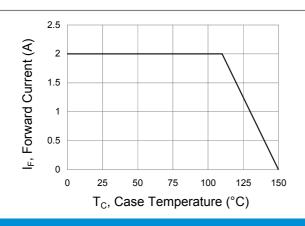


Fig.1 Forward Current Derating Curve

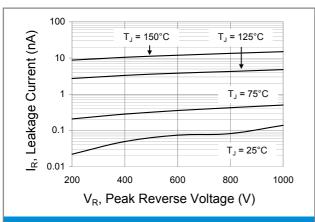


Fig.3 Typical Reverse Characteristics

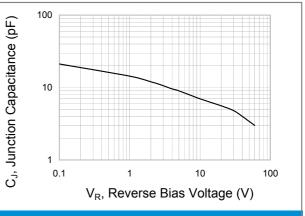


Fig.2 Typical Junction Capacitance

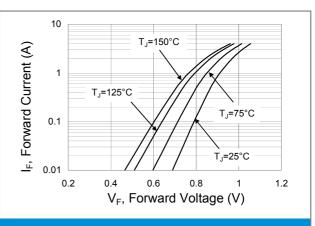
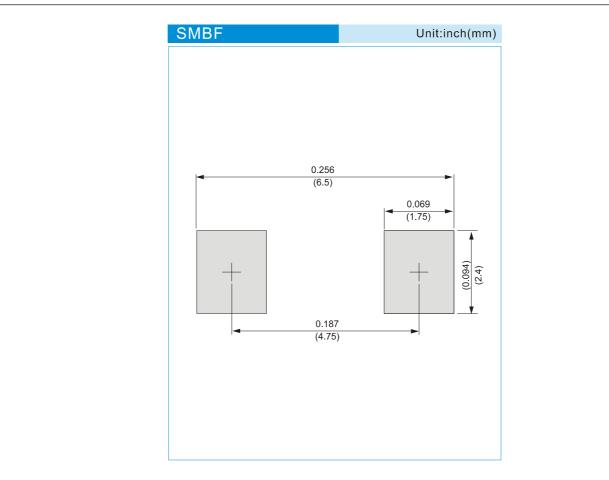


Fig.4 Typical Forward Characteristics



S2GF SERIES

MOUNTING PAD LAYOUT



ORDER INFORMATION

Packing information

T/R - 5K per 13" plastic Reel



S2GF SERIES

Part No_packing code_Version

S2GF_R1_00001 S2GF_R2_00001

For example :

RB500V-40_R2_00001

Т

Part No.

- Serial number Version code means HF
- Packing size code means 13"
- Packing type means T/R

Packing Code XX		Version Code XXXXX				
Packing type	1 st Code	Packing size code	2 nd Code	HF or RoHS	1 st Code	2 nd ~5 th Code
Tape and Ammunition Box (T/B)	Α	N/A	0	HF	0	serial number
Tape and Reel (T/R)	R	7"	1	RoHS	1	serial number
Bulk Packing (B/P)	В	13"	2			
Tube Packing (T/P)	т	26mm	X			
Tape and Reel (Right Oriented) (TRR)	S	52mm	Y			
Tape and Reel (Left Oriented) (TRL)	L	PANASERT T/B CATHODE UP (PBCU)	U			
FORMING	F	PANASERT T/B CATHODE DOWN (PBCD)	D			





Disclaimer

- Reproducing and modifying information of the document is prohibited without permission from Panjit International Inc..
- Panjit International Inc. reserves the rights to make changes of the content herein the document anytime without notification. Please refer to our website for the latest document.
- Panjit International Inc. disclaims any and all liability arising out of the application or use of any product including damages incidentally and consequentially occurred.
- Panjit International Inc. does not assume any and all implied warranties, including warranties of fitness for particular purpose, non-infringement and merchantability.
- Applications shown on the herein document are examples of standard use and operation. Customers are responsible in comprehending the suitable use in particular applications. Panjit International Inc. makes no representation or warranty that such applications will be suitable for the specified use without further testing or modification.
- The products shown herein are not designed and authorized for equipments requiring high level of reliability or relating to human life and for any applications concerning life-saving or life-sustaining, such as medical instruments, transportation equipment, aerospace machinery et cetera. Customers using or selling these products for use in such applications do so at their own risk and agree to fully indemnify Panjit International Inc. for any damages resulting from such improper use or sale.
- Since Panjit uses lot number as the tracking base, please provide the lot number for tracking when complaining.

Mouser Electronics

Authorized Distributor

Click to View Pricing, Inventory, Delivery & Lifecycle Information:

Panjit: <u>S2JF_R2_00001</u>