Plastic package has Underwriters Laboratory

Flammability Classification 94V-O.

Low power loss, High efficiency

40~200 V

SURFACE MOUNT SCHOTTKY BARRIER RECTIFIERS Current

8 A

Lead free in compliance with EU RoHS 2011/65/EU directive. • • Green molding compound as per IEC61249 Std..(Halogen Free)

High surge capacity

Mechanical Data

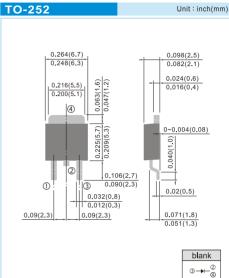
- Case: TO-252 Molded plastic
- Terminals: Solder plated, solderable per MIL-STD-750, Method 2026

• For surface mounted applications in order to optimize board space

- Polarity: As marking ٠
- Standard packaging: 16mm tape (EIA-481) ٠
- Approx. Weight: 0.0104 ounces, 0.297 grams
- Marking: Part number •

Maximum Ratings ($T_A=25^{\circ}C$ unless otherwise noted)

PARAMETER		SYMBOL	BD840S	BD845S	BD850S	BD860S	BD880S	BD890S	BD8100S	BD8150S	BD8200S	UNIT
Maximum repetitive peak reverse voltage		V _{RRM}	40	45	50	60	80	90	100	150	200	V
Maximum rms voltage		V _{RMS}	28	31.5	35	42	56	63	70	105	140	v
Maximum dc blocking voltage		V _R	40	45	50	60	80	90	100	150	200	v
Maximum average forward rectified current		I _{F(AV)}	8								А	
Peak forward surge current : 8.3ms single half sine-wave superimposed on rated load		I _{FSM}	85							А		
Maximum forward voltage at 8A		V _F	0.7 0.75 0.8 0.9			.9	V					
Maximum dc reverse current at	T _J =25 °C		0.05									mA
rated dc blocking voltage	T _J =100 °C	I _R	20									
Typical thermal resistance		R_{\ThetaJC}	5							°C/W		
Operating junction and storage temperature range		T _J ,T _{STG}	-55 to +150 -65 to +175						°C			





Voltage

Features

٠

٠

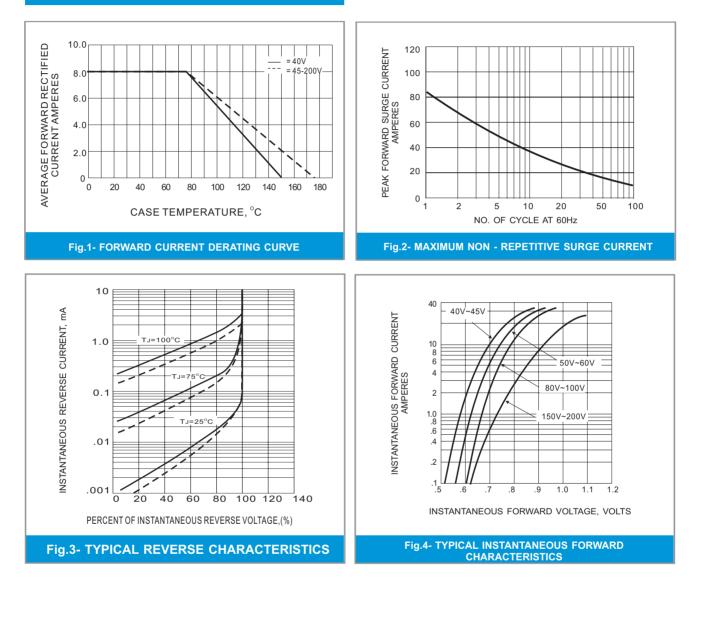
•







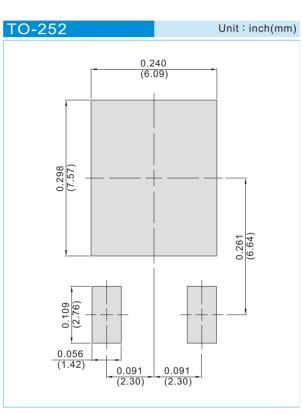
RATING AND CHARACTERISTIC CURVES







MOUNTING PAD LAYOUT



ORDER INFORMATION

- Packing information
 - T/R 3K per 13" plastic Reel



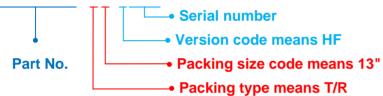


Part No_packing code_Version

BD840S_L2_00001 BD840S_S2_00001

For example :

RB500V-40_R2_00001



	Version Code XXXXX						
Packing type	1 st Code	Packing size code	2 nd Code	HF or RoHS	1 st Code	2 nd ~5 th Code	
Tape and Ammunition Box (T/B)	Α	N/A	0	HF	0	serial number	
Tape and Reel (T/R)	R	7"	1	RoHS	1	serial number	
Bulk Packing (B/P)	В	13"	2				
Tube Packing (T/P)	т	26mm	x				
Tape and Reel (Right Oriented) (TRR)	S	52mm	Y				
Tape and Reel (Left Oriented) (TRL)	L	PANASERT T/B CATHODE UP (PBCU)	U				
FORMING	F	PANASERT T/B CATHODE DOWN (PBCD)	D				





Disclaimer

- Reproducing and modifying information of the document is prohibited without permission from Panjit International Inc..
- Panjit International Inc. reserves the rights to make changes of the content herein the document anytime without notification. Please refer to our website for the latest document.
- Panjit International Inc. disclaims any and all liability arising out of the application or use of any product including damages incidentally and consequentially occurred.
- Panjit International Inc. does not assume any and all implied warranties, including warranties of fitness for particular purpose, non-infringement and merchantability.
- Applications shown on the herein document are examples of standard use and operation. Customers are responsible in comprehending the suitable use in particular applications. Panjit International Inc. makes no representation or warranty that such applications will be suitable for the specified use without further testing or modification.
- The products shown herein are not designed and authorized for equipments requiring high level of reliability or relating to human life and for any applications concerning life-saving or life-sustaining, such as medical instruments, transportation equipment, aerospace machinery et cetera. Customers using or selling these products for use in such applications do so at their own risk and agree to fully indemnify Panjit International Inc. for any damages resulting from such improper use or sale.
- Since Panjit uses lot number as the tracking base, please provide the lot number for tracking when complaining.

Mouser Electronics

Authorized Distributor

Click to View Pricing, Inventory, Delivery & Lifecycle Information:

Panjit: BD8200S_L2_00001