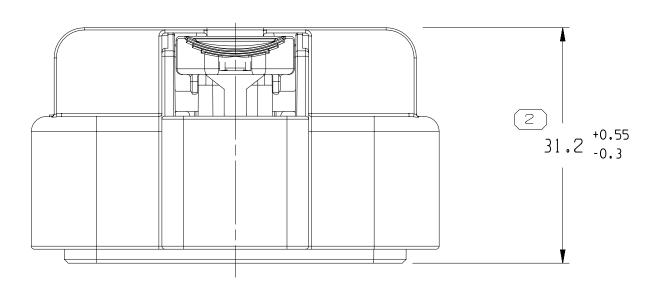


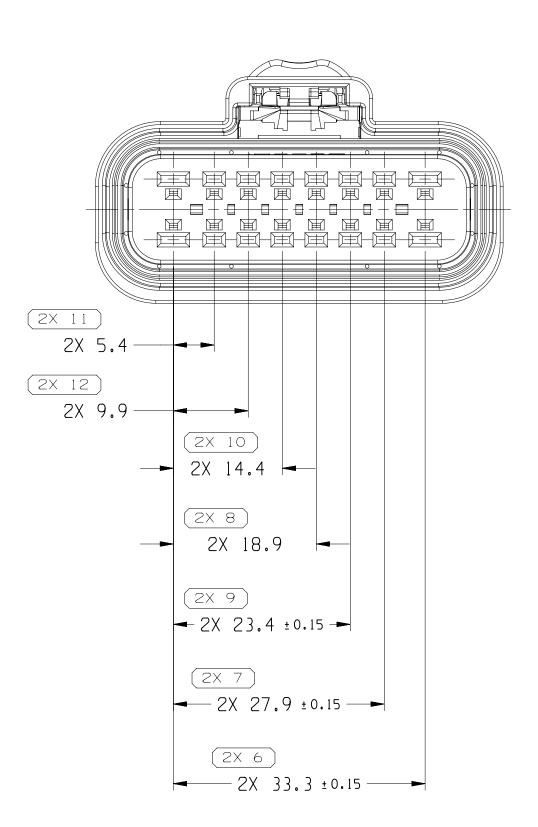
16

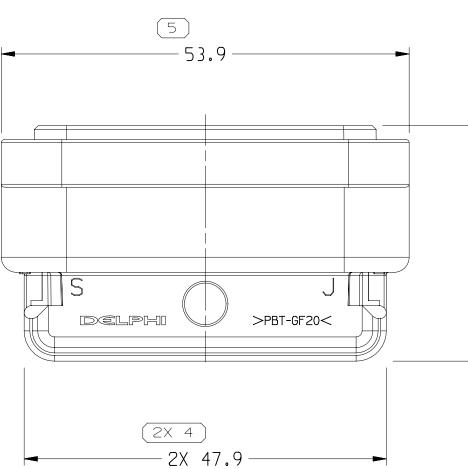
13

14

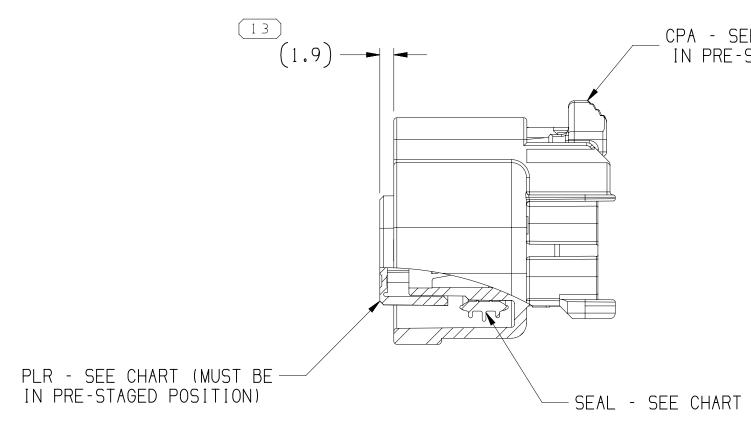
PART NO REV N/P CONNECTOR PLR SEAL CPA

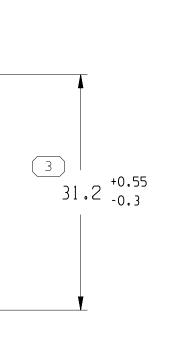






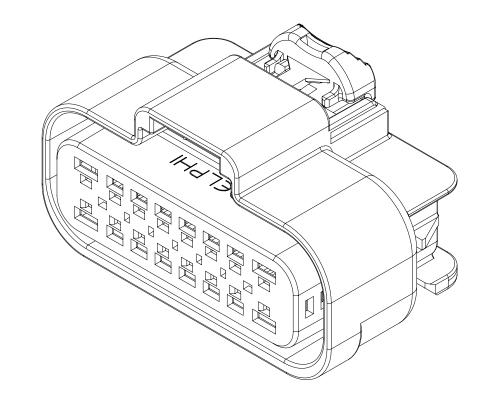
11



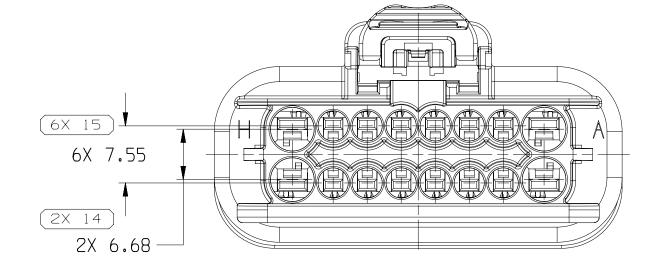


10

9



_ CPA - SEE CHART (MUST BE IN PRE-STAGED POSITION)



NOTES

- 1. UNLESS OTHERWISE SPECIFIED AND/OR INDICATED:
- DIMENSIONS ARE TO FACE OF VIEW SHOWN AND AUTOMATICALLY ROUNDED BY COMPUTER FOR INSPECTION. (SEE MATH MODEL FOR PRECISE DIMENSIONS.) FOR ALL OTHER DIMENSIONS NOT SHOWN BUT REQUIRED FOR TOOL BUILD, SEE MATH MODEL FOR PRECISE TOOL PATH DATA.
- 2. THIS PRODUCT IS NOT CATEGORIZED AS AN APPEARANCE ITEM, MINOR IMPERFECTIONS INCLUDING, BUT NOT LIMITED TO, FLOW MARKS, COLOR BLEMISHES, GATE VESTIGE, AND SOFT FLASH THAT DO NOT AFFECT THE FIT, FORM, OR FUNCTION OF THE PART ARE PERMISSIBLE PER EANP_4-3_CS_01_EN.
- 3. THIS CONNECTION MEETS OR EXCEEDS SAE/USCAR-2 AUGUST 1997, SECTION 5.3.1.2. TERMINAL DISENGAGE CRITERIA WITH THE APPLICATION OF A TERMINAL POSITION ASSURANCE (TPA) SECONDARY LOCK.
- 4. FOR APPLICATION DATA SEE THE INDIVIDUAL APPLICATION DRAWINGS.

2 PROCESS SENSITIVE DIMENSIC DIMENSIONS ENCLOSED IN () INDICATE REFERENCE DIMENSIONS AND NO TOLERANCE LIMITS ARE ESTABLISHED

4

 DIMENSIONAL RANGE (MM)
 CHART

 FROM
 > 0
 > 20
 > 30
 > 70
 > 100
 > 150
 > 200
 > 30

 TO
 20
 30
 70
 100
 150
 200
 250
 > 30

 TO
 20
 30
 70
 100
 150
 200
 250
 > 30

 TOLERANCE
 UNLESS
 OTHERWISE
 SPECIFIED

 ±0.15
 ±0.2
 ±0.3
 ±0.4
 ±0.5
 ±0.6
 ±0.8
 ±1
 ±1.

 ANGULAR TOLERANCE ±2°

5

A LINE DRAWN THROUGH A PART NUMBER INDICATES THAT PHYSICAL PARTS ARE NOT AVAILABLE FOR ORDERING. PART NUMBERS THAT DO NOT HAVE A LINE PRESENT INDICATE THAT PHYSICAL PARTS ARE AVAILABLE FOR ORDERING. CONTACT APTIV SALES TO ASSURE AVAILABILITY OF PARTS. DWG TYPE PART DRAWING	• A P T I V • CONNECTION SYSTEMS WARREN, OH COPYRIGHT 2018 APTIV. ALL RIGHTS RESERVED. THIS DRAWING IS THE PROPERTY OF APTIV AND CONTAINS APTIV CONFIDENTIAL INFORMATION. THE REPRODUCTION, DISTRIBUTION AND UTILIZATION OF THIS DOCUMENT OR ITS RELATED CAD MATH DATA, AS WELL AS COMMUNICATION OF ANY CONTENT TO OTHERS, WITHOUT EXPRESS AUTHORIZATION, IS PROHIBITED.					
STYLE VOLUME (CM ³) UNLESS OTHERWISE SPECIFIED THIS DOCUMENT IS IN ACCORDANCE WITH ASME Y14,5M-1994 AS AMENDED BY THE GM GLOBAL DIMENSIONING AND TOLERANCING ADDENDUM - 1997. ALL GEOMETRIC TOLERANCES AND RELATED DATUMS APPLY RFS. RULE #1(PERFECT FORM AT	DATE DR APVD1 YAMIR TELLEZ 23AU18 APVD2 HECTOR VASQUEZ 23AU18 APVD3 HECTOR VASQUEZ 23AU18 APVD4 APVD5 SUBSTANCES OF CONCERN AND RECYCLED CONTENT PER APTIV 10949001	B				
MMC) DOES NOT APPLY WHEN RELATIONSHIP BETWEEN FEATURES IS ESTABLISHED BY ORIENTATION OR LOCATION TOLERANCES. SEPARATE POSITION CALLOUTS MAY BE GAGED SEPARATELY, REGARDLESS OF DATUM REFERENCE. ALL DIMENSIONS ARE IN MILLIMETERS ON REFERENCE E THIRD ANGLE PROJECTION OO .2	MATERIAL SEE CHART PRAWING NAME TAXI ASM CONN F GT 150 280 SLD DRAWING NUMBER 15453981 SIZE SCALE FRAME NO SHEET NO STG REV N/ A0 2:1 0 F 1 2 0 F R 02 -					

		3						2			1				
BOLS	[DWG STATUS			ZONE		REVISION HISTORY		AUTH	DR		DAPVD			
G	DATE	STG	REV	N/P	CHG	ZONL					Norri			2	2
-	22AU18	R	01	-	-		3524	138 - RELEASED			440677	KYT	ΗV	ΗV	
	13FE19	R	02	-	-		3524	138 - UPDATED PA	RT AVAILABIL	ITY	442318	JLL	JAA	RJR	١

Mouser Electronics

Authorized Distributor

Click to View Pricing, Inventory, Delivery & Lifecycle Information:

<u>Aptiv:</u> 35240138