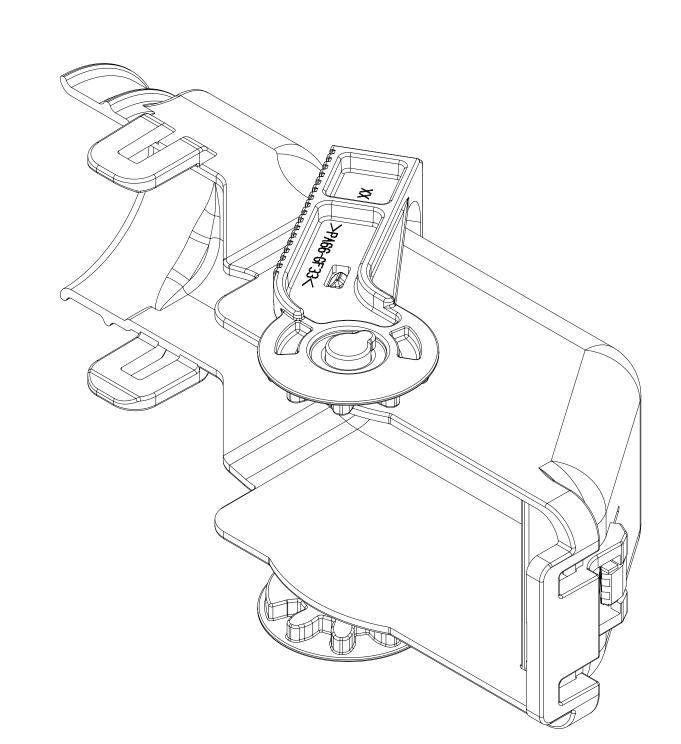
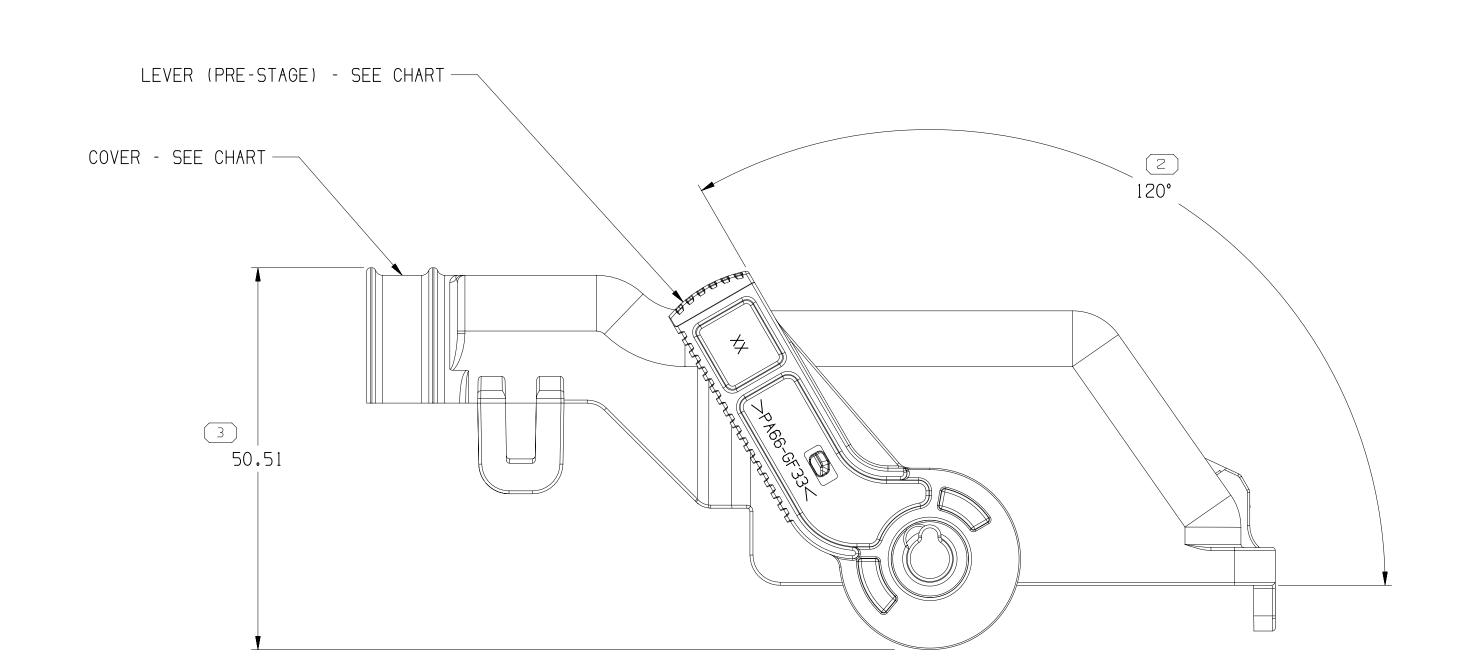
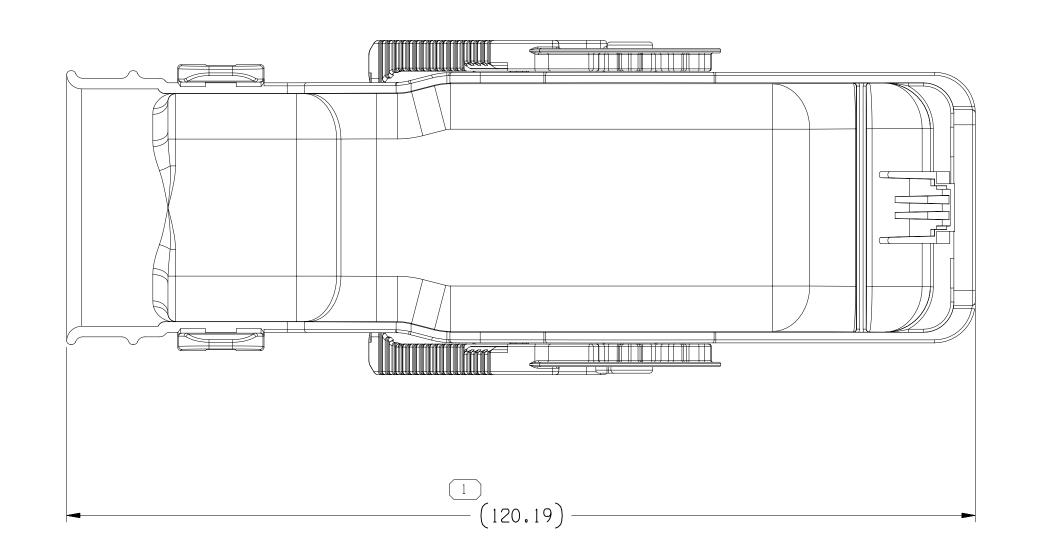
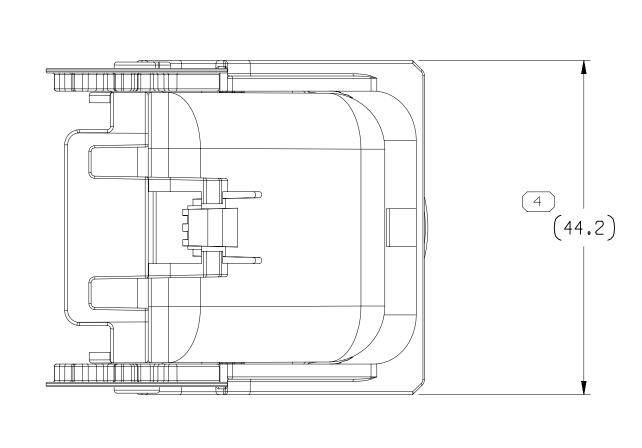
	SYMBOL DEFINITION	MISSING SYMBOL		
=	A DIMENSION WITHOUT AN INSPECTION REPORT SYMBOL DOES NOT REQUIRE INSPECTION. IT MAY BE CONTROLLED ON THE INDIVIDUAL COMPONENT DRAWING.	TOTAL NO OF INSPECTIONS REQUIRED	4	NO MISSING SYMB NUMBER
		LAST NO. USED	4	

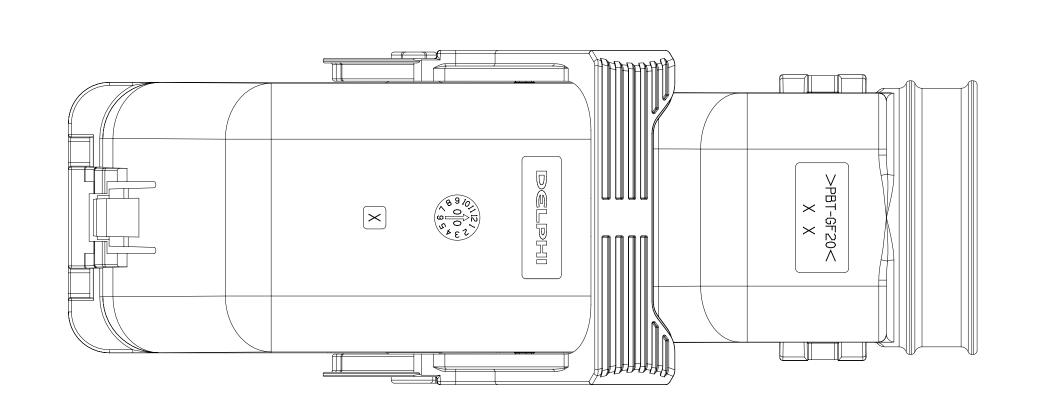
	3			2		<u></u>							
MBOLS	DWG STATUS					ZONE		REVISION HISTORY		AUTH	7	APVD	ΔΕ
VIDOLO	DATE	STG	REV	N/P	CHG	ZOINL		NEVISION HISTON		, MOTH		1 1	
SYMBOL R	22SE15	R	01	ı	ı		33111591 - WAS SEPARATE DRAWING AND 33273779 - RELEASED PART DRAWING		430398	RRR	RRR	Т	
	25MY16	R	02	-	-		REVI	SED GRAPHICS		433085	SM	SM	Т
	15N018	R	03	-	-		3311	.1591 - UPDATED PART AVAILABIL	ITY	441596	KRK	KRK	K
	29N018	R	04	-	-		3327	73779 - UPDATED PART AVAILABIL	ITY	441739	SM	RRR	K
	20MY21	R	05	-	-		ALL	PARTS - REVISED GRAPHICS		553821	VS	ΚV	Т











NOTES

1. UNLESS OTHERWISE SPECIFIED AND/OR INDICATED:

DIMENSIONS ARE TO FACE OF VIEW SHOWN AND AUTOMATICALLY ROUNDED BY COMPUTER FOR INSPECTION (SEE MATH MODEL FOR PRECISE DIMENSIONS). FOR ALL OTHER DIMENSIONS NOT SHOWN BUT REQUIRED FOR TOOL BUILD, SEE MATH MODEL FOR PRECISE TOOL PATH DATA.

- 2. THIS PRODUCT IS NOT CATEGORIZED AS AN APPEARANCE ITEM, MINOR IMPERFECTIONS INCLUDING, BUT NOT LIMITED TO, FLOW MARKS, COLOR BLEMISHES, GATE VESTIGE, AND SOFT FLASH THAT DO NOT AFFECT THE FIT, FORM, OR FUNCTION OF THE PART ARE PERMISSIBLE PER DPNP-4.7-CS-01.
- 3. REFERENCE MATING COMPONENTS OR EQUIVALENT:
 - TAXI ASM CONNECTOR 33111404
- 4. THIS ASSEMBLY MUST BE SHIPPED AS SHOWN.
- 5. THIS ASSEMBLY WAS DESIGNED WITHOUT CPA.

5 4	3	2
FROM > 0 > 20 > 30 > 70 > 100 > 150 > 200 > 250 > 30 TO 20 30 70 100 150 200 250 300 40 TOLERANCE UNLESS OTHERWISE SPECIFIED ±0.15 ±0.2 ±0.3 ±0.4 ±0.5 ±0.6 ±0.8 ±1 ±1. ANGULAR TOLERANCE ±2°	USE MATH (1) NX	DRAWING NUMBER SIZE SCALE FRAME A0 2:1 1 OF
OR HE 4.7-CS-01. N/A PROCESS SENSITIVE DIMENSION DIMENSIONS ENCLOSED IN () INDICATE	PART NUMBERS THAT DO NOT HAVE A LINE PRESENT INDICATE THAT PHYSICAL PARTS ARE AVAILABLE FOR ORDERING. CONTACT APTIV SALES TO ASSURE AVAILABILITY OF PARTS. DWG TYPE PART DRAWING STYLE VOLUME (CM³) DISTR CODE THIS DOCUMENT IS IN ACCORDANCE WITH ASME Y14.5M-1994 AS AMENDED BY THE GM GLOBAL DIMENSIONING AND TOLERANCING ADDENDUM-2001. SEPARATE PATTERNS OF FEATURES MAY BE GAGED SEPARATELY REGARDLESS OF DATUM REFERENCES. ALL DIMENSIONS ARE IN MILLIMETERS	CONNECT Chenre COPYRIGHT 2015 APT THIS DRAWING IS THE PROPE CONFIDENTIAL INFORMATION. T UTILIZATION OF THIS DOCUMENT OF AS COMMUNICATION OF ANY CO AUTHORIZATION DR APVD1 R.RAMASWAMY APVD2 R.RAMASWAMY APVD3 TURNER KEVIN. APVD4 APVD5 SUBSTANCES OF CO CONTENT PER MATERIAL SEE DRAWING PRAWING NAME TAXI ASM
	A LINE DRAWN THROUGH A PART NUMBER INDICATES THAT PHYSICAL PARTS ARE NOT AVAILABLE	·AP

SUBSTANCES OF CONCERN AND RECYCLED CONTENT PER APTIV 10949001 SEE DRAWING TAXI ASM COV CONN DRAWING NUMBER

· APTIV ·

Chennai, India

COPYRIGHT 2015 APTIV. ALL RIGHTS RESERVED.

THIS DRAWING IS THE PROPERTY OF APTIV AND CONTAINS APTIV
CONFIDENTIAL INFORMATION. THE REPRODUCTION, DISTRIBUTION AND
UTILIZATION OF THIS DOCUMENT OR ITS RELATED CAD MATH DATA, AS WELL
AS COMMUNICATION OF ANY CONTENT TO OTHERS, WITHOUT EXPRESS
AUTHORIZATION, IS PROHIBITED.

DATE

21SE15 21SE15 22SE15

			4.0			
PART NO	REV	N/P	COVER	LEVER	REMARKS	
33111591	03	-	33111589	33111396	NON-VO	
33273779	03	<u> </u>	33273778	33273775	VO	

Mouser Electronics

Authorized Distributor

Click to View Pricing, Inventory, Delivery & Lifecycle Information:

Aptiv: 33111591