Switching Power Supply Enclosed Type SPPC 320W Series Single Output





- Built-in active PFC (Power Factor Protection), PF>0.95
- Compact size
- · Built-in cooling fan speed control
- Universal AC input
- Withstand 300Vac surge input for 5 sec
- · High efficiency, long life and high reliability
- Output protections: SCP/OLP/OPP
- Wide operating ambient temperature (-25°C~70°C)
- Operating altitude up to 5,000m
- 100% full load burn-in test
- · PCB both sides with conformal coating
- 105°C long life electrolytic capacitor

Product Description

Enclosed Switching Power Supply for AC DC and DC DC power requirements. The new SPPC family provides flexible OEM power solutions for industrial control and automation applications,

which in the case of the SPPC 320W ranges from 5V to 48V. All the range carries full certification offering a wide range of universal input and screw terminal connections.

Power supply model Panel mounted Output voltage Output power Input type (single phase) Power Factor Correction (PFC) Compact

Approvals



Output Performances

MODEL NO.	INPUT VOLTAGE	OUTPUT VOLTAGE	VOLTAGE ADJ	RATED CURRENT	VOLTAGE ACCURACY
Single Output Models					
SPPC 5320 1FC	85VAC~264VAC 120VDC~370VDC	5V	-5%~+10%	55 A	±1.0%
SPPC 12320 1FC	85VAC~264VAC 120VDC~370VDC	12V	-5%~+10%	25 A	±1.0%
SPPC 24320 1FC	85VAC~264VAC 120VDC~370VDC	24V	-5%~+10%	13 A	±1.0%
SPPC 48320 1FC	85VAC~264VAC 120VDC~370VDC	48V	-5%~+10%	6.7 A	±1.0%

Output Data

Current range	
SPPC 5320 1FC	0~55A
SPPC 12320 1FC	0~25A
SPPC 24320 1FC	0~13A
SPPC 48320 1FC	0~6.7A
Ripple and noise *Note	
SPPC 5320 1FC;	<150mV
SPPC 12320 1FC	<150mV
SPPC 24320 1FC	<200mV
SPPC 48320 1FC	<200mV

Line regulation	± 0.5%
Load regulation	± 1.0%
Turn on time	≤2S (230VAC input, Full load)
Output voltage accuracy	±1.0%
Temperature coefficient	±0.03%/°C
Hold up time	≥10mS (230VAC input, Full load)
Overshoot and Undershoot	< 5.0%

Note: Measured at 20MHz of bandwidth by using a 12" twisted pair-wire terminated with a 0.1uF & 10uF parallel capacitor.



Input Data All specifications are at nominal values, full load, 25°C unless otherwise noticed

Voltage range	85~ 264VAC	Leakage current	
	120 ~ 370VDC	Input-Output	<0.25mA
Inrush current	<50A@230VAC;	Input-PG	<1.0mA
	<30A@115VAC Cold start	Frequency range	47-63Hz
Efficiency		AC current (max.)	<4.5A
SPPC 5320 1FC	79%	PFC (Power Factor Correction)	PF>0.98/115VAC;
SPPC 12320 1FC	84.5%		PF>0.95/230VAC
SPPC 24320 1FC	87%		
SPPC 48320 1FC	87.5%		

Controls and Protection

Overload (OLP)	105%~150% of rated output current, hiccup mode, auto recovery	Over voltage (OVP)	105%~150% of rated output voltage, hiccup mode, auto recovery
Output short circuit (SCP)	Long-term mode, auto		
	recovery.		

General Data All specifications are at nominal values, full load, 25°C unless otherwise noticed

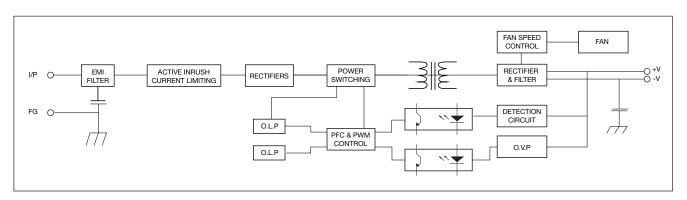
Ambient temperature	-25°C to +70°C	MTBF (MIL-HDBK-217F)	More than 200.000 hrs
Relative humidity	20%~90%RH	Case material	Metal
Storage	-40°C to +85°C	Dimensions LxWxD	199 x 99 x 50 mm
Cooling	Forced air (built-in fan	Packing	12 PCS/CTN.
	controlled by load and		G.W: 11.6kgs
	internal temperature)		0.04CBM
Insolation resistance I/O	≥100M ohms		

Norms and Standard

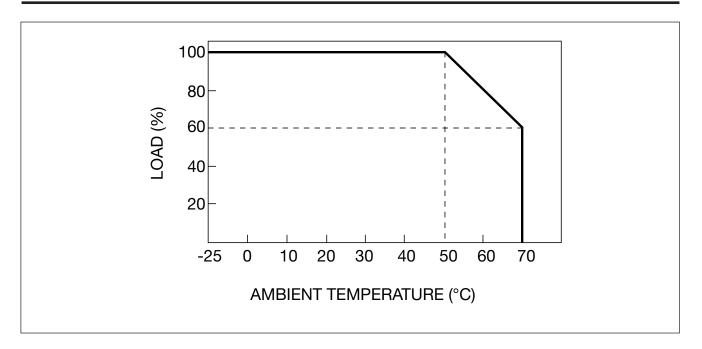
Safety standard	UL60950-1 2 nd Ed; IEC 60950-1:2005 (2 nd Ed); EN60950-1:2006	EMS immunity	Compliance to EN61000 -4- 2, 3, 4, 5, 6, 8, 11; heavy industry level.
Withstand voltage	Primary-Secondary: 3.0kVAC; ≤10mA. Primary-PG: 1.5kVAC; ≤10mA. Secondary PG: 0.5kVDC; ≤10mA	EMI conduction and radiation Harmonic current	Compliance to EN55022, Class B Compliance to EN61000-3- 2, Class D



Block Diagram

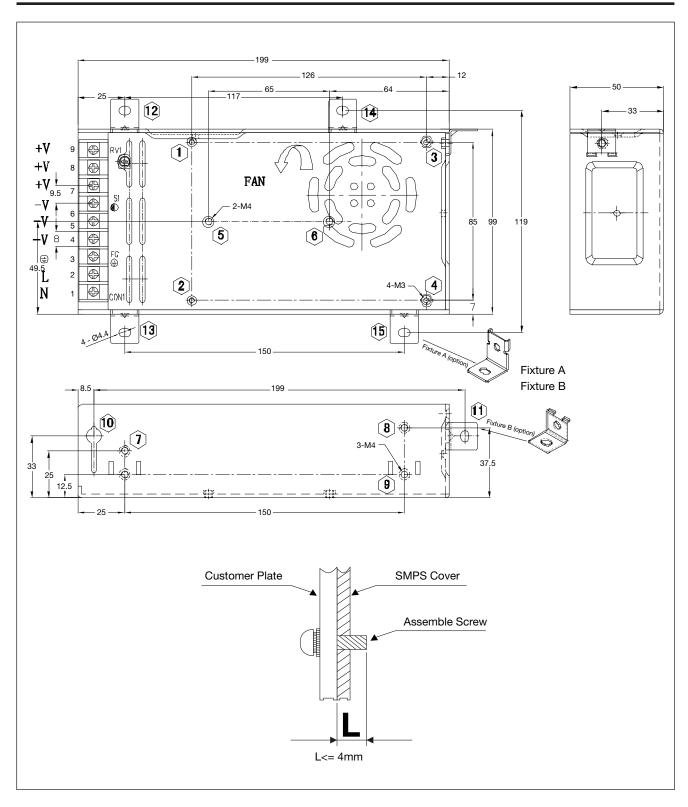


Derating Curve





Mechanical Drawing



Mouser Electronics

Authorized Distributor

Click to View Pricing, Inventory, Delivery & Lifecycle Information:

Carlo Gavazzi: