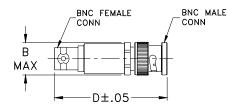
# Coaxial **Fixed Attenuator**

#### 50Ω **1W** 2dB

#### **Maximum Ratings**

| Operating Temperature            | -45°C to 100°C                  |
|----------------------------------|---------------------------------|
| Storage Temperature              | -55°C to 100°C                  |
| Permanent damage may occur if an | y of these limits are exceeded. |

#### **Outline Drawing**



### Outline Dimensions (inch)

| wt    | D     | В     |
|-------|-------|-------|
| grams | 1.94  | .62   |
| 30.0  | 49.28 | 15.75 |

## DC to 2000 MHz

#### Features

- excellent VSWR, 1.05:1 typ.
- excellent flatness, 0.15 dB typ. to 2000 MHz
- usable to 4000 MHz

#### **Applications**

- PCS
- instrumentation
- cellular





Generic photo used for illu: tration purposes only CASE STYLE: FF747

Connectors Model

BNC Male-BNC Female HAT-2+

+RoHS Compliant The +Suffix identifies RoHS Compliance. See our web site for RoHS Compliance methodologies and qualifications

#### **Electrical Specifications**

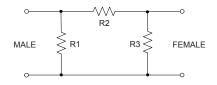
| FREQ.<br>RANGE<br>(MHz)        | ATTENUATION<br>(dB)<br>Flatness* |               |             | VSWR<br>(:1) |               |               | MAX.<br>INPUT<br>POWER |             |     |
|--------------------------------|----------------------------------|---------------|-------------|--------------|---------------|---------------|------------------------|-------------|-----|
|                                |                                  | DC-0.5<br>GHz | DC-1<br>GHz | DC-2<br>GHz  | Total<br>Band | DC-0.5<br>GHz | DC-1<br>GHz            | DC-2<br>GHz | (W) |
| f <sub>L</sub> -f <sub>U</sub> | Nom.                             | Тур.          | Тур.        | Тур.         | Тур.          | Тур.          | Typ.                   | Тур.        |     |
| DC-2000                        | 2±0.2                            | 0.05          | 0.10        | 0.15         | 0.25          | 1.05          | 1.10                   | 1.10        | 1.0 |

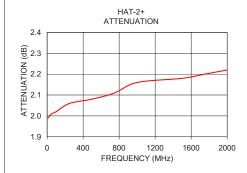
\* Flatness = variation over band divided by 2.

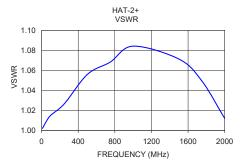
#### **Typical Performance Data**

| Frequency<br>(MHz) | Attenuation<br>(dB) | VSWR<br>(:1) |
|--------------------|---------------------|--------------|
| 10.00              | 1.99                | 1.00         |
| 50.00              | 2.01                | 1.01         |
| 100.00             | 2.02                | 1.02         |
| 250.00             | 2.06                | 1.03         |
| 500.00             | 2.08                | 1.06         |
| 750.00             | 2.11                | 1.07         |
| 1000.00            | 2.16                | 1.08         |
| 1500.00            | 2.18                | 1.07         |
| 1750.00            | 2.20                | 1.05         |
| 2000.00            | 2.22                | 1.01         |









Notes A. Performance and quality attributes and conditions not expressly stated in this specification document are intended to be excluded and do not form a part of this specification document. B. Electrical specifications and performance data contained in this specification document are based on Nini-Circuit's applicable established test performance criteria and measurement instructions. C. The parts covered by this specification document are subject to Mini-Circuit shandard limited warranty and terms and conditions (collectively, "Standard Terms"). Purchasers of this part are entitled to the rights and benefits contained therein. For a full statement of the Standard Terms and the exclusive rights and remedies thereunder, please visit Mini-Circuits vebsite at www.minicircuits.com/MCLStore/terms.jsp

**⊒**Mini-Circuits°

REV. G M151107 EDR-5087/4 HAT-2+ RVN/LC/CP/AM 200520

www.minicircuits.com P.O. Box 350166, Brooklyn, NY 11235-0003 (718) 934-4500 sales@minicircuits.com

## **Mouser Electronics**

Authorized Distributor

Click to View Pricing, Inventory, Delivery & Lifecycle Information:

Mini-Circuits: HAT-2+