50Ω DC to 33 GHz

The Big Deal

- Ultra-wideband, DC to 33 GHz
- Flat response
- Low insertion loss, 0.13 dB
- Excellent VSWR, 1.08:1
- Built-in flange for mounting directly to panel of equipment casing.



CASE STYLE: DJ1821-2

Product Overview

Mini-Circuits' 35FFL-35F50+ is a coaxial 3.5mm-F to 3.5mm-F adapter supporting a wide range of applications from DC to 33 GHz. This model provides excellent VSWR, low insertion loss, and flat response versus frequency. A built-in flange facilitates connections through equipment casing panels without the need for extra brackets or bulkhead adapters. The unit features rugged, passivated stainless steel construction with case body measuring 0.76" (I) x 0.34" (dia.) and flange area measuring 0.5 x 0.5".

Key Features

Feature	Advantages		
Wideband, DC to 33 GHz	Wide frequency range provides application flexibility and makes this model ideal for broadband and multi-band use.		
Excellent VSWR, 1.08:1	Provides good matching for 50Ω systems and minimizes signal reflections across wide frequency range.		
Low insertion loss, 0.13 dB	Provides excellent signal power transmission from input to output.		
Rugged, passivated stainless steel construction.	Stands up to wear and tear in demanding environments and provides excellent reliability.		
Very wide operating temperature range, -55 to +100°C	Withstands extreme operating conditions and is suitable for use near high power componentry where heat rise is common.		
Built-in flange	Ideal for making secure connections directly through panels of equipment casing.		

Notes

A. Performance and quality attributes and conditions not expressly stated in this specification document are intended to be excluded and do not form a part of this specification document.

A. Perioritarities and updating standards and conditions not expressly sectional and control may be a considered of the excluded and conformal part of mis specification document.
B. Electrical specifications and performance data contained in this specification document are based on Mini-Circuit's applicable established test performance criteria and measurement instructions.
The parts covered by this specification document are subject to Mini-Circuits standard limited warranty and terms and conditions (collectively, "Standard Terms"); Purchasers of this part are entitled to the rights and benefits contained therein. For a full statement of the Standard Terms and the exclusive rights and remedies thereunder, please visit Mini-Circuits' website at www.minicircuits.com/MCLStore/terms.jsp

Adapter 3.5mm-F to 3.5mm-F

35FFL-35F50+

DC to 33 GHz 50Ω

Maximum Ratings

Operating Temperature -55°C to 100°C -55°C to 100°C Storage Temperature Permanent damage may occur if any of these limits are exceeded.

Features

- · flat response
- excellent VSWR, 1.05 typ. up to 18 GHz and 1.08 typ. up to 33 GHz
- · low cost adapters, available from stock
- · rugged stainless steel body, passivated
- · 3.5 mm connector mates with SMA, K, 2.92 mm connectors
- · four hole mount

Applications

• interconnection of RF cable and equipment

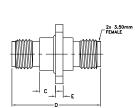
Generic photo used for illustration purposes only CASE STYLE: DJ1821-2

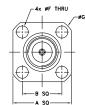
Model Connectors 35FFL-35F50+ 3.5mm-Female

+RoHS Compliant

The +Suffix identifies RoHS Compliance. See our web site for RoHS Compliance methodologies and qualifications

Outline Drawing





Parameter	Condition (GHz)	Min.	Тур.	Max.	Units
Frequency Range		DC		33	GHz
Insertion Loss	DC - 33	_	0.13	_	dB
	DC - 18	_	1.05	1.15	
VSWR	DC - 26.5	_	1.07	1.15	:1
	DC - 33	_	1.08	1.25	

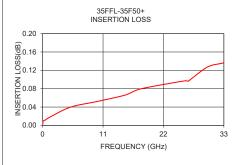
Electrical Specifications at 25°C

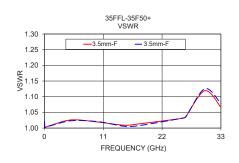
Outline Dimensions (inch mm)

Α	В	С	D	E	F	G	wt
.50	.340	.39	.76	.07	.102	.63	grams
12.7	8.6	9.9	19.3	1.78	2.59	16.0	3.6

Typical Performance Data

Frequency (GHz)	Insertion Loss (dB)		VSWR (:1)		
		3.5mm-F	3.5mm-F		
0.01	0.04	1.00	1.00		
0.10	0.01	1.00	1.00		
0.50	0.01	1.01	1.01		
1.00	0.02	1.01	1.01		
5.00	0.05	1.03	1.03		
10.00	0.06	1.06	1.07		
15.00	0.08	1.04	1.05		
18.00	0.09	1.09	1.09		
26.00	0.11	1.14	1.15		
26.50	0.12	1.16	1.16		
30.00	0.13	1.12	1.13		
33.00	0.14	1.07	1.08		





A. Performance and quality attributes and conditions not expressly stated in this specification document are intended to be excluded and do not form a part of this specification document. B. Electrical specifications and performance data contained in this specification document are based on Mini-Circuit's applicable established test performance criteria and measurement ins C. The parts covered by this specification document are subject to Mini-Circuits standard limited warranty and terms and conditions (collectively "Standard Terms"): Purchasers of this part Ferrormance and updany attributes and contained in this specification document are based on Mini-Circuit's applicable established test performance criteria and measurement instructions. The parts covered by this specification document are subject to Mini-Circuits standard limited warranty and terms and conditions (collectively, "Standard Terms"); Purchasers of this part are entitled to the rights and benefits contained therein. For a full statement of the Standard Terms and the exclusive rights and remedies thereunder, please visit Mini-Circuits' website at www.minicircuits.com/MCLStore/terms.jsp

Mouser Electronics

Authorized Distributor

Click to View Pricing, Inventory, Delivery & Lifecycle Information:

Mini-Circuits: 35FFL-35F50+