Coaxial

Adapter 1.85 mm-F to 2.4 mm-F

185F-24F+

DC to 50 GHz 50Ω

The Big Deal

- Ultra-wideband, DC-50 GHz
- Flat response
- Low insertion loss, 0.22 dB typ.
- Excellent VSWR, 1.08:1 typ.



CASE STYLE: DJ2477-1

Product Overview

Mini-Circuits' 185F-24F+ is a coaxial 1.85 mm-F to 2.4 mm-F adapter supporting a wide range of applications from DC to 50 GHz. This model provides excellent VSWR, low insertion loss, and flat response versus frequency. The 185F-24F+ features passivated stainless steel construction and measures only 1.14" in length.

Key Features

Feature	Advantages			
Wideband, DC to 50 GHz	Wide frequency range provides application flexibility and makes this model ideal for broad-band and multi-band use.			
Excellent VSWR, 1.08:1	Provides good matching for 50Ω systems and minimizes signal reflections across wide frequency range.			
Low insertion loss, 0.22 dB	Provides excellent signal power transmission from input to output.			
Passivated stainless steel construction.	Stands up to wear and tear in demanding environments and provides excellent reliability.			
Very wide operating temperature range, -55 to +100°C	Withstands extreme operating conditions and is suitable for use near high power componentry where heat rise is common.			

A. Performance and quality attributes and conditions not expressly stated in this specification document are intended to be excluded and do not form a part of this specification document.

B. Electrical specifications and performance data contained in this specification document are based on Mini-Circuit's applicable established test performance criteria and measurement instructions.

C. The parts covered by this specification document are subject to Mini-Circuits standard limited warranty and terms and conditions (collectively, "Standard Terms"); Purchasers of this part are entitled to the rights and benefits contained therein. For a full statement of the Standard Terms and the exclusive rights and remedies thereunder, please visit Mini-Circuits' website at www.ninicircuits.com/MCLStore/terms.jsp

Adapter 1.85 mm-F to 2.4 mm-F

185F-24F+

DC to 50 GHz 50Ω

Maximum Ratings

Operating Temperature -55°C to 100°C -55°C to 100°C Storage Temperature

Permanent damage may occur if any of these limits are exceeded.

Features

- flat response
- excellent VSWR, 1.08:1 typ.
- low cost adapters, available from stock
- stainless steel body, passivated

CASE STYLE: DJ2477-1

Connectors Model 185F-24F+ 1.85mm-F to 2.4mm-F

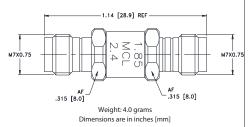
+RoHS Compliant

The +Suffix identifies RoHS Compliance. See our web site for RoHS Compliance methodologies and qualifications

Applications

• interconnection of RF cable and equipment

Outline Dimensions

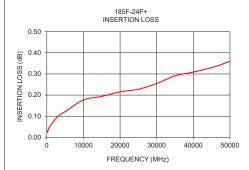


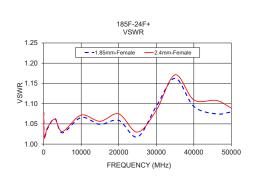
Electrical Specifications at 25°C

Elocation oppositions at 20 G							
Parameter	Condition (GHz)	Min.	Тур.	Max.	Units		
Frequency Range		DC		50	GHz		
	0.01-10		0.09	0.3			
	10-20		0.19	0.4	dB		
Insertion Loss	20-30		0.22	0.4	ub		
	30-40		0.25	0.4			
	40-50		0.29	0.5			
	0.01-10		1.04	1.2			
	10-20		1.04	1.2	:1		
VSWR	20-30		1.08	1.2	:1		
	30-40		1.08	1.25			
	40-50		1.11	1.25			

Typical Performance Data

Frequency (MHz)	Insertion Loss (dB)	VSWR (:1)		
		1.85 mm-F	2.4 mm-l	
10	0.03	1.08	1.08	
100	0.02	1.01	1.01	
500	0.04	1.02	1.02	
1000	0.06	1.04	1.04	
3000	0.10	1.06	1.06	
5000	0.12	1.03	1.03	
10000	0.18	1.07	1.07	
15000	0.19	1.05	1.06	
20000	0.22	1.06	1.07	
25000	0.23	1.02	1.03	
30000	0.25	1.09	1.08	
35000	0.29	1.16	1.17	
40000	0.31	1.09	1.11	
46000	0.33	1.07	1.11	
50000	0.36	1.08	1.09	





A. Performance and quality attributes and conditions not expressly stated in this specification document are intended to be excluded and do not form a part of this specification document.

B. Electrical specifications and performance data contained in this specification document are based on Mini-Circuit's applicable established test performance criteria and measurement instructions.

C. The parts covered by this specification document are subject to Mini-Circuits standard limited warranty and terms and conditions (collectively, "Standard Terms"); Purchasers of this part are entitled to the rights and benefits contained therein. For a full statement of the Standard Terms and the exclusive rights and remedies thereunder, please visit Mini-Circuits' website at www.ninicircuits.com/MCLStore/terms.jsp

Mouser Electronics

Authorized Distributor

Click to View Pricing, Inventory, Delivery & Lifecycle Information:

Mini-Circuits: