

50Ω 6 inch DC to 18 GHz Right Angle SMA-Male

#### THE BIG DEAL

- · Wideband frequency coverage, DC to 18 GHz
- Low Loss, 0.50 dB at 18 GHz
- Excellent Return Loss, 20 dB at 18 GHz
- Hand formable to almost any custom shape without special bending tools
- · 8mm bend radius for tight installations
- Anti-torque nut prevents cable stress during installation
- Insulated outer jacket standard<sup>1</sup>
- · Ideal for interconnect of assembled systems

# **APPLICATIONS**

- Replacement for custom bent 0.141" semi-rigid cables
- Communication Receivers and Transmitters
- Military and Aerospace System
- Environmental and Test Chambers



Generic photo used for illustration purposes only

Model No.	141-6SMR+		
Case Style	KQ1632-6		
Connectors	Right Angle SMA-Male		

# +RoHS Compliant

The +Suffix identifies RoHS Compliance.
See our website for methodologies and qualification

#### **PRODUCT OVERVIEW**

The 141 Series Hand-Flex™ Coaxial Cables are ideal for interconnection of coaxial components or sub-systems. The construction includes a silver-plated copper-clad steel center conductor which maintains the shape after bending. The outer shield is copper braid, tin soaked, which minimizes signal leakage and at the same time flexible for easy bend. Dielectric is low loss PTFE. Connectors have passivated stainless-steel coupling nut over a gold plated connector body and gold plated, brass center conductor.

#### **KEY FEATURES**

Features	Advantages				
Hand-Formable RF Cables	The 141 Series Hand-Flex™ cables are hand formable making them ideal for use integrating coaxial components and sub-assemblies without the need for special cable-bending tools and alleviating the risk of damage during the bending process typical of semi-rigid coaxial cable assemblies.				
Tight Bend Radius	Capable of only 8mm bend radius, the 141 Hand-Flex <sup>™</sup> series is able to make connections in tight spaces making these cables ideal for dense system integration				
Excellent Return loss	Supporting typical return loss of 33 dB to 6 GHz and 21 dB to 18 GHz, the 141 Series Hand-Flex Cables are ideally suited for interconnecting a wide variety of RF components while minimizing VSWR ripple contribution due to mating cables & connectors.				
Good Power Handling Capability: 546W at 0.5 GHz 90W at 18 GHz	Mini-Circuits 141 Series can support medium to high RF power levels enabling these cables to be used in the transmit path. NOTE: power rating is at sea-level altitudes.				
Built in Anti-torque nut	Mini-Circuits' 141 Series Hand-Flex™ cables include an anti-torque feature to support the connector body during installation alleviating risk of stress to the connector/cable interface.				
Jacketed	Standard 141 Series cables include a blue FEP insulator jacket reducing the risk of accidental shorting of DC power lines or active pins during installation and operation.				
Right angle SMA connectors	Avoids multiple right angle bends and improves reliability.				

REV. B ECO-017429 141-6SMR+ RS/CP/AM 230410





 $50\Omega$  6 inch DC to 18 GHz Right Angle SMA-Male

# **ELECTRICAL SPECIFICATIONS AT +25°C**

Parameter	Frequency (GHz)	Min.	Тур.	Max.	Units	
Frequency Range		DC	_	18	GHz	
Length <sup>1</sup>			6			
	DC - 2	_	0.11	0.33	10	
Insertion Loss	2 - 6	_	0.21	0.59		
Insertion Loss	6 - 10	_	0.29	0.78	dB	
	10 - 18	_	0.46	1.10		
	DC - 2	20	30	_		
Detroyal and	2 - 6	20	30	_	40	
Return Loss	6 - 10	16	23	_	dB	
	10 - 18	16	18	_		

Custom sizes available, consult factory.

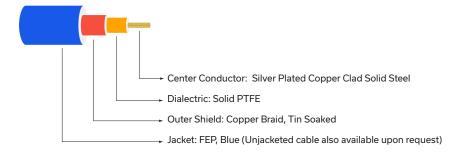
# **ABSOLUTE MAXIMUM RATINGS**

Parameter	Ratings		
Operating Temperature	-55°C to +105°C		
Storage Temperature	-55°C to +105°C		
	546W at 0.5 GHz		
	387W at 1 GHz		
Dower Llandling at 25°C Coal aval	273W at 2 GHz		
Power Handling at 25°C, Sea Level	156W at 6 GHz		
	121W at 10 GHz		
	90W at 18 GHz		

Permanent damage may occur if any of these limits are exceeded.

 $50\Omega$  6 inch DC to 18 GHz Right Angle SMA-Male

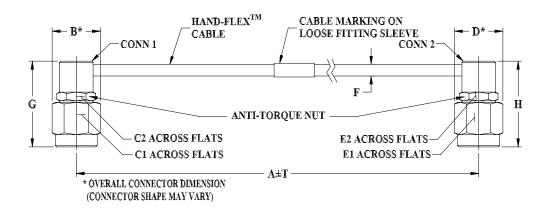
# **CABLE CONSTRUCTION**



Connectors: Coupling Nut: Stainless Steel Passivated Body: Stainless Steel Gold Plated

Center Pin: : Silver Plated Copper Clad Steel

# **OUTLINE DRAWING**



# OUTLINE DIMENSIONS (Inch )

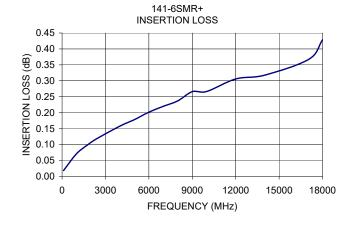
Α	В	C1	C2	D	E1	E2	F	G,H	Т	wt
6.0	.36	.313	.250	.36	.313	.250	.163±.004	.728±.02	.05	grams
152.40	9.14	7.95	6.35	9.14	7.95	6.35	4.14±0.10	18.5±0.5	1.27	12.66

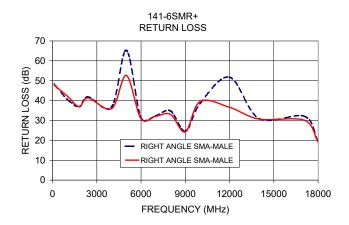


50Ω 6 inch DC to 18 GHz Right Angle SMA-Male

# **TYPICAL PERFORMANCE DATA AND CHARTS**

Frequency (MHz)	Insertion Loss (dB)	Return Loss (dB)			
(1811 12)	(db)	Right Angle SMA-Male	Right Angle SMA-Male		
100	0.02	48.3	47.8		
1000	0.07	40.6	42.2		
1800	0.10	36.9	36.9		
2404	0.12	41.8	41.3		
4001	0.16	36.8	35.9		
5000	0.18	65.3	52.7		
6000	0.20	31.2	30.8		
7001	0.22	32.4	32.1		
8001	0.24	34.8	33.1		
9000	0.27	24.6	24.2		
10000	0.27	38.5	39.6		
12001	0.31	51.8	36.6		
14001	0.32	31.0	30.7		
17069	0.37	32.1	30.1		
18000	0.43	19.4	19.2		





#### NOTES

- A. Performance and quality attributes and conditions not expressly stated in this specification document are intended to be excluded and do not form a part of this specification document.
- B. Electrical specifications and performance data contained in this specification document are based on Mini-Circuit's applicable established test performance criteria and measurement instructions.
- C. The parts covered by this specification document are subject to Mini-Circuits standard limited warranty and terms and conditions (collectively, "Standard Terms"); Purchasers of this part are entitled to the rights and benefits contained therein. For a full statement of the standard terms and the exclusive rights and remedies thereunder, please visit Mini-Circuits' website at www.minicircuits.com/terms/viewterm.html

# **Mouser Electronics**

**Authorized Distributor** 

Click to View Pricing, Inventory, Delivery & Lifecycle Information:

Mini-Circuits: