

Mini-Circuits

6 inch DC to 6 GHz SMA-Female Bulkhead to Right Angle MMCX-Male

THE BIG DEAL

- Wideband frequency coverage, DC to 6 GHz
- Low Loss, 0.37 dB at 6 GHz
- Excellent Return Loss, 18 dB at 6 GHz
- Hand formable to almost any custom shape without special bending tools
- 6mm bend radius for tight installations
- Insulated outer jacket standard¹
- Connector interface, meets MIL-STD-348 ٠
- Ideal for interconnect of assembled systems



Generic photo used for illustration purposes only

Model No.	086-6SBMMCR+		
Case Style	KP2016-6		
Connectors	SMA-Female Bulkhead to Right Angle MMCX-Male		

+RoHS Compliant The +Suffix identifies RoHS Compliance. ur website for methodologies and qualification

APPLICATIONS

- Replacement for custom bent 0.086" semi-rigid cables
- Communication receivers and transmitters
- Military and aerospace system
- Environmental and test chambers

PRODUCT OVERVIEW

The 086 Series Hand-Flex[™] Coaxial Cables are ideal for interconnection of coaxial components or sub-systems in tight spaces. The construction includes a silver-plated copper steel wire center conductor which maintains the shape after bending. The outer shield is copper braid, tin soaked, which minimizes signal leakage and at the same time flexible for easy bend. Dielectric is low loss PTFE. SMA-F connector have passivated stainless steel coupling nut over a gold plated connector body and Beryllium copper over a gold plated center contact. MMCX-M connector has gold plated, brass body and center conductor. The 086 Series hand-Flex cables are available in variety of length to meet your requirements.

KEY FEATURES

Feature	Advantages				
Hand-Formable RF Cables	The 086 Series Hand-Flex [™] cables are hand formable making them ideal for use integrating coaxial com- ponents and sub-assemblies without the need for special cable-bending tools and alleviating the risk of damage during the bending process typical of semi-rigid coaxial cable assemblies.				
Tight Bend Radius	Capable of only 6 mm bend radius, the 086 Hand-Flex™ series is able to make connections in tight spaces making these cables ideal for dense system integration				
SMA-F bulkhead connector at one end	Mounts directly on equipment racks eliminating need for bulkhead adapter, thereby improving reliability				
MMCX-M blind Mate Right angle push-on/snap-on	Quick connect/disconnect snap-on mating reduces installation time				
Excellent Return loss, • 22 dB typ. at 3 GHz • 18 dB typ. at 6 GHz	The 086 Series Hand-Flex Cables are ideally suited for interconnecting a wide variety of RF components while minimizing VSWR ripple contribution due to mating cables & connectors.				

REV. A ECO-017668 086-6SBMMCR+ MCL NY 240315



PAGE 2 OF 4

Mini-Circuits

50Ω

6 inch DC to 6 GHz SMA-Female Bulkhead to Right Angle MMCX-Male

ELECTRICAL SPECIFICATIONS AT +25°C

Parameter	Condition (GHz)	Min.	Тур.	Max.	Units
Frequency Range		DC		6	GHz
Length ¹			6		inches
	DC - 2	_	0.1	0.4	
Insertion Loss	2 - 4	_	0.3	0.7	dB
	4 - 6	_	0.3	0.7	
	DC - 2	17	38	_	
Return Loss	2 - 4	17	25	_	dB
	4 - 6	17	21	_	

1. Custom sizes available, consult factory.

ABSOLUTE MAXIMUM RATINGS

Parameter	Ratings
Operating Temperature	-55°C to +105°C
Storage Temperature	-55°C to +105°C
Power Handling at +25°C, Sea Level	50 W at 2 GHz

Permanent damage may occur if any of these limits are exceeded.



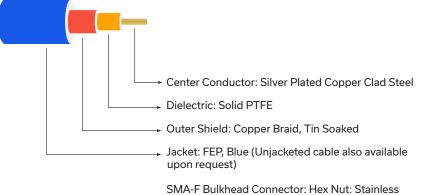
PAGE 3 OF 4

Mini-Circuits

6 inch

DC to 6 GHz SMA-Female Bulkhead to Right Angle MMCX-Male

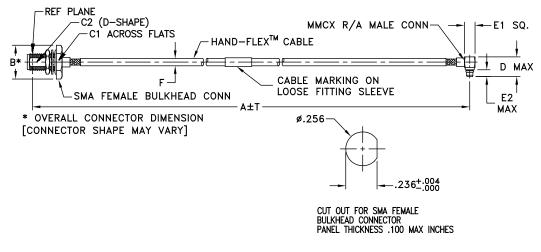
CABLE CONSTRUCTION



Steel Gold Plated Body: Stainless Steel Gold Plated Socket: BeCu, Gold Plated

MMCX-Male Connector: Body: Brass, Gold Plated Center Pin: Brass, Gold Plated

OUTLINE DRAWING



OUTLINE DIMENSIONS (Inch mm)

Α	в	C1	C2	D	E1	E2	F	т	wt
6.0	.51	.433	.232	.30	.158	.138	.108	0.05	grams
152.40	12.95	11.00	5.89	7.62	4.01	3.51	2.75	1.27	6.86





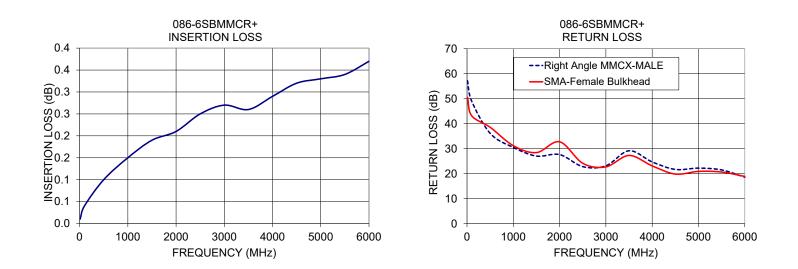
Mini-Circuits

50Ω 6 inch

DC to 6 GHz SMA-Female Bulkhead- Right Angle MMCX-Male

Frequency	Insertion Loss (dB)	Return Loss (dB)			
(MHz)		SMA-Female Bulkhead	Right Angle MMCX-Male		
10	0.01	50.58	57.16		
100	0.04	43.17	49.04		
500	0.1	38.55	36.12		
1000	0.15	31.19	30.5		
1500	0.19	28.43	27.04		
2000	0.21	32.75	27.64		
2500	0.25	24.15	22.82		
3000	0.27	22.72	23.14		
3500	0.26	27.29	29.17		
4000	0.29	23.11	24.69		
4500	0.32	19.84	21.7		
5000	0.33	20.91	22.22		
5500	0.34	20.66	21.51		
6000	0.37	18.89	18.62		

TYPICAL PERFORMANCE DATA AND CHARTS



NOTES

A. Performance and quality attributes and conditions not expressly stated in this specification document are intended to be excluded and do not form a part of this specification document

B. Electrical specifications and performance data contained in this specification document are based on Mini-Circuit's applicable established test performance criteria and measurement instructions.

The parts covered by this specification document are subject to Mini-Circuits standard limited warranty and terms and conditions (collectively, "Standard Terms"); Purchasers of this part are entitled to the rights and benefits contained therein. For a full statement of the standard terms and the exclusive rights and remedies thereunder, please visit Mini-Circuits' website at www.minicircuits.com/terms/viewterm.html C.

Mini-Circuits

Mouser Electronics

Authorized Distributor

Click to View Pricing, Inventory, Delivery & Lifecycle Information:

Mini-Circuits:

086-6SBMMCR+