

50Ω 12 inch DC to 18 GHz Right Angle SMA-Male

#### THE BIG DEAL

- Wideband frequency coverage, DC to 18 GHz
- · Low Loss, 1.3 dB at 18 GHz
- Excellent Return Loss, 18 dB at 18 GHz
- Hand formable to almost any custom shape without special bending tools
- · 6 mm bend radius for tight installations
- Anti-torque nut prevents cable stress during installation
- Insulated outer jacket standard¹
- Connector interface, meets MIL-STD-348
- · Ideal for interconnect of assembled systems

#### **APPLICATIONS**

- Replacement for custom bent 0.086" semi-rigid cables
- Communication receivers and transmitters
- Military and aerospace system
- · Environmental and test chambers



Generic photo used for illustration purposes only

Model No.	086-12SMR+		
Case Style	KP1679-12		
Connectors	Right Angle SMA-Male		

#### +RoHS Compliant

The +Suffix identifies RoHS Compliance. See our website for methodologies and qualification

#### **PRODUCT OVERVIEW**

The 086 Series Hand-Flex™ Coaxial Cables are ideal for interconnection of coaxial components or sub-systems. The construction includes a silver-plated copper-clad steel center conductor which maintains the shape after bending. The outer shield is copper braid, tin soaked, which minimizes signal leakage and at the same time flexible for easy bend. Dielectric is low loss PTFE. Connectors have passivated stainless-steel coupling nut over a gold plated connector body and gold plated, brass center conductor.

#### **KEY FEATURES**

Feature	Advantages					
Hand-Formable RF Cables	The 086 Series Hand-Flex™ cables are hand formable making them ideal for use integrating coaxial components and sub-assemblies without the need for special cable-bending tools and alleviating the risk of damage during the bending process typical of semi-rigid coaxial cable assemblies.					
Tight Bend Radius	Capable of only 6 mm bend radius, the 086 Hand-Flex™ series is able to make connections in tight spaces making these cables ideal for dense system integration					
Excellent Return loss	Supporting typical return loss of 33 dB to 6 GHz and 21 dB to 18 GHz, the 086 Series Hand-Flex™ Cables are ideally suited for interconnecting a wide variety of RF components while minimizing VSWR ripple contribution due to mating cables & connectors.					
Good Power Handling Capability: • 211W at 0.5 GHz • 35W at 18 GHz	Mini-Circuits 086 Cable series can support medium to high RF power levels enabling these cables to be used in the transmit path. NOTE: power rating is at sea-level altitudes.					
Built-in Anti-torque nut	Mini-Circuits 086 Series Hand-Flex™ cables include an anti-torque feature to support the connector body during installation alleviating risk of stress to the connector/cable interface.					
Jacketed and Unjacketed options	Standard 086 Series cables include a blue FEP insulator jacket reducing the risk of accidental shorting of DC power lines or active pins during installation and operation. Un-jacketed versions are available upon request.					
Right angle SMA connectors	Avoids multiple right angle bends and improves reliability.					

REV. C ECO-017476 086-12SMR+ MCL NY 231215





50Ω 12 inch DC to 18 GHz Right Angle SMA-Male

### **ELECTRICAL SPECIFICATIONS AT +25°C**

Parameter	Frequency (GHz)	Min.	Тур.	Max.	Units	
Frequency Range		DC		18	GHz	
Length <sup>2</sup>			inches			
	DC - 2	_	0.35	0.56		
Insertion Loss	2 - 6	_	0.65	0.99	10	
Insertion Loss	6 - 10	_	0.87	1.33	dB	
	10 - 18	_	1.30	1.83		
	DC - 2	23	32	_		
Butanalana	2 - 6	23	23	_	dB	
Return Loss	6 - 10	17	23	_		
	10 - 18	16	18	_		

<sup>1.</sup> Unjacketed cable also available upon request.

## **ABSOLUTE MAXIMUM RATINGS**

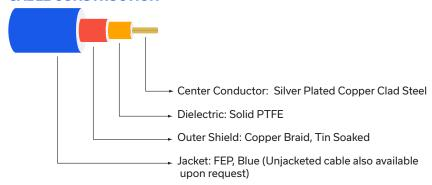
Parameter	Ratings		
Operating Temperature	-55°C to +105°C		
Storage Temperature	-55°C to +105°C		
	211W at 0.5 GHz		
	150W at 1 GHz		
Power Handling at +25°C, Sea Level	104W at 2 GHz		
Power natiditing at +25 C, Sea Level	59W at 6 GHz		
	45W at 10 GHz		
	35W at 18 GHz		

Permanent damage may occur if any of these limits are exceeded.

<sup>2.</sup> Custom sizes available, consult factory.

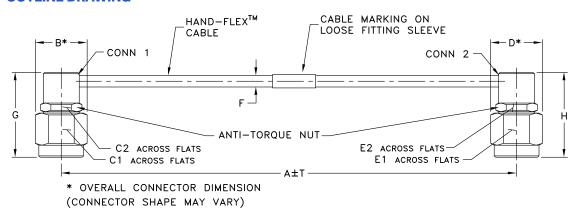
50Ω 12 inch DC to 18 GHz Right Angle SMA-Male

#### **CABLE CONSTRUCTION**



Connectors: Coupling Nut: Stainless Steel Passivated Body: Stainless Steel Gold Plated Center Pin: Brass, Gold Plated

#### **OUTLINE DRAWING**



# OUTLINE DIMENSIONS (Inch )

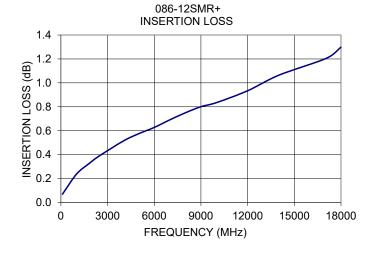
wt	T	Н	G	F	E2	E1	D	C2	C1	В	Α
grams	0.1	0.634	0.634	.108	.250	.313	.36	.250	.313	.36	12.0
12.28	2.54	16.10	16.10	2.75	6.35	7.95	9.14	6.35	7.95	9.14	304.80

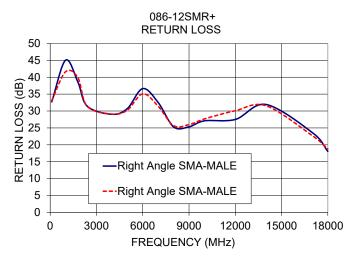


 $50\Omega$  12 inch DC to 18 GHz Right Angle SMA-Male

#### TYPICAL PERFORMANCE DATA AND CHARTS

Frequency (MHz)	Insertion Loss	Return Loss (dB)		
	(dB)	Right Angle SMA-Male	Right Angle SMA-Male	
100	0.07	32.7	33.1	
1000	0.24	45.0	41.6	
1800	0.32	38.5	39.8	
2404	0.38	31.4	31.4	
4001	0.51	29.0	29.1	
5000	0.58	30.7	30.2	
6000	0.63	36.6	35.1	
7001	0.69	32.5	31.4	
8001	0.75	25.3	25.7	
9000	0.80	25.3	26.0	
10000	0.84	27.1	27.7	
12001	0.93	27.5	30.1	
14001	1.06	31.9	31.5	
17069	1.21	23.4	22.5	
18000	1.30	18.1	18.8	





#### NOTES

- A. Performance and quality attributes and conditions not expressly stated in this specification document are intended to be excluded and do not form a part of this specification document.
- B. Electrical specifications and performance data contained in this specification document are based on Mini-Circuit's applicable established test performance criteria and measurement instructions.
- C. The parts covered by this specification document are subject to Mini-Circuits standard limited warranty and terms and conditions (collectively, "Standard Terms"); Purchasers of this part are entitled to the rights and benefits contained therein. For a full statement of the standard terms and the exclusive rights and remedies thereunder, please visit Mini-Circuits' website at www.minicircuits.com/terms/viewterm.html

# **Mouser Electronics**

**Authorized Distributor** 

Click to View Pricing, Inventory, Delivery & Lifecycle Information:

Mini-Circuits:

086-12SMR+