

 50Ω 12 inch DC to 18 GHz Right Angle SMP-Female

THE BIG DEAL

- Wideband frequency coverage, DC to 18 GHz
- Low Loss, 1.73 dB at 18 GHz
- Excellent Return Loss, 24 dB at 18 GHz
- Hand formable to almost any custom shape without special bending tools
- · 3.2mm bend radius for tight installations
- Connector interface, meets MIL-STD-348
- · Ideal for interconnect of assembled systems



Generic photo used for illustration purposes only

Model No.	047-12SMPR+
Case Style	BZ2421H12
Connectors	Right Angle SMP-Female

+RoHS Compliant The +Suffix identifies RoHS Compliance. See our website for methodologies and qualifications

APPLICATIONS

- Replacement for custom bent 0.047" semi-rigid cables
- Communication receivers and transmitters
- Military and aerospace system
- Environmental and test chambers

PRODUCT OVERVIEW

The 047 Series Hand-Flex™ Coaxial Cables are ideal for interconnection of coaxial components or sub-systems in tight spaces. The outer shield is tin plated copper braid and tin soaked, which minimizes signal leakage and at the same time flexible for easy bend. Right-angle SMP-F blind mate push-on / snap-on connectors make these cables ideal for connections between adjacent modules in crowded system layouts. The 047 Series Hand-Flex™ Cables features gold plated beryllium copper construction. The 047 Series Cables are available in variety of length to meet your requirements.

KEY FEATURES

Feature	Advantages		
Hand-Formable RF Cables	The 047 Series Hand-Flex™ cables are hand formable making them ideal for use integrating coaxial components and sub-assemblies without the need for special cable-bending tools and alleviating the risk of damage during the bending process typical of semi-rigid coaxial cable assemblies.		
Tight Bend Radius, 3.2mm	Capable of only 3.2mm bend radius, the 047 Hand-Flex™ series is able to make connections in tight spaces making these cables ideal for dense system integration.		
Right-angle SMP-F blind mate push-on / snap-on connectors	Ideal for interconnect of adjacent modules with tight space constraints without sacrificing high- frequency per- formance due to severe bend near the connector interface.		
Excellent Return loss, 30 dB at 6 GHz 24 dB at 18 GHz	The 047 Series Hand-Flex™ Cables are ideally suited for interconnecting a wide variety of RF components while minimizing VSWR ripple contribution due to mating cables & connectors.		
Good Power Handling Capability: • 22.5 W at 0.5 GHz • 4.5 W at 18 GHz	Mini-Circuits' 047 Cable series can support medium to high RF power levels enabling these cables to be used in the transmit path.		



 50Ω 12 inch DC to 18 GHz Right Angle SMP-Female

ELECTRICAL SPECIFICATIONS AT +25°C

Parameter	Frequency (GHz)	Min.	Тур.	Max.	Units
Frequency Range		DC		18	GHz
Length ¹		12			inches
Insertion Loss	DC - 2	_	0.41	0.80	
	2 - 6	_	0.73	1.53	dB
	6 - 10	_	1.14	1.91	
	10 - 18	_	1.53	2.62	
Return Loss	DC - 2	20	31	_	
	2 - 6	20	31	_	dB
	6 - 10	17	32	_	
	10 - 18	17	28	_	

^{1.} Custom sizes available, consult factory.

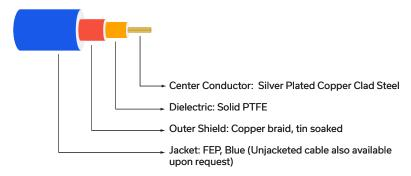
ABSOLUTE MAXIMUM RATINGS

Parameter	Ratings		
Operating Temperature	-45°C to 85°C		
Storage Temperature	-45°C to 85°C		
	22.5 W at 0.5 GHz		
	15.5W at 1 GHz		
Dower Handling at 125°C Cool aval	11W at 2 GHz		
Power Handling at +25°C, Sea Level	5.5W at 6 GHz		
	4.6W at 10 GHz		
	4.5 W at 18 GHz		

Permanent damage may occur if any of these limits are exceeded.

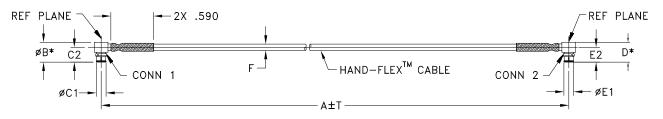
 50Ω 12 inch DC to 18 GHz Right Angle SMP-Female

CABLE CONSTRUCTION



Connectors: Coupling Nut: Stainless Steel Passivated Body: Stainless Steel Gold Plated Center Pin: Brass Gold Plated

OUTLINE DRAWING



* OVERALL CONNECTOR DIMENSION [CONNECTOR SHAPE MAY VARY]

OUTLINE DIMENSIONS (Inch)

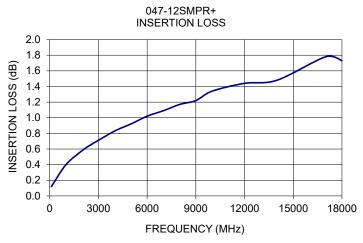
E1	D	C2	C1	В	Α
.135	.14	.287	.135	.14	12.0
3.43	3.56	7.29	3.43	3.56	304.80
wt		Т		F	E2
grams		0.1		.069	.289
4.00		2.54		1.75	7.34

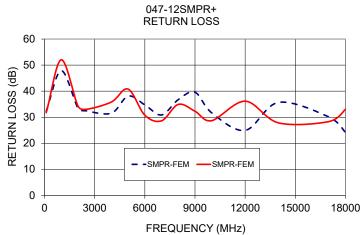


50Ω 12 inch DC to 18 GHz Right Angle SMP-Female

TYPICAL PERFORMANCE DATA AND CHARTS

Frequency (MHz)	Insertion Loss	Return Loss (dB)		
	(dB)	Right Angle SMP-Female	Right Angle SMP-Female	
100	0.12	32.3	31.7	
1000	0.40	47.9	52.0	
2000	0.58	33.5	34.3	
2500	0.65	32.5	33.0	
4000	0.83	31.5	35.8	
5000	0.92	38.1	40.8	
6000	1.02	34.7	30.8	
7000	1.09	30.9	28.6	
8000	1.17	36.8	34.9	
9000	1.22	39.6	32.3	
10000	1.34	31.7	28.7	
12000	1.44	25.0	36.2	
14000	1.48	35.7	27.8	
17000	1.78	30.1	28.3	





NOTES

- A. Performance and quality attributes and conditions not expressly stated in this specification document are intended to be excluded and do not form a part of this specification document.
- B. Electrical specifications and performance data contained in this specification document are based on Mini-Circuit's applicable established test performance criteria and measurement instructions.
- C. The parts covered by this specification document are subject to Mini-Circuits standard limited warranty and terms and conditions (collectively, "Standard Terms"); Purchasers of this part are entitled to the rights and benefits contained therein. For a full statement of the standard terms and the exclusive rights and remedies thereunder, please visit Mini-Circuits' website at www.minicircuits.com/terms/viewterm.html

Mouser Electronics

Authorized Distributor

Click to View Pricing, Inventory, Delivery & Lifecycle Information:

Mini-Circuits:

047-12SMPR+