## 3M<sup>™</sup> Mini-Clamp Socket

2 mm Boardmount, Straight Solder Tails



Compact design saves board space

- · Compact design saves board space
- High number of mating cycles
- Mating latch features provide a reliable interconnection in demanding applications
- Enables easy and simple interconnecting of sensors or other devices
- Dust cap accessory available for use in harsh environments
- RoHS Compliant. See the Regulatory Information Appendix (RIA) in the "RoHS Compliance" section of www.3Mconnector.com for compliance

Date Modified: September 3, 2010

TS-2093-E Sheet 1 of 5

372 Series

### **Physical**

**Insulation:** 

Material: Nylon Flammability: UL 94V-0 Color: Black

**Contact:** 

Material: Copper Alloy

**Plating:** 

Underplating: 2.54 μm [100 μ"] minimum Nickel

Wiping Area: 0.2 μm [8 μ"] minimum Gold with Lubricant

Soldertails: Gold Flash

Marking: 3M Logo, Position Indicator, Insulator Material

Mating Compatability: 37103, 37104, 37106, 37108 Series. Must have same number of pins per row.

#### **Electrical**

**Current Rating:** 3.0 Amps **Voltage Rating:** 32 Volts

**Insulation Resistance:** >1 x  $10^6$  ~ at  $600 \, V_{DC}$ **Withstanding Voltage:**  $1,000 \, V_{RMS}$  at sea level

## **Environmental**

**Temperature Rating:** -20°C to +85°C ambient (1.0 A max.)

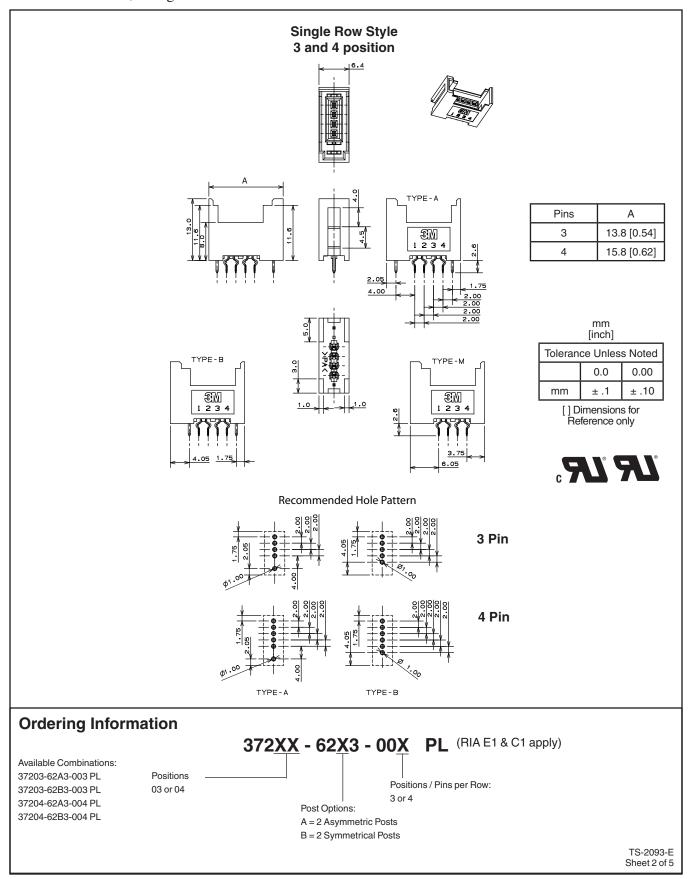
-20°C to +75°C ambient (2.0 A max.) -20°C to +60°C ambient (3.0 A max.) (Note: UL rating is 65°C at 3.0A, 32V)

**Process Rating:** 260°C max. for wave solder reflow

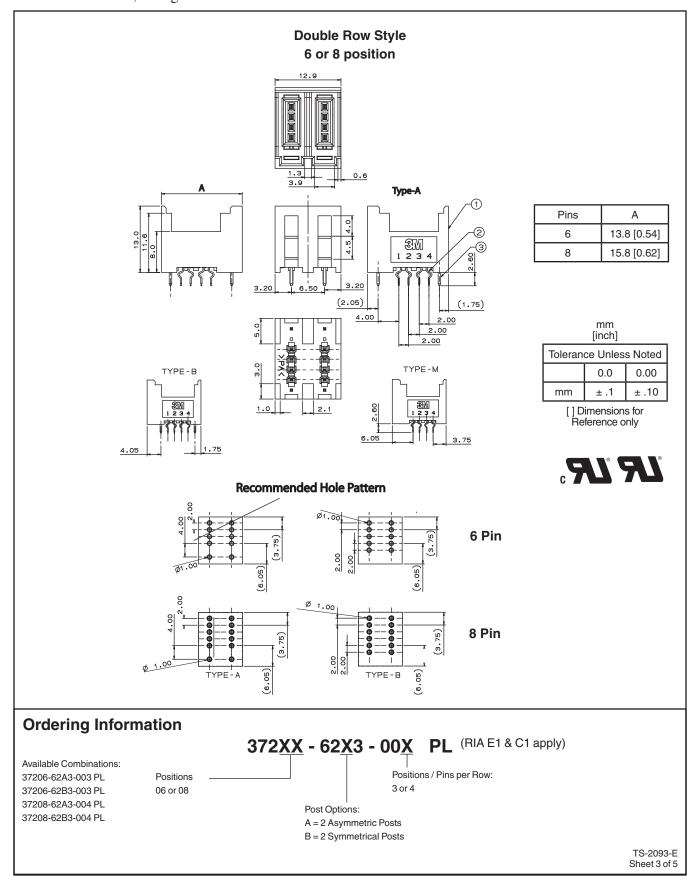
390°C max. for soldering iron

UL File No.: E68080

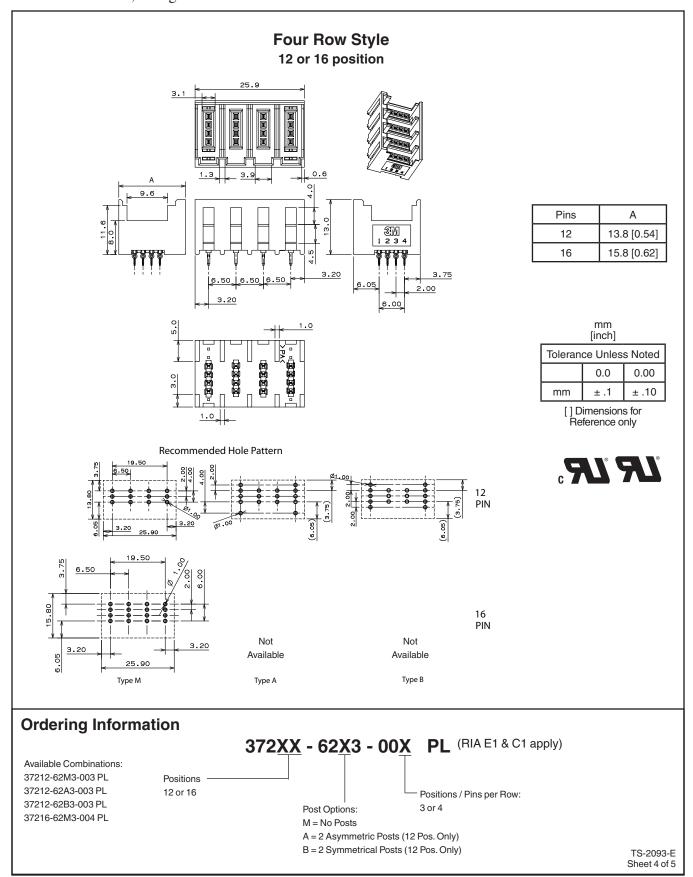
2 mm Boardmount, Straight Solder Tails



2 mm Boardmount, Straight Solder Tails

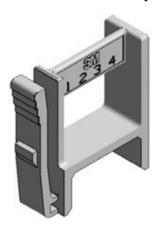


2 mm Boardmount, Straight Solder Tails



#### **Accessories**

#### **Dust Cover Accessory**



Ordering Information: 3 pos - 37803-1000-00 4 pos - 37804-1000-00

TS-2093-E Sheet 5 of 5

# **Important Notice** All statements, technical information, and recommendations related to 3M's products are based on information believed to be reliable, but the accuracy or completeness is not guaranteed. Before using this product, you must evaluate it and determine if it is suitable for your intended application. You assume all risks and liability associated with such use. Any statements related to the product which are not contained in 3M's current publications, or any contrary statements contained on your purchase order shall have no force or effect unless expressly agreed upon, in writing, by an authorized officer of 3M. Warranty; Limited Remedy; Limited Liability. This product will be free from defects in material and manufacture for a period of one (1) year from the time of purchase. 3M MAKES NO OTHER WARRANTIES

INCLUDING, BUT NOT LIMITED TO, ANY IMPLIED WARRANTY OF MERCHANTABILITY OR FITNESS FOR A PARTICULAR PURPOSE. If this product is defective within the warranty period stated above, your exclusive remedy shall be, at 3M's option, to replace or repair the 3M product or refund the purchase price of the 3M product. Except where prohibited by law, 3M will not be liable for any indirect, special, incidental or consequential loss or damage arising from this 3M product, regardless of

3M is a trademark of 3M Company.

the legal theory asserted.

6801 River Place Blvd. Austin, TX 78726-9000

www.3Mconnector.com

U.S.A. 1-800-225-5373

**3M Electronics Solutions Division** 

## **Mouser Electronics**

**Authorized Distributor** 

Click to View Pricing, Inventory, Delivery & Lifecycle Information:

#### 3M:

37212-62M3-003 SC 100 37203-62B3-003PL 37204-62A3-004PL 37204-62B3-004PL 37212-62M3-003PL 37216-62M3-004PL 37206-62A3-003PL 37203-62A3-003PL 37203-62B3-003 SC 100 37204-62B3-004 SC 100 37203-62A3-003 SC 100 37216-62M3-004SC 37204-62A3-004 SC 100 37804-1000-00 37803-1000-00 37208-62A3-004PL 37212-62A3-003PL 37212-62B3-003PL