
3M[™] MetPak[™] HM Header

2 mm Type D, 176 Signal Contacts, 8 Rows, Straight

HM Series



- Modular/scalable format IEC 61076-4-101
- Press-fit or solder tail versions
- 101 mated lines per linear inch
- Multi-purpose center (MPC) keying and guidance
- End-to-end stackable with 8 row 3M[™] MetPak[™] HM and HSHM products
- Ships with protective cap, which also serves as an insertion tool
- See the Regulatory Information Appendix (RIA) in the "RoHS compliance" section of www.3mconnector.com for compliance information

Date Modified: November 16, 2010

TS-2011-B Sheet 1 of 3

Physical

Insulation:

Material: High Temperature Thermoplastic (LCP)

Flammability: UL 94V-0

Color:

Material: Copper Alloy

Plating: See Ordering information

Marking: 3M Logo, Part Number, Revision, Date Code

Performance

Mechanical:

Normal Force (Nominal): 0.57 N [58 g] Signal
Engagement Force (Nominal): 0.32 N [33 g] Signal
Separation Force (Nominal): 0.20 N [20 g] Signal
Wipe (Nominal, Shortest Contact): 2.67 mm [0.105 in] Signal

Mate/Unmate Cycles: 250

Application: This module is suitable for stand-alone use.

Electrical:

Current Rating (Fully Loaded): $1 \text{ A} @ 70^{\circ} \text{ C}$ Signal Insulation Resistance: $1 \times 10^{4} \text{ M}\Omega @ 100 \text{ V}_{DC}$

Withstanding Voltage: 750 V_{rms}

Environmental

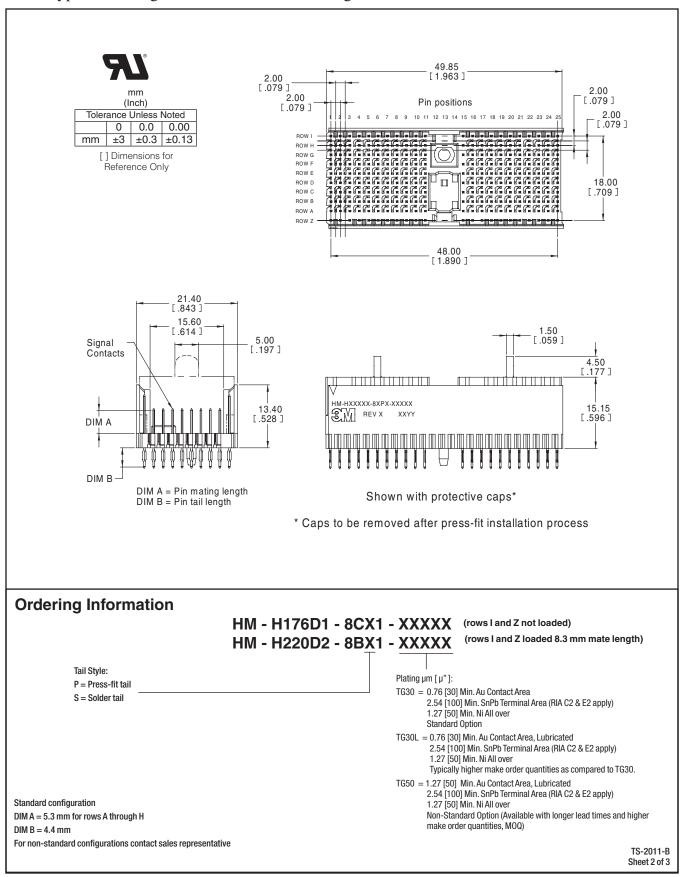
Temperature Rating: -55° C to 125° C

Process Rating: Maximum 260°C (per J-STD-020C)

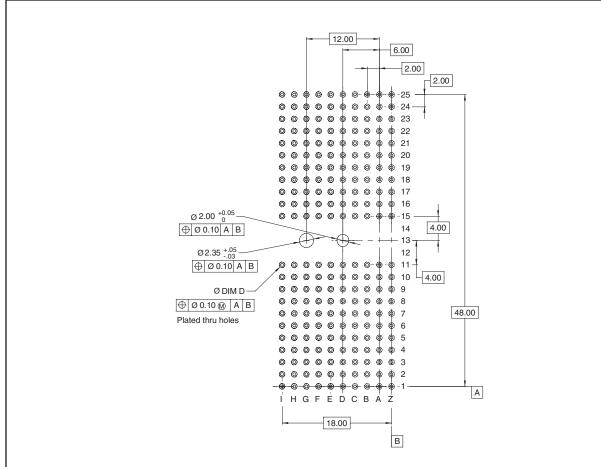
Withstanding Voltage: 1 (per J-STD-020C)

UL File No.: E68080 MetPak is a trademark of 3M Company.

2 mm Type D, 176 Signal Contacts, 8 Rows, Straight



2 mm Type D, 176 Signal Contacts, 8 Rows, Straight



Recommended PCB hole mounting pattern

	Hole Plating Table			
F	inished Hole Dia. "D"	Cu. Thickness	SnPb Thickness	Drilled Hole Dia.
0.9	550 - 0.650 [.02170256]	0.025 - 0.045 [.00100018]	0.008 - 0.018 [.00030007]	0.686 - 0.727 [.02700286]

TS-2011-B Sheet 3 of 3

Important Notice All statements, technical information, and recommendations related to 3M's products are based on information believed to be reliable, but the accuracy or completeness is not guaranteed. Before using this product, you must evaluate it and determine if it is suitable for your intended application. You assume all risks and liability associated with such use. Any statements related to the product which are not contained in 3M's current publications, or any contrary statements contained on your purchase order shall have no force or effect unless expressly agreed upon, in writing, by an authorized officer of 3M. Warranty; Limited Remedy; Limited Liability. This product will be free from defects in material and manufacture for a period of one (1) year from the time of purchase. 3M MAKES NO OTHER WARRANTIES

INCLUDING, BUT NOT LIMITED TO, ANY IMPLIED WARRANTY OF MERCHANTABILITY OR FITNESS FOR A PARTICULAR PURPOSE. If this product is defective within the warranty period stated above, your exclusive remedy shall be, at 3M's option, to replace or repair the 3M product or refund the purchase price of the 3M product. Except where prohibited by law, 3M will not be liable for any indirect, special, incidental or consequential loss or damage arising from this 3M product, regardless of

3M is a trademark of 3M Company.

the legal theory asserted.

6801 River Place Blvd. Austin, TX 78726-9000

www.3Mconnector.com

U.S.A. 1-800-225-5373

3M Electronics Solutions Division

Mouser Electronics

Authorized Distributor

Click to View Pricing, Inventory, Delivery & Lifecycle Information:

3M:

HM-H220D2-8BS1-TG30 HM-H176D1-8CP1-TG30 HM-H220D2-8BP1-TG30L HM-H176D1-8CP1-TG30L