3M[™] D Ribbon Wiremount Socket

Molded Shell 3000 Series



- Accepts 26-28 AWG wire
- Accepts .050 inch round, flat or jacketed cable
- Low profile
- Flexible design offers various mounting applications
- Contact design efficiency enables multiple insertion/withdrawals
- Optional bail mount kit available
- RoHS* compliant

Date Modified: January 9, 2007

TS-0820-10 Sheet 1 of 3

Physical

Insulation

Material: Glass Filled Polyester (PBT)

Flammability: UL 94V-0

Color: Gray

Contact

Material: Copper Alloy

Plating:

Underplating: $100 \mu'' [2.54 \mu m]$ Nickel Wiping Area: $30 \mu'' [0.76 \mu m]$ Gold

Strain Relief

Material: Stainless Steel - 0.012 [0.30] Thick Wire Accommodation: 26 and 28 AWG Solid or Stranded

Marking: 3M Logo, Part Number Identification, Position 1

Electrical

Current Rating: 1 A

Insulation Resistance: $> 1 \times 10^9 \Omega$ at 500 V_{DC} Withstanding Voltage: 1000 Vrms at Sea Level

Environmental

Temperature Rating: -55° C to $+105^{\circ}$ C

"RoHS compliant" means that the product or part does not contain any of the following substances in excess of the following maximum concentration values in any homogeneous material, unless the substance is in an application that is exempt under RoHS: (a) 0.1% (by weight) for lead, mercury, hexavalent chromium, polybrominated biphenyls or polybrominated diphenyl ethers; or (b) 0.01% (by weight) for cadmium. Unless otherwise stated by 3M in writing, this information represents 3M's knowledge and belief based upon information provided by third party suppliers to 3M.

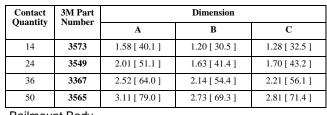
UL File No.: E68080

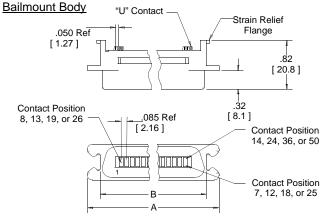
3M[™] D Ribbon Wiremount Socket

Molded Shell 3000 Series

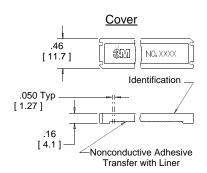
.60

[15.2]

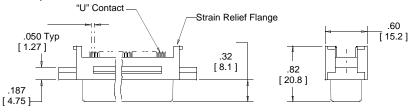


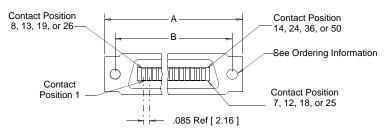


| Contact Quantity | 3M Part Number | Dimension | | |
|---------------------|-------------------|---------------|---------------|---------------|
| Qualitity | | A | В | С |
| 14 | 3573 | 1.75 [44.5] | 1.42 [36.0] | 1.28 [32.5] |
| 24 | 3549 | 2.17 [55.1] | 1.84 [46.8] | 1.70 [43.2] |
| 36 | 3367 | 2.68 [68.1] | 2.35 [59.7] | 2.21 [56.1] |
| 50 | 3565 | 3.27 [83.1] | 2.95 [74.8] | 2.81 [71.4] |



Standard Body





| [m m] | | | | | | |
|-------------------------------------|------------------------|------|-------|--|--|--|
| Tolera | Tolerance Unless Noted | | | | | |
| | .0 | .00 | .000 | | | |
| inch | ±.1 | ±.01 | ±.005 | | | |
| [] Dimensions for Reference Only | | | | | | |

Inch

Ordering Information

Connector XXXX-100X

0 = .158 [4.01] Dia Hole 1 = with Bailmount See Table 2 = #4-40 UNC Insert

3448-XX 60 = 14 Position

Strain Relief

(Order Separately)

61 = 24 Position 62 = 36 Position 63 = 50 Position

TS-0820-10 Sheet 2 of 3

For recommended 3M™ Mating Connectors refer to TS-2203.

Series

Assembly tools: 3M™ Press, 3640 (or equivalent); 3M™ Locator Plate, 3443-58; 3M™ Platen, 3442-9

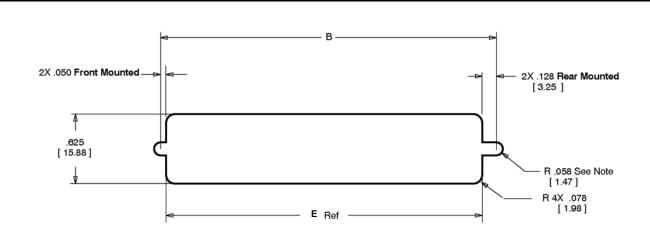
Optional 3475-X

Bail Mount Kit

(Order Separately)

See TS-0142

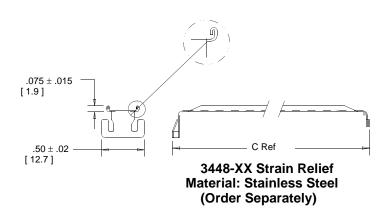
Molded Shell 3000 Series



Notes:

For rear mounting of connector with IEEE-488 Type 3M Jack Socket 3341-3, use .098" [2.49 mm] R.

| Contact Quantity | 3M Part Number | Mounting Method | Dimension E |
|---------------------|-------------------|--------------------|-----------------|
| 14 | 3573 | Front | 1.315 [33.41] |
| 24 | 3549 | Front | 1.740 [44.20] |
| 36 | 3367 | Front | 2.250 [57.15] |
| 50 | 3565 | Front | 2.845 [72.26] |
| 14 | 3573 | Rear | 1.160 [29.46] |
| 24 | 3549 | Rear | 1.585 [40.26] |
| 36 | 3367 | Rear | 2.095 [53.21] |
| 50 | 3565 | Rear | 2.690 [68.33] |



TS-0820-10 Sheet 3 of 3

Important Notice

All statements, technical information, and recommendations related to 3M's products are based on information believed to be reliable, but the accuracy or completeness is not guaranteed. Before using this product, you must evaluate it and determine if it is suitable for your intended application. You assume all risks and liability associated with such use. Any statements related to the product which are not contained in 3M's current publications, or any contrary statements contained on your purchase order shall have no force or effect unless expressly agreed upon, in writing, by an authorized officer of 3M.



3M Electronics

6801 River Place Blvd. Austin, TX 78726-9000 800/225-5373 www.3M.com/electronics

Warranty; Limited Remedy; Limited Liability.

This product will be free from defects in material and manufacture for a period of one (1) year from the time of purchase. 3M MAKES NO OTHER WARRANTIES INCLUDING, BUT NOT LIMITED TO, ANY IMPLIED WARRANTY OF MERCHANTABILITY OR FITNESS FOR A PARTICULAR PURPOSE. If this product is defective within the warranty period stated above, your exclusive remedy shall be, at 3M's option, to replace or repair the 3M product or refund the purchase price of the 3M product. Except where prohibited by law, 3M will not be liable for any indirect, special, incidental or consequential loss or damage arising from this 3M product, regardless of the legal theory asserted.



Minimum 10% Post-Consumer Fiber Printed in USA.

© 3M 2007

Mouser Electronics

Authorized Distributor

Click to View Pricing, Inventory, Delivery & Lifecycle Information:

3M:

3448-61 3448-62 3448-63