
## 3M<sup>™</sup> Wiremount Socket

.100" × .100" Two Row for .100" Pitch Notched Flat Cable or Discrete Wire CHG Series CHG Series



- Two row, side-to-side stackable
- Mates to 3M two row pin strip headers
- 14 standard sizes, 6-72 positions
- Twin slot IDC provides four points of contact
- Exclusive L/H 4-wipe contact
- 3435-0 keying plug is optional order separately
- See the Regulatory Information Appendix (RIA) in the "RoHS compliance" section of www.3Mconnector.com for compliance information (RIA E1 and C1 Apply)

Date Modified: January 26, 2011

TS-0191-B Sheet 1 of 2

### **Physical**

**Insulation:** 

Material: Glass Filled Polyester (PBT)

Flammability: UL 94V-0 Color: Gray

**Contact:** 

Material: Copper Alloy

**Plating:** Option P

First Wipe Area: 30 µ" [0.76 µm] Gold - MIL-G-45204, Type II, Grade C

Second Wipe Area, Underplating and U-Slot

 $100\,\mu^{\text{\tiny H}}$  [  $2.54\,\mu\text{m}$  ] Nickel - QQ-N-290, Class 2

Wire Accommodation: See Ordering Information for Options

Marking: 3M Logo and Orientation Triangle

#### **Electrical**

<b>Current Rating:</b>	1 Line	4 Adjacent Lines	All Lines
22 AWG	4.5	3.0	1.5
24 AWG	3.75	2.5	1.25
26 AWG	3.5	2.0	1.0
28 AWG	3.5	2.0	1.0

Rating Conditions: EIA-364-070 Method 2, 30°C maximum temperature rise, 20% derated. Reference appropriate 3M Product Specification for detailed current

derating curves.

**Insulation Resistance:**  $> 1 \times 10^9 \Omega$  at  $500 V_{DC}$ **Withstanding Voltage:**  $500 V_{RMS}$  at Sea Level

#### **Environmental**

**Temperature Rating:** -55°C to +105°C

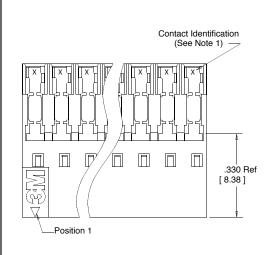
\*RoHS = Directive 2002/95/EC,

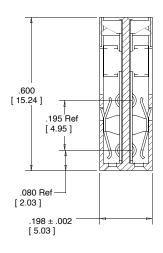
Restriction of the Use of Certain Hazardous Substances in Electrical and Electronic Equipment

UL File No.: E68080

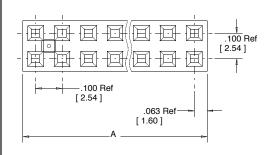
.100" × .100" Two Row for .100" Pitch Notched Flat Cable or Discrete Wire CHG Series

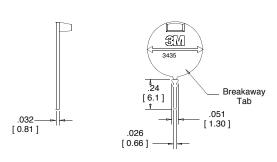
**CHG Series** 





Contact Quantity	Dimension A ± .006 [ ± 0.15 ]	
06	0.325 [ 8.26 ]	
08	0.425 [ 10.80 ]	
10	0.525 [ 13.34 ]	
14	0.725 [ 18.42 ]	
16	0.825 [ 20.96 ]	
20	1.025 [ 26.04 ]	
26	1.325 [ 33.66 ]	
30	1.525 [ 38.74 ]	
34	1.725 [ 43.82 ]	
40	2.025 [ 51.44 ]	
46	2.325 [ 5906 ]	
50	2.525 [ 64.14 ]	
60	3.025 [ 76.84 ]	
72	3.625 [ 92.08 ]	





#### 3435-0 Keying Plug (Optional)

#### Notes

- 1. Contact Wire size Identification:
- "6" 26 and 28 AWG
- "2" 22 and 24 AWG
- 2. Insulation O.D. = .054 [ 1.37 ] Max
- Recommended to be mated to a .100" x .100" Pin Strip Header with either a .235" [5.97] or a .318" [8.08] mating pin length: 929 Series, 2400 Series and 2300 Series.
- 4. Other sizes, polarizations and plating options are available as a special order. Higher minimum quantities and lead times will apply.

#### Inch [mm]

Tolerance Unless Noted					
	.0	.00	.000		
Inch	±.1	±.01	±.005		

[] Dimensions for Reference Only



# CHG-20XX-001010-KXX Contact Quantity (See Table 1) Wire Size Options: C= 26 and 28 AWG Solid and Stranded E= 22 AWG Stranded and 24 AWG Solid or Stranded Pating Options: P = Wipe Area: Gold \*Contact is plated initially with 100 µ" [2.54 µm] Nickel

Application Tools: For discrete wire: 3586-12 Pistol Grip and 3624-41 Assembly. For notched flat cable: 3335 Press (or equivalent), 3739-CHGA Locator Plate.

TS-0191-B Sheet 2 of 2

# **Important Notice** All statements, technical information, and recommendations related to 3M's products are based on information believed to be reliable, but the accuracy or completeness is not guaranteed. Before using this product, you must evaluate it and determine if it is suitable for your intended application. You assume all risks and liability associated with such use. Any statements related to the product which are not contained in 3M's current publications, or any contrary statements contained on your purchase order shall have no force or effect unless expressly agreed upon, in writing, by an authorized officer of 3M. Warranty; Limited Remedy; Limited Liability. This product will be free from defects in material and manufacture for a period of one (1) year from the time of purchase. 3M MAKES NO OTHER WARRANTIES

INCLUDING, BUT NOT LIMITED TO, ANY IMPLIED WARRANTY OF MERCHANTABILITY OR FITNESS FOR A PARTICULAR PURPOSE. If this product is defective within the warranty period stated above, your exclusive remedy shall be, at 3M's option, to replace or repair the 3M product or refund the purchase price of the 3M product. Except where prohibited by law, 3M will not be liable for any indirect, special, incidental or consequential loss or damage arising from this 3M product, regardless of

3M is a trademark of 3M Company.

the legal theory asserted.

6801 River Place Blvd. Austin, TX 78726-9000

www.3Mconnector.com

U.S.A. 1-800-225-5373

**3M Electronics Solutions Division** 

# **Mouser Electronics**

**Authorized Distributor** 

Click to View Pricing, Inventory, Delivery & Lifecycle Information:

3M:

CHG-2072-001010-KCP