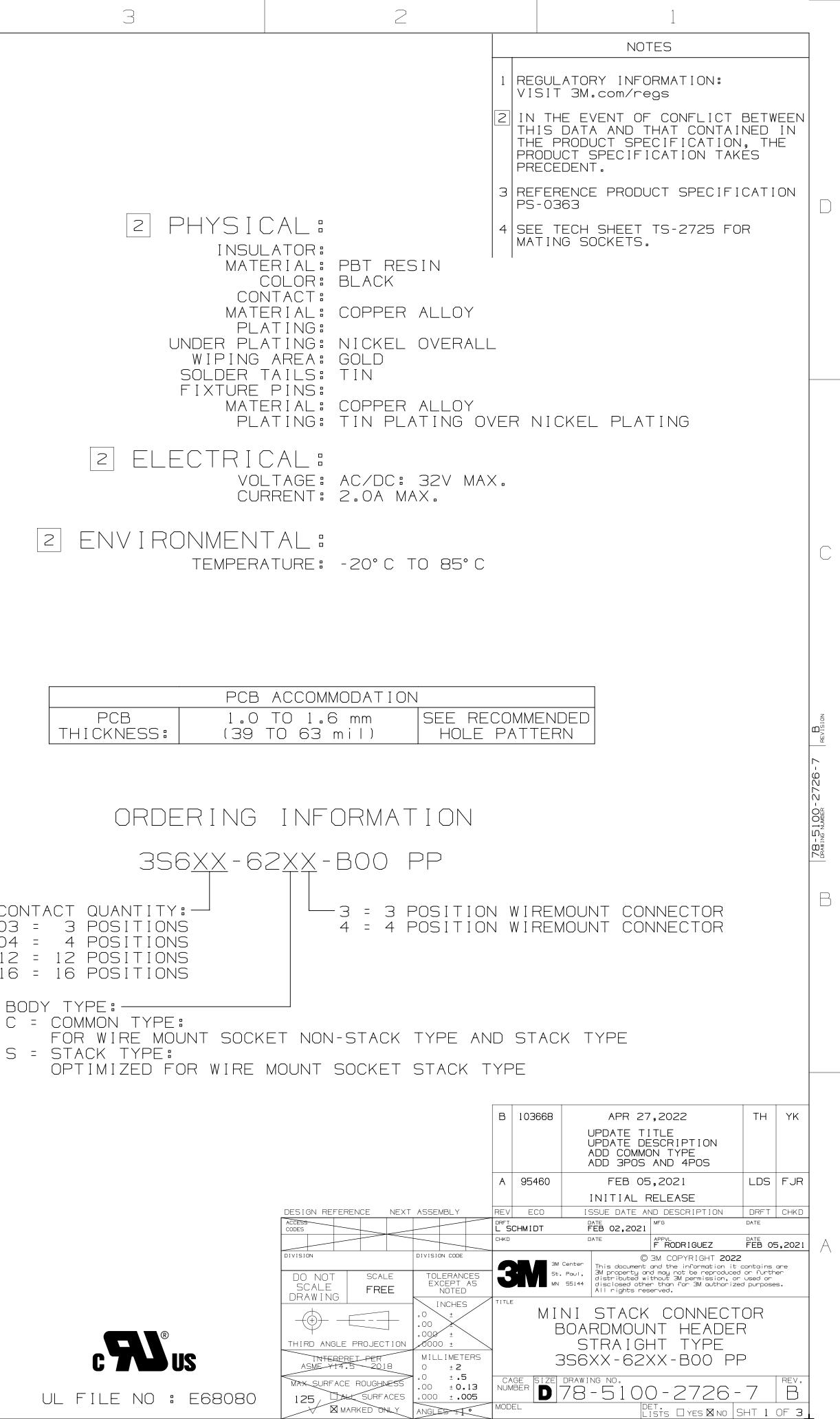


6



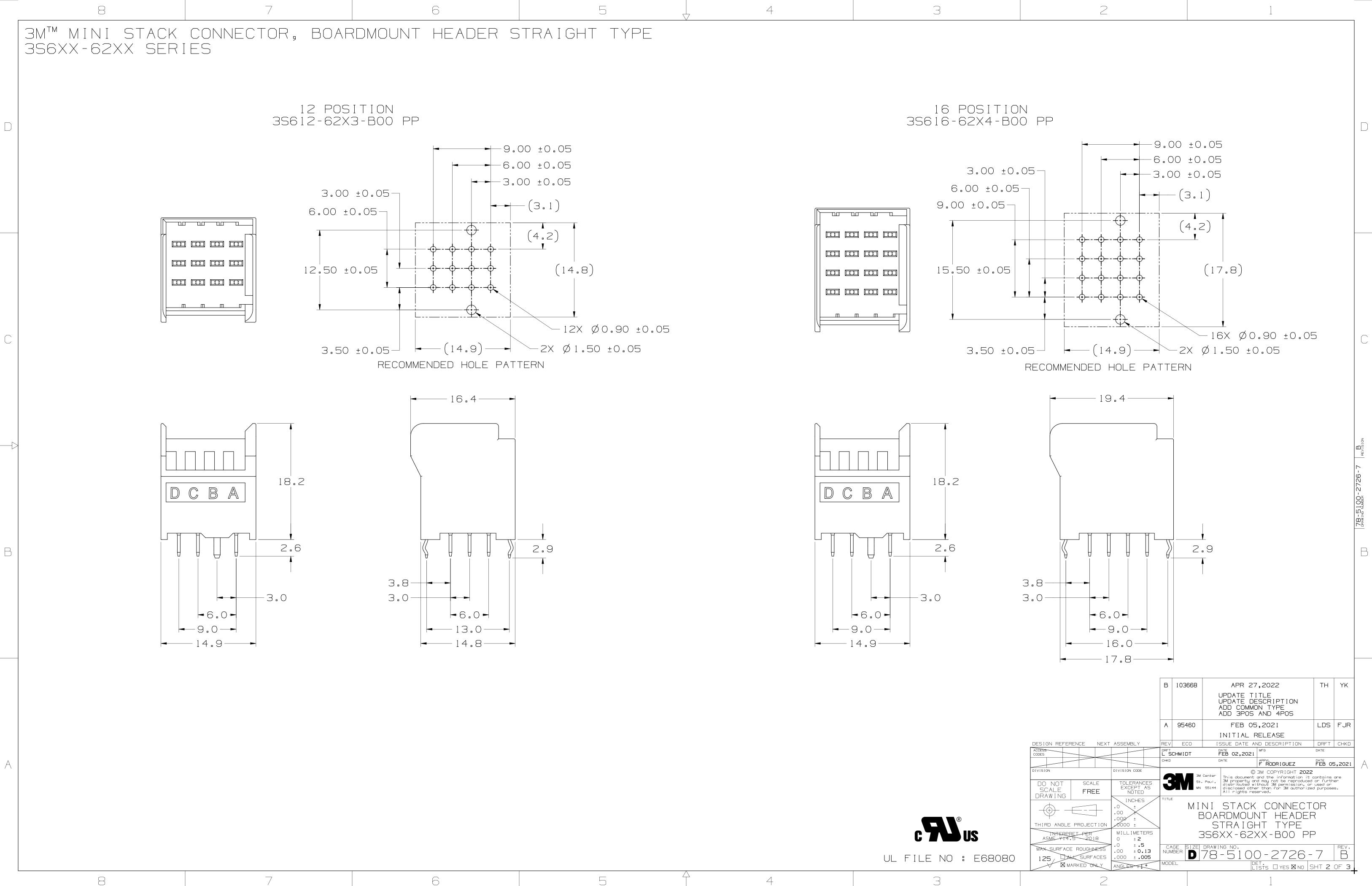
	PCI
PCB Thickness:	1.(

# 03 = 3 POSITIONS 04 = 4 POSITIONS 12 = 12 POSITIONS 16 = 16 POSITIONS

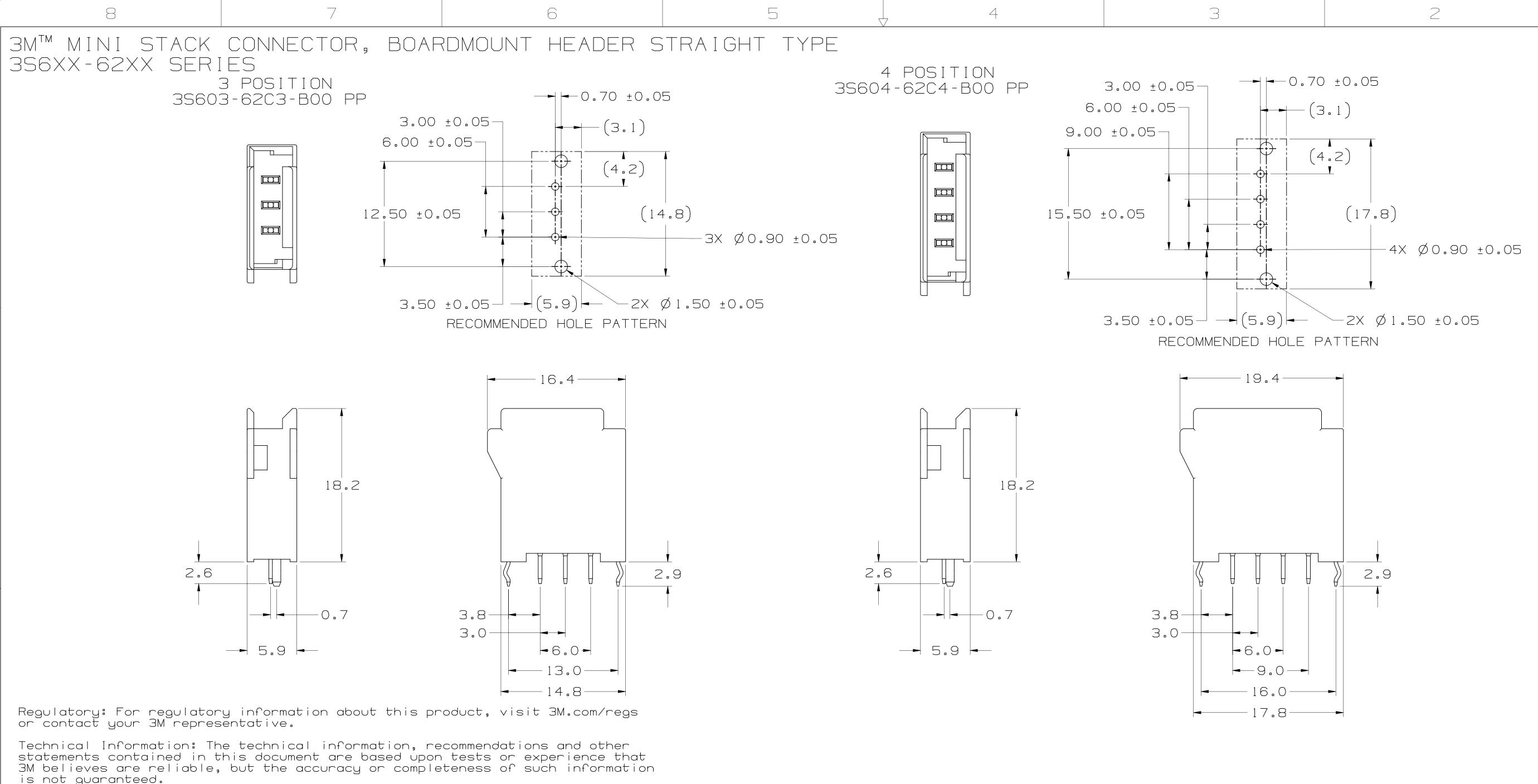
C = COMMON TYPE: S = STACK TYPE:



5







5

Product Use: Many factors beyond 3M's control and uniquely within user's control can affect the use and performance of a 3M product in a particular application. Given the variety of factors that can affect the use and performance of a 3M product, user is solely responsible for evaluating the 3M product and determining whether it is fit for a particular purpose and suitable for user's method of application.

Warranty, Limited Remedy, and Disclaimer: Unless an additional warranty is specifically stated on the applicable 3M product packaging or product literature, 3M warrants that each 3M product meets the applicable 3M product specification at the time 3M ships the product. 3M MAKES NO OTHER WARRANTIES OR CONDITIONS, EXPRESS OR IMPLIED, INCLUDING, BUT NOT LIMITED TO, ANY IMPLIED WARRANTY OR CONDITION OF MERCHÁNTABILITY ÓR FITNESS FOR A PARTICULAR PURPOSE OR ANY IMPLIED WARRANTY OR CONDITION ARISING OUT OF A COURSE OF DEALING, CUSTOM OR USAGE OR TRADE. If the 3M product does not conform to this warranty, then the sole and exclusive remedy is, at 3M's option, replacement of the 3M product or refund of the purchase price.

Limitation of Liability: Except where prohibited by law, 3M will not be liable for any loss or damage arising from the 3M product, whether direct, indirect, special, incidental or consequential, regardless of the legal theory asserted, including warranty, contract, negligence or strict liability.

3M Company Electronics Materials Solutions Division 13011 McCallen Pass, Bldg. C Austin, TX 78753-5380 1-800-225-5373 www.3M.com/interconnect

8

 $\square$ 

 $\square$ 

В

6



UL FILE NO : E68080

З

2	1	

В

тн | үк B 103668 APR 27,2022 UPDATE TITLE UPDATE DESCRIPTION ADD COMMON TYPE ADD 3POS AND 4POS FEB 05,2021 A 95460 LDS FJR INITIAL RELEASE ISSUE DATE AND DESCRIPTION DRFT CHKD DESIGN REFERENCE NEXT ASSEMBLY REV ECO FEB 02,2021 DATE SCHMIDT DATE FRODRIGUEZ IVISION CODE IVISION © 3M COPYRIGHT **2022** This document and the information it contains are 3M property and may not be reproduced or further distributed without 3M permission, or used or disclosed other than for 3M authorized purposes. All rights reserved. **3**M Center TOLERAN EXCEPT NOTED DO NOT Scale SCALE 55144 FREE DRAWING INCHES MINI STACK CONNECTOR BOARDMOUNT HEADER STRAIGHT TYPE THIRD ANGLE PROJECTION 0000 + MILLIMETERS INTERPRET PER ASME Y14.5 2018 3S6XX-62XX-B00 PP 0 ± 2 0 ± .5 IZE DRAWING NO MAX SURFACE ROUGHNESS .00 ±0.13 NUMBER B **D**78-5100-2726-7 125 SURFACES 000 ±.005 MARKED ONLY ANGLES 1. MODEL IDET. LISTS □ YES ⊠ NO SHT <u>3</u> OF <u>3</u>

# **Mouser Electronics**

Authorized Distributor

Click to View Pricing, Inventory, Delivery & Lifecycle Information:

<u>3M:</u> <u>3S616-62S4-B00 PP</u>