3M[™] Pak 10 Socket

1 mm Straight and Right Angle, Surface Mount



- 1 mm pitch connector system
- · Stacked, Horizontal or Vertical Mating
- Low profile 5 mm mated height
- Surface mount retention clips reduce stress on surface mount leads
- Keyed design helps prevent mating misalignment
- Hard Tray and Vacuum pickup for automated assembly placement
- RoHS Compliant. See the Regulatory Information
- Appendix (RIA) in the "RoHS Compliance" section of www.3Mconnector.com for compliance information (RIA E1 and C1 apply)

Date Modified: December 11, 2017

TS-1077-F Sheet 1 of 4

Physical

Insulation:

Material: Glass Filled LCP Flammability: UL 94V-0 Color: White Materials: Contact: Copper Alloy Retention Clips: Copper Alloy **Contact Plating:** Underplating: 120 µ" [3.0 µm] Nickel Wiping Area: 2μ " [0.05 µm] min. Gold Solder Tails: Gold Flash **Retention Clip Plating:** Gold Flash over 120 µ" [3.0 µm] Nickel Marking: Orientation Triangle

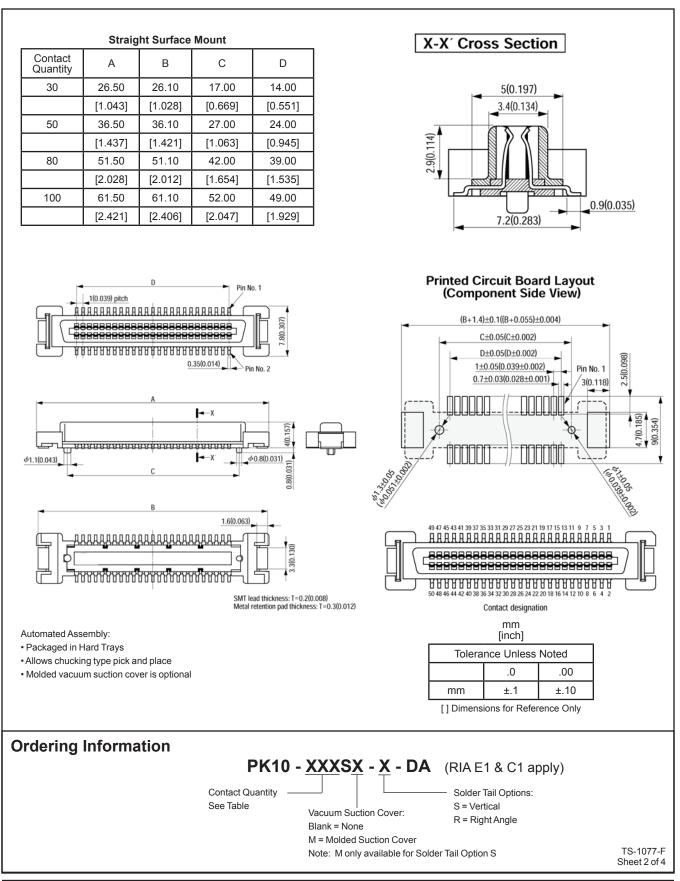
Electrical

Current Rating: 0.5 A **Contact Resistance:** $50 \text{ m}\Omega \text{ max}$ **Insulation Resistance:** $1 \times 10^3 M\Omega$ min at 500 V_{DC} Dielectric withstanding Voltage: 315 V_{AC} for 1 minute

Environmental

Temperature Rating: -55°C to +85°C Process Rating: 260°C per J-STD-020C

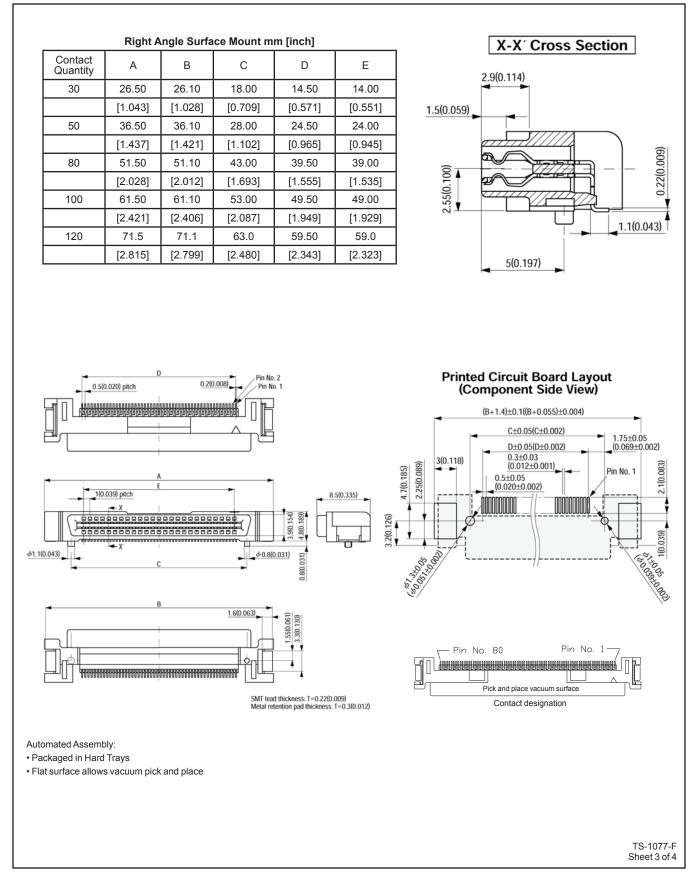
3M



3M

Electronics Materials Solutions Division Interconnect Solutions http://www.3Mconnector.com

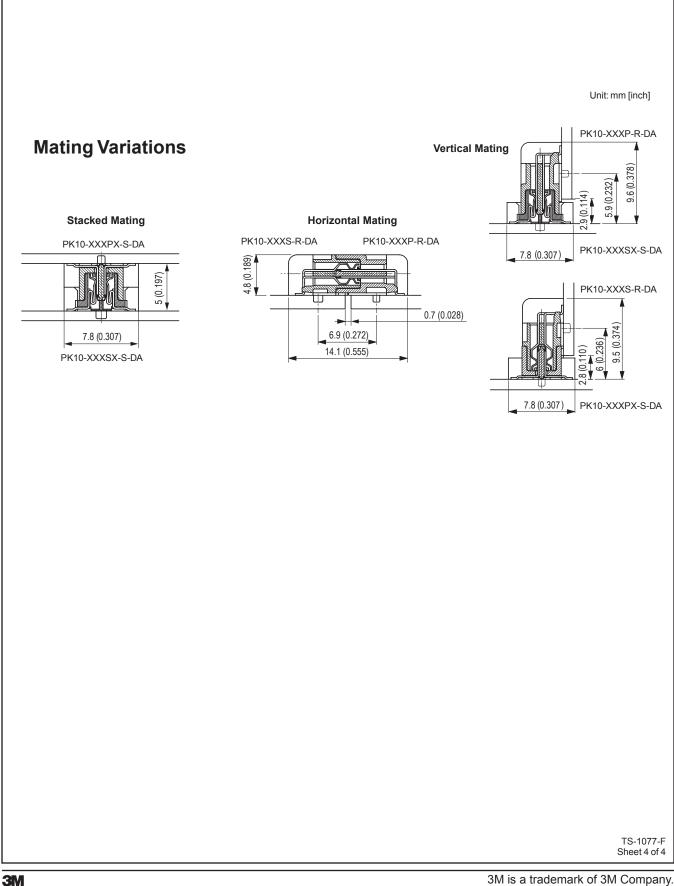
3M is a trademark of 3M Company. For technical, sales or ordering information call 800-225-5373



ЗМ

Electronics Materials Solutions Division Interconnect Solutions http://www.3Mconnector.com

3MTM Pak 10 Socket 1 mm Straight and Right Angle, Surface Mount



Regulatory: For regulatory information about this product, contact your 3M representative.

Technical Information: The technical information, recommendations and other statements contained in this document are based upon tests or experience that 3M believes are reliable, but the accuracy or completeness of such information is not guaranteed.

Product Use: Many factors beyond 3M's control and uniquely within user's control can affect the use and performance of a 3M product in a particular application. Given the variety of factors that can affect the use and performance of a 3M product, user is solely responsible for evaluating the 3M product and determining whether it is fit for a particular purpose and suitable for user's method of application.

Warranty, Limited Remedy, and Disclaimer: Unless an additional warranty is specifically stated on the applicable 3M product packaging or product literature, 3M warrants that each 3M product meets the applicable 3M product specification at the time 3M ships the product. 3M MAKES NO OTHER WARRANTIES OR CONDITIONS, EXPRESS OR IMPLIED, INCLUDING, BUT NOT LIMITED TO, ANY IMPLIED WARRANTY OR CONDITION OF MERCHANTABILITY OR FITNESS FOR A PARTICULAR PURPOSE OR ANY IMPLIED WARRANTY OR CONDITION ARISING OUT OF A COURSE OF DEALING, CUSTOM OR USAGE OR TRADE. If the 3M product does not conform to this warranty, then the sole and exclusive remedy is, at 3M's option, replacement of the 3M product or refund of the purchase price.

Limitation of Liability: Except where prohibited by law, 3M will not be liable for any loss or damage arising from the 3M product, whether direct, indirect, special, incidental or consequential, regardless of the legal theory asserted, including warranty, contract, negligence or strict liability.



3M Electronics Materials Solutions Division 6801 River Place Blvd. Austin, TX 78726-9000 U.S.A. 1-800-225-5373 www.3Mconnectors.com

3M is a trademark of 3M Company. Please recycle. Printed in USA. © 3M 2017. All rights reserved. RIA-2217B-E

Mouser Electronics

Authorized Distributor

Click to View Pricing, Inventory, Delivery & Lifecycle Information:

3M:

PK10-100SM-S-DA PK10-050SM-S-DA PK10-030SM-S-DA PK10-080SM-S-DA PK10-120S-R-DA