## 



## 35W CONVECTION COOLED

The LCS series of regulated output convection cooled AC-DC power supplies are designed to provide a cost effective solution for industrial electronics and technology applications. Features include output voltage adjustment, a power 'ON' LED, low stand-by power consumption, output short circuit protection, over current and over voltage protection. Applications include auxiliary power sources, security installations, lighting control, smart home or office control systems, ticketing and vending applications.

#### **Features**

- 35W convection cooled
- ITE & industrial approvals
- Integrated connector cover
- Class B conducted & radiated emissions
- Input voltage range 85-264VAC
- 300VAC withstand voltage for 5s
- Output voltages from 5V to 24VDC
- Efficiency to 88%
- Short circuit, overvoltage & overload protection
- Overvoltage category III
- Conformal coating option
- -30°C to +70°C operating temperature
- 3 year warranty

### **Models & Ratings**

Model Number(3)	Output Voltage		Output Current	Ripple & Noise	Efficiency <sup>(2)</sup>	Maximum	Power
Model Number	Nominal	Adjustment Range <sup>(4)</sup>	Output Current	pk to pk <sup>(1)</sup>	Linciency	Capacitive Load	Power
LCS35US05	5.0V	4.5 - 5.5V	7.0A	80mV	82%	8000µF	35W
LCS35US12	12.0V	10.2 - 13.8V	3.0A	120mV	86%	1500μF	36W
LCS35US15	15.0V	13.5 - 18.0V	2.4A	120mV	88%	1000μF	36W
LCS35US24	24.0V	21.6 - 28.8V	1.5A	180mV	88%	750µF	36W

#### Notes:

- $1.\ Ripple\ \&\ noise\ measured\ with\ 20MHz\ bandwidth\ and\ 47\mu F\ electrolytic\ capacitor\ in\ parallel\ with\ 0.1\mu F\ ceramic\ capacitor.$
- $2.\, \hbox{Typical efficiencies measured at 230VAC full load}.$
- $3. \, Add \, suffix \, \hbox{-E to model number to specify conformal coating option, MOQ applies, please contact sales.}$
- 4. Output power rating must not be exceeded.

#### AC-DC POWER SUPPLIES



#### **Applications**





Industrial Electronics

Technology

#### **Dimensions**

3.89" x 3.23" x 1.18" (99.0 x 82.0 x 30.0 mm)

# 

### Input

Characteristic	Minimum	Typical	Maximum	Units	Notes & Conditions
	85	115/230	264	VAC	Derate output power linearly from 100% at 100VAC to 80% at 85VAC
Input Voltage - Operating	120		370	VDC	Alternative input. Not to be used in addition to AC input. DC input not included in safety approvals, external DC rated fuse required. Derate output power linearly from 100% at 140VDC to 80% at 120VDC
Input Frequency	47	50/60	63	Hz	
Surge Withstand	300VAC for r	300VAC for maximum 5s			
Innut Cument Full Load		0.8		Α	115VAC
Input Current - Full Load		0.6		А	230VAC
No Load Input Power			0.3	W	
l		30		^	115VAC cold start at 25°C ambient
Inrush Current		50		А	230VAC cold start at 25°C ambient
Earth Leakage Current			0.75	mA 230VAC/50Hz (Typ)	
Input Protection	T2A / 250VA	T2A / 250VAC Internal fuse fitted in line			

### Output

Characteristic	Minimum	Typical	Maximum	Units	Notes & Conditions		
Output Voltage	5		24	VDC	See Mode	& Ratings table	
Initial Oak Assument		±2		0/	Full In a d	LCS35US05	
Initial Set Accuracy		±1		%	Full load	LCS35US12, LC	S35US15, LCS35US24
Voltage Adjustment			±10	%			
Minimum Load	0			Α	No minimum load required		
Start Up Delay			300	ms	115/230VAC full load		
Hold Up Time		8			115VAC		
noid up Time		30		ms	230VAC		
Drift			±0.03	%	After 20 m	utes warm up, 23	30VAC, 0°C to 50°C
Line Regulation			±0.5	%	100-264VA	, full load	
			±1	%	0-100%	.CS35US05	
Load Regulation			±0.5		load	LCS35US12, LC	S35US15, LCS35US24
Transient Response			10	%	Recovery within 1% in less than 3ms for a 50-75% and 75-50% lostep		
		80		mV pk-pk	LCS35US0		
		120			LCS35US1	20MHz bandwidth and 47μF electrolytic capacito parallel with 0.1μF ceramic capacitor	
Ripple & Noise		120			LCS35US1		
		180			LCS35US2		
Over/Undershoot			10	%	Full load		
			6.3		LCS35US0		
			16.2		LCS35US1		
Overvoltage Protection			21.75	VDC	LCS35US1	Auto recove	ery
			33.6		LCS35US2		
Overvoltage Category	Category III,	designed to m	eet EN61558				
Overload Protection	110		200	%	Nominal or	Nominal output current, auto recovery	
Temperature Coefficient		±0.03	5	%/°C			
Short Circuit Protection			5	S	Trip and restart, auto recovery		V

# **─ LCS35 Series**

#### General

Characteristic	Minimum	Typical	Maximum	Units	Notes & Conditions
Efficiency		86		%	230VAC Full load (see Models & Ratings table)
Isolation: Input to Output	4000			VAC	
Input to Ground	2000			VAC	Class I construction
Output to Ground	1250			VAC	
Switching Frequency		65		kHz	
Power Density			2.36	W/in³	
Mean Time Between Failure	300			khrs	MIL-HDBK-217F, Notice 2 +25°C GB
Weight		0.396 (180)		lb(g)	
Case Material	Aluminium chassis with vented galvanized steel cover				
Conformal Coating Option	Acrylic resin, UL94V-0 rated, certified (UL No. E351072), minimum 30µm coating thickness. Add suffix -E to p				m coating thickness. Add suffix -E to part number

### Environmental

Characteristic	Minimum	Typical	Maximum	Units	Notes & Conditions
Operating Temperature	-30		+70	°C	See derating curve
Storage Temperature	-40		+85	°C	
Cooling	Natural convection				
Humidity	5		90	%RH	Non-condensing
Operating Altitude			5000	m	
Shock and Vibration	Tested according to EN60068-2-27, 10 - 500Hz, 5g (1H) for each X, Y and Z plane				d Z plane

### EMC: Emissions

Phenomenon	Standard	Test Level	Notes & Conditions
Conducted	EN55032	Class B	
Radiated	EN55032	Class B	
Harmonic Current	EN61000-3-2	Class A	

### **EMC: Immunity**

Phenomenon	Standard	Test Level	Criteria	Notes & Conditions
ESD Immunity	EN61000-4-2	3	Α	Contact ±6kV / Air ±8kV
Radiated Immunity	EN61000-4-3	3	А	10V/m
EFT	EN61000-4-4	3	А	±2kV
Surge	EN61000-4-5	Installation class 4	А	Line to line ±2kV, line to ground ±4kV
Conducted	EN61000-4-6	3	А	10Vrms
Dips	EN61000-4-11	Dip. 100% (0VAC), 10ms Dip. 100% (0VAC), 20ms Dip. 60% (88VAC), 200ms Dip. 30% (154VAC), 500ms Dip. 20% (176VAC), 5000ms	А	
Interrupt		Int. 100% (0VAC), 5000ms	В	

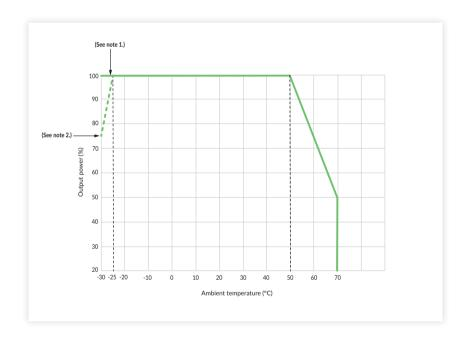


### **Safety Approvals**

Safety Agency	Standard	Notes & Conditions
UL	UL62368-1	Information Technology
TUV	EN62368-1	Information Technology
CE	LVD	

### **Application Notes**

#### **Temperature Derating**

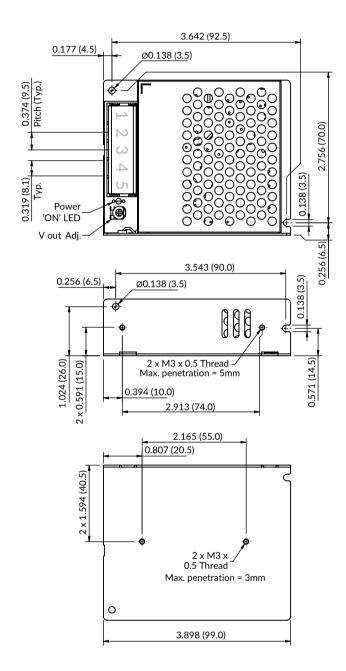


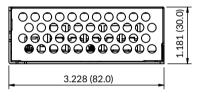
#### Notes:

- 1. With 230VAC or 140VDC input no derating below -25°C
- 2. With input at 100VAC or 120VDC derate output power to 75%

# 

#### **Mechanical Details**





Pin-Out			
Pin	Function		
1	AC(L)		
2	AC(N)		
3			
4	-Vo		
5 +Vo			

Connector torque: M3.5, 0.8Nm

#### Notes:

- 1. All dimensions are in inches (mm).
- 2. Tightening torque: M3, 0.4Nm fixings
- 3. General tolerances: ±0.039 (±1.00)
- 4. Chassis must be connected to protective earth.