
#### **Product Brief**

# **GOLDELOX**

**Embedded Graphics Processor** 





#### MESSAGE FROM THE CEO

To our valued customers,

Thank you for your interest in 4D Systems and the products we have to offer.

We are constantly looking for ways to improve our customer experience and it is hoped that a Product Brief such as this, can instil confidence in choosing 4D Systems as your supplier of superior embedded electronic products.

We invite you to showcase our latest release and thank you again for your continued support.

Atilla Aknar Founder & CEO

# **Table of Contents**


1. Overview	4
2. Pin Description	5
3. Display Interface	6
4. GOLDELOX Features	7
5. Getting Started	8
6. Development Environment	9
7. 4DGL Language	10
8. Display Modules	11
9. Mechanical Dimensions	12

#### 1. Overview

The **GOLDELOX** is a custom embedded graphics controller designed to interface with many popular OLED and LCD display panels. Powerful graphics, text, image, animation and countless more features are built right inside the chip. It offers a simple plug-n-play interface to many 8bit 80-Series colour LCD and OLED displays.

The internal architecture of the **GOLDELOX** is constructed of high level functional blocks that are controlled and supervised by EVE (Extensible Virtual Engine).

The combined blocks of EVE, the built-in graphics and system functions and the low level drivers make up and define the personality of the GOLDELOX Processor (analogy to that of a soft silicon). This is referred to as the Personality-module-micro-Code or PmmC (Firmware in general) for short.




### 2. Pin Description

The **GOLDELOX** chip provides 8bit data lines D0-D7, with RES, CS, RS and RD/WR signals to interact with the Display.

The GOLDELOX Processor offers modest but comprehensive I/O features and can interface to SPI and serial devices etc. IO1 and IO2 are multi purpose GPIO pins which can interface with analogue, digital, buttons, joystick and Dallas 1-wire devices.


Provision is also made for creating complex sound effects for audible user feedback with an extended RTTTL tone generator.



## 3. Display Interface

The GOLDELOX chip is designed to work with minimal design effort and all of the data and control signals are provided by the chip to interface directly to the display. Simply choose your display and interface it to the GOLDELOX on your application board. This offers enormous advantage to the designer in development time and cost saving and takes away all of the burden of low level design.

The PmmC/Firmware file is also set to execute the Display Initialization routines internally. Hence each display requires a dedicated PmmC/Firmware file to be loaded to the GOLDELOX processor.

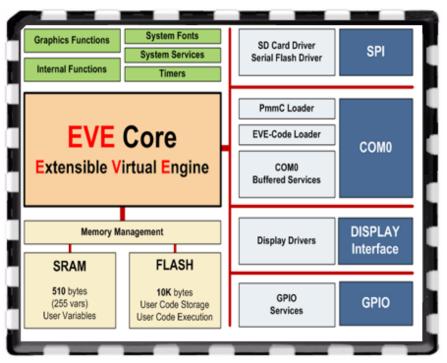


#### 4. GOLDELOX Features

- O1 Supports 80-Series 8 bit wide CPU interface OLED/LCD displays
- 02 10KB FLASH Memory, 510Bytes RAM
- O3 EVE uses 1/10th of the code-space compared to most other processor implementations
- 1 x Asynchronous hardware serial port
- Dedicated SPI to communicate with the micro-SD Card
- micro-SD/SDHC card support
- 2 x GPIOs

Function	101	102
Digital Input	Yes	Yes
Digital Output	Yes	Yes
A/D Conversion 8/10 bits	Yes	No
Dallas 1-Wire Support	Yes	Yes
Sound Generation, RTTL Tunes	Yes	Yes
Joystick – 5 Position Multiswitch	Yes	No

- 1 x 32 bit free running System timer with 1ms resolution
- 4 x 16 bit timers with 1ms resolution
- 128 High Level Internal Functions



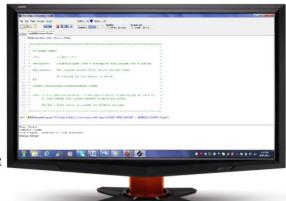
## 5. Getting Started

Getting started with a GOLDELOX Display Module is as simple as connecting the 4D Programming Cable to the Display Module, and choosing your Product and Development Environment in the 4D Workshop4 IDE.

4D Workshop4 IDE guides you through the relevant Aid Tools with adequate explanation to get your Application up and running in no time.









### 6. Development Environment

Workshop4 is a comprehensive software IDE tool suite that provides an integrated software development platform for all of the 4D family of processors and modules. The Workshop4 IDE supports three different Development Environments for the user, to cater for different requirements and skill level.



**Designer:** The Designer environment enables the user to write 4DGL code in its natural form to program the Display Module.



ViSi: A visual programming experience, suitably called ViSi, enables drag-and-drop type placement of objects to assist with 4DGL code generation and allows the user to visualise how the display will look while being developed.



Serial: A Serial environment is also provided to transform the Display Module into a slave serial module, allowing the user to control the display from any host microcontroller or device with a serial port.

### 7. 4DGL Language

GOLDELOX driven by EVE, is a proprietary, high performance virtual processor with an extensive byte-code instruction set, optimised to execute compiled 4DGL programs. 4DGL (4D Graphics Language) was specifically developed from ground up for the EVE engine core. It is a high level language which is easy to learn and simple to understand, yet powerful enough to tackle many embedded graphics applications.

4DGL is a graphics oriented language allowing rapid application development. The syntax structure was designed using elements of popular languages such as C, Basic and Pascal. Programmers familiar with these languages will feel comfortable with 4DGL. It includes many familiar instructions such as IF..ELSE..ENDIF, WHILE..WEND, REPEAT..UNTIL, GOSUB..ENDSUB, GOTO, PRINT as well as some specialised instructions SERIN, SEROUT, GFX\_LINE, GFX\_CIRCLE and many more.

```
#platform "GOLDELOX-GFX2"
var rad, color, counter;
func main()
  gfx_Cls();
  color := 0;
  gfx Set(PEN SIZE, OUTLINE);
  while(1)
    rad := 5;
    while(rad < 60)
      color := RAND();
      gfx Circle(90, 74, rad, color);
      gfx Rectangle(5, 5, rad, rad++, color^0xF00F);
      gfx Line(90, 74, 20, rad, color^0x0FF0);
      rad := rad + 8:
      pause(20);
    wend
  wend
endfunc
```

## 8. Display Modules

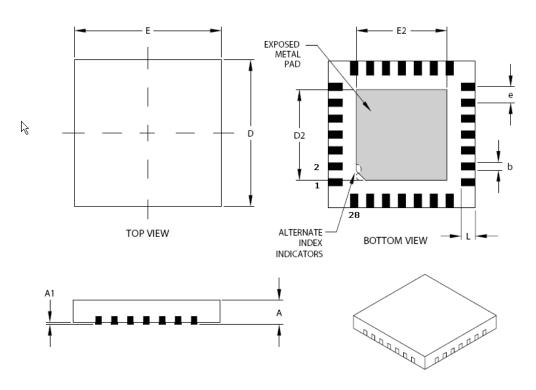
**4D Systems** offers four different display modules, spread across microOLED and microLCD range, driven by the GOLDELOX Processor. Details on individual modules could be found from the Product Brief, Datasheet or 4D Systems website.





## 9. Mechanical Dimensions

#### 28 Pin QFN28 JEDEC MO-220



	Units	INCHES			MILLIMETERS		
Dimension Limi	ts	MIN NOM MAX		MIN	NOM	MAX	
Pitch	e	.026 BSC			0.65 BSC		
Overall Height	Α	.031	.035	.039	0.80	0.90	1.00
Standoff	A1	.000	.001	.002	0.00	0.02	0.05
Contact Thickness	A3	.008 REF			0.20 REF		
Overall Width	Е	.232	.236	.240	5.90	6.00	6.10
Exposed Pad Width	E2	.140	.146	.152	3.55	3.70	3.85
Overall Length	D	.232	.236	.240	5.90	6.00	6.10
Exposed Pad Length	D2	.140	.146	.152	3.55	3.70	3.85
Contact Width	b	.009	.011	.013	0.23	0.28	0.33
Contact Length	L	.018	.022	.024	0.45	0.55	0.65

#### **Proprietary Information**

The information contained in this document is the property of 4D Systems Pty. Ltd. and may be the subject of patents pending or granted, and must not be copied or disclosed with out prior written permission.

4D Systems endeavours to ensure that the information in this document is correct and fairly stated but does not accept liability for any error or omission. The development of 4D Systems products and services is continuous and published information may not be up to date. It is important to check the current position with 4D Systems. 4D Systems reserves the right to modify, update or makes changes to Specifications or written material without prior notice at any time.

All trademarks belong to their respective owners and are recognised and acknowledged.

#### **Disclaimer of Warranties & Limitation of Liability**

4D Systems makes no warranty, either express or implied with respect to any product, and specifically disclaims all other warranties, including, without limitation, warranties for merchantability, non-infringement and fitness for any particular purpose. Information contained in this publication regarding device applications and the like is provided only for your convenience and may be superseded by updates. It is your responsibility to ensure that your application meets with your specifications.

In no event shall 4D Systems be liable to the buyer or to any third party for any indirect, incidental, special, consequential, punitive or exemplary damages (including without limitation lost profits, lost savings, or loss of business opportunity) arising out of or relating to any product or service provided or to be provided by 4D Systems, or the use or inability to use the same, even if 4D Systems has been advised of the possibility of such damages.

4D Systems products are not fault tolerant nor designed, manufactured or intended for use or resale as on line control equipment in hazardous environments requiring fail – safe performance, such as in the operation of nuclear facilities, aircraft navigation or communication systems, air traffic control, direct life support machines or weapons systems in which the failure of the product could lead directly to death, personal injury or severe physical or environmental damage ('High Risk Activities'). 4D Systems and its suppliers specifically disclaim any expressed or implied warranty of fitness for High Risk Activities.

Use of 4D Systems' products and devices in 'High Risk Activities' and in any other application is entirely at the buyer's risk, and the buyer agrees to defend, indemnify and hold harmless 4D Systems from any and all damages, claims, suits, or expenses resulting from such use. No licenses are conveyed, implicitly or otherwise, under any 4D Systems intellectual property rights.



For additional information on GOLDELOX Processor, please refer to the GOLDELOX Datasheet or visit 4D Systems website at <a href="https://www.4dsystems.com.au">www.4dsystems.com.au</a>

If you require specific help with a 4D Systems product, information can be sourced from the FAQ and relevant forum threads on the website, or by contacting a direct member of our Tech Support team at 4D Systems at <a href="mailto:support@4dsystems.com.au">support@4dsystems.com.au</a>
For enquiries regarding sales, distributors, or business relations, please contact Sales at <a href="mailto:sales@4dsystems.com.au">sales@4dsystems.com.au</a>