

SPECIFICATION FOR APPROVAL

CustomerDPC	
Description. DC FAN	
Part No.	REV.
Delta Model No. GFM0412SS-DE1PB7Q	REV. 00
Sample Issue No.	
Sample Issue Date. Sep.18 2015	
PLEASE SEND ONE COPY OF TH	HIS SPECIFICATION BACK
AFTER YOU SIGNED APPROVAL	FOR PRODUCTION PRE-
ARRANGMENT.	
APPROVED BY:	
DATE :	

DELTA ELECTRONICS, INC. TAOYUAN PLANT 252, SHANG YING ROAD, KUEI SAN INDUSTRIAL ZONE TAOYUAN SHIEN, TAIWAN, R.O.C. TEL:886-(0)3-3591968 FAX:886-(0)3-3591991

DELTA ELECTRONICS, INC. 252, SHANG YING ROAD, KUEI SAN TAOYUAN HSIEN 333, TAIWAN, R. O. C.

TEL: 886-(0)3-3591968 FAX: 886-(0)3-3591991

NONE		
DESCRIPTION:		

DELTA ELECTRONICS, INC. 252, SHANG YING ROAD, KUEI SAN TAOYUAN HSIEN 333, TAIWAN, R. O. C.

TEL: 886-(0)3-3591968 FAX: 886-(0)3-3591991

SPECIFICATION FOR APPROVAL

Customer: DPC	
Description: DC FAN	
Customer P/N:	REV:
Delta Model NO.: GFM0412SS-DE1PB7Q	Delta safety model NO.: GFM0412SS-DE1
Sample Rev: 00	Issue NO:
Sample Issue Date: Sep.18 2015	Quantity:

1. SCOPE:

THIS SPECIFICATION DEFINES THE ELECTRICAL AND MECHANICAL CHARACTERISTICS OF THE DC BRUSHLESS AXIAL FLOW FAN.

2. CHARACTERS:

ITEM	DESCRIPTION			
RATED VOLTAGE	12 VDC			
OPERATION VOLTAGE	10.8 - 12.6 VDC			
INPUT CURRENT (AVG)	1.10 (MAX. 1.40) A			
(FREE AIR)	SAFETY CURRENT ON LABEL: 1.40A			
INPUT POWER (AVG)	12.60 (MAX. 16.80) W			
	FRONT 19000±10% R.P.M.			
SPEED	REAR 19250±10% R.P.M.			
MAX. AIR FLOW (AT ZERO STATIC PRESSURE)	0.610 (MIN. 0.549) M ³ /MIN. 21.56 (MIN. 19.40) CFM			
MAX. AIR PRESSURE (AT ZERO AIRFLOW)	86.78 (MIN. 70.29) mmH $_2$ 0 3.416 (MIN. 2.767) inchH $_2$ 0			
ACOUSTICAL NOISE (AVG.)	68.5 (MAX. 72.5) dB-A			
INSULATION TYPE	UL: CLASS A			

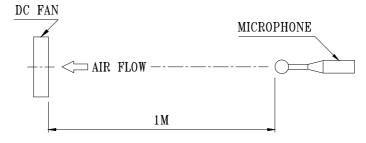
(continued)

PART NO:		 	
DELTA MODEL:	GFM0412SS-DE1PB7Q		

I				
INSULATION STRENGTH	10 MEG OHM MIN. AT 500 VDC (BETWEEN FRAME AND (+) TERMINAL)			
DIELECTRIC STRENGTH	5 mA MAX. AT 500 VAC 50/60 Hz ONE MINUTE, (BETWEEN FRAME AND (+) TERMINAL)			
LIFE EXPECTANCY (AT LABEL VOLTAGE)	70,000 HOURS CONTINUOUS OPERATION AT 40 °C WITH 15 ~ 65 %RH.			
ROTATION	CLOCKWISE VIEW FROM NEME PLATE SIDE.			
OVER CURRENT SHUT DOWN	THE CURRENT WILL SHUT DOWN , WHEN ROTOR LOCKED AND FIXED.			

NOTES:

- 1. ALL READINGS ARE MEASURED AFTER STABLY WARMING UP THROUGH 10 MINUTES.
- 2. STANDARD AIR PROPERTY IS AIR AT (Td) 25°C TEMPERATURE, (RH) 65% RELATIVE HUMIDITY, AND (Pb) 760 mmHg BAROMETRIC PRESSURE.
- 3. THE VALUES WRITTEN IN PARENS, (), ARE LIMITED SPEC.
- 4. THE CHARACTERS SHOWED IN PAGE 1 IS THE CONDITION OF BOTH FANS RUN.
- 5. ACOUSTICAL NOISE MEASURING CONDITION:



NOISE IS MEASURED AT RATED VOLTAGE IN FREE AIR IN ANECHOIC CHAMBER WITH B & K SOUND LEVEL METER WITH MICROPHONE AT A DISTANCE OF ONE METER FROM THE FAN INTAKE.

page: 2

PART :	NO:		 	
DELTA	MODEL:	GFM0412SS-DE1PB7Q		

3. MECHANICAL:

3-1.	DIMENSIONS SEE	DIMENSIONS DRAWING
3-2.	FRAME	PLASTIC UL: 94V-0
3-3.	IMPELLER	PLASTIC UL: 94V-0
3-4.	BEARING SYSTEM	- TWO BALL BEARINGS
3-5.	WEIGHT (FAN)	102 GRAMS

4. ENVIRONMENTAL:

4-1. OPERATING TEMPERATURE	-10	T0	+7	0 I)EGI	REF	; C
4-2. STORAGE TEMPERATURE	-40	T0	+7	5 I)EGI	REE	C C
4-3. OPERATING HUMIDITY			5	TO	90	%	RH
4-4. STORAGE HUMIDITY			5	TO	95	%	RH

5. PROTECTION:

5-1. LOCKED ROTOR PROTECTION

IMPEDANCE OF MOTOR WINDING PROTECTS MOTOR FROM FIRE IN 96 HOURS OF LOCKED ROTOR CONDITION AT THE RATED VOLTAGE.

5–2. POLARITY PROTECTION


BE CAPABLE OF WITHSTANDING IF REVERSE CONNECTION FOR POSITIVE AND NEGATIVE LEADS.

6. RE OZONE DEPLETING SUBSTANCES:

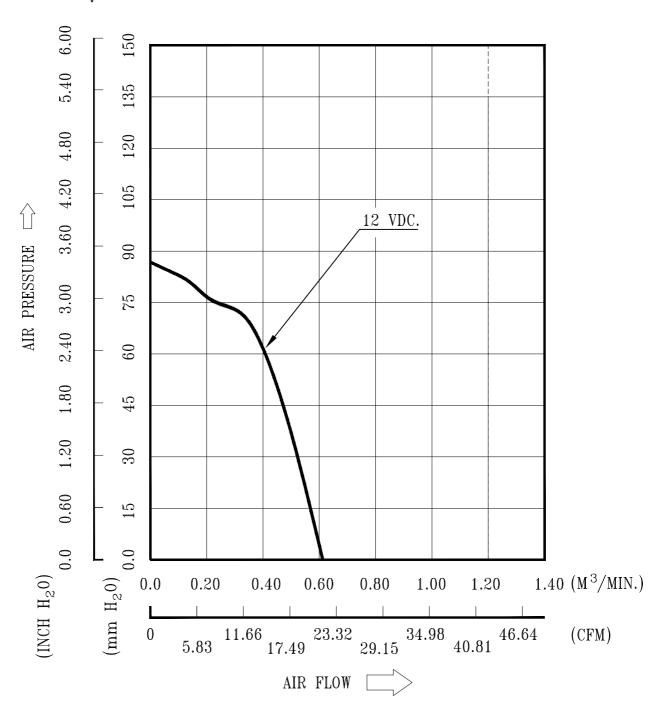
6-1. NO CONTAINING PBBs, PBB0s, CFCs, PBBEs, PBDPEs AND HCFCs.

7. PRODUCTION LOCATION

7-1. PRODUCTS WILL BE PRODUCED IN CHINA.



8. P & Q CURVE:



* TEST CONDITION: INPUT VOLTAGE ----- OPERATION VOLTAGE TEMPERATURE ----- ROOM TEMPERATURE HUMIDITY ------ 65%RH

page: 4 A00

PART NO:
DELTA MODEL: GFM0412SS-DE1PB7Q

9. DIMENSION DRAWING:

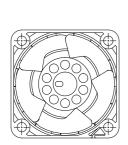


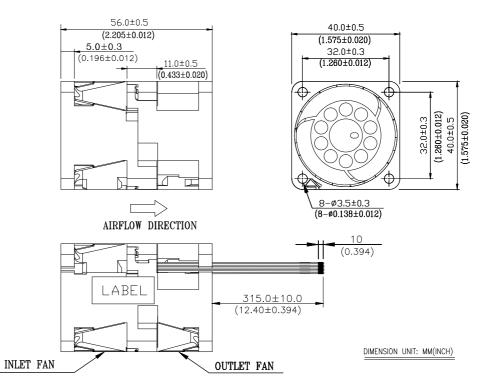
□R



ΠR







NOTES:

1. CABLE WIRE UL:1061 AWG#28

RED WIRE ---- 12V (FRONT FAN / 5 BLADES)
YELLOW WIRE ---- FOO (FRONT FAN / 5 BLADES)
BLACK WIRE ---- GND (FRONT FAN / 5 BLADES)
BLUE WIRE ---- PWM (FRONT FAN / 5 BLADES)
GRAY WIRE ---- GND (REAR FAN / 3 BLADES)
GREEN WIRE ---- PWM (REAR FAN / 3 BLADES)
ORANGE WIRE ---- 12V (REAR FAN / 3 BLADES)
WHITE WIRE ---- FOO (REAR FAN / 3 BLADES)

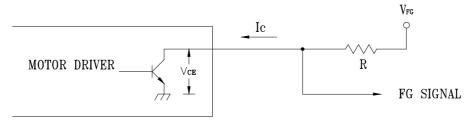
2. THIS PRODUCT IS ROHS COMPLIANT

PART NO:

DELTA MODEL: GFM0412SS-DE1PB7Q

10. FREQUENCY GENERATOR (FG) SIGNAL:

10-1. OUTPUT CIRCUIT - OPEN COLLECTOR MODE:



CAUTION:

THE LEAD WIRE OF FG SIGNAL CAN NOT TOUCH THE LEAD WIRE OF POSITIVE OR NEGATIVE.

10−2. SPECIFICATION:

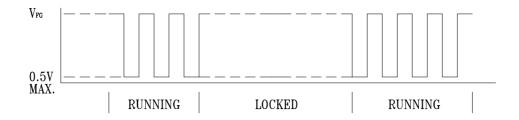
$$V_{CE}$$
 (sat)=0.5V MAX.

$$V_{FG} = 13.2 \text{VDC MAX}.$$

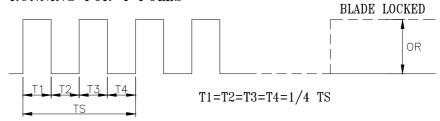
$$I_c = 5 \text{mA MAX}.$$

$$R \ge V_{FG} / I_C$$

10-3. FREQUENCY GENERATOR WAVEFORM:



FAN RUNNING FOR 4 POLES



N=R.P.M TS=60/N(SEC)

*VOLTAGE LEVEL AFTER BLADE LOCKED

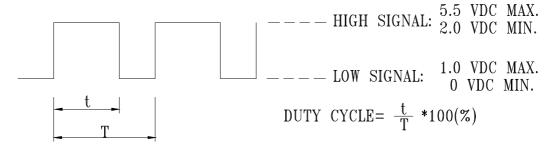
*4 POLES

PART NO:

DELTA MODEL: GFM0412SS-DE1PB7Q

11. PWM CONTROL SIGNAL:

SIGNAL VOLTAGE RANGE: 0~5.5VDC



- THE PREFERRED OPERATING POINT FOR THE FAN IS 25K HZ.
- AT 100% DUTY CYCLE, THE ROTOR WILL SPIN AT MAXIMUM SPEED.
- AT 0% DUTY CYCLE, THE ROTOR WILL SPIN AT MINMUM SPEED.
- WITH CONTROL SIGNAL LEAD DISCONNECTED, THE FAN WILL SPIN AT MAXIMUM SPEED.

12. SPEED VS PWM CONTROL SIGNAL: (AT RATED VOLTAGE & PWM FRUQUENCY=25KHZ)

DUTY CYCLE (%)	SPEED R.I	P.M. (REF.)	CURRENT (A) TYP.
DOTT CICLE (%)	FRONT	REAR	TOTAL
100	19000±10%	19250±10%	1.10 (1.40 max.)
50	10450±10%	10400±10%	0.28
0	1800±800	1600±700	0.065

(FREE AIR)

13. PWM CONTROL LEAD WIRE INPUT IMPEDANCE:



13-1. THE FAN SPEED WILL DEFAULT TO MAXIMUM WHEN THE SPEED CONTROL INPUT IS LEFT UNCONNECTED.

page: 7



Application Notice

- 1. Delta will not guarantee the performance of the products if the application condition falls outside the parameters set forth in the specification.
- 2. A written request should be submitted to Delta prior to approval if deviation from this specification is required.
- 3. Please exercise caution when handling fans. Damage may be caused when pressure is applied to the impeller, if the fans are handled by the lead wires, or if the fan was hard-dropped to the production floor.
- 4. Except as pertains to some special designs, there is no guarantee that the products will be free from any such safety problems or failures as caused by the introduction of powder, droplets of water or encroachment of insect into the hub.
- 5. The above-mentioned conditions are representative of some unique examples and viewed as the first point of reference prior to all other information.
- 6. It is very important to establish the correct polarity before connecting the fan to the power source. Positive (+) and Negative (-). Damage may be caused to the fans if connection is with reverse polarity, if there is no foolproof method to protect against such error specifically mentioned in this spec.
- 7. Delta fans without special protection are not suitable where any corrosive fluids are introduced to their environment.
- 8. Please ensure all fans are stored according to the storage temperature limits specified. Do not store fans in a high humidity environment. We highly recommend performance testing is conducted before shipping, if the fans have been stored over 6 months.
- 9. Not all fans are provided with the Lock Rotor Protection feature. If you impair the rotation of the impeller for the fans that do not have this function, the performance of those fans will lead to failure.
- 10. Please be cautious when mounting the fan. Incorrect mounting of fans may cause excess resonance, vibration and subsequent noise.
- 11. It is important to consider safety when testing the fans. A suitable fan guard should be fitted to the fan to guard against any potential for personal injury.
- 12. Except where specifically stated, all tests are carried out at room (ambient) temperature and relative humidity conditions of 25°C, 65% RH. The test value is only for fan performance itself.
- 13. Be certain to connect an " $4.7\mu F$ or greater" capacitor to the fan externally when the application calls for using multiple fans in parallel, to avoid any unstable power.

Doc. No: FMBG-ES Form 001 Rev. 0001 Date: June 24, 2009

Mouser Electronics

Authorized Distributor

Click to View Pricing, Inventory, Delivery & Lifecycle Information:

Delta Electronics:

GFM0412SS-DE1PB7Q