

BODY - BRASS, GOLD PLATING CONTACT - BRASS, GOLD PLATING INSULATOR - PTFE

2. ELECTRICAL:

A. IMPEDANCE: 50 OHM

B. FREQUENCY RANGE: DC 2-4 GHz

MECHANICAL:

A. DURABILITY: 500 CYCLES MIN.

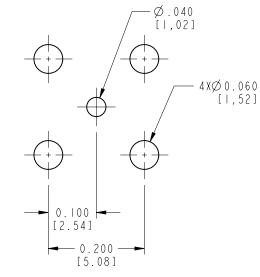
B. TEMPERATURE RANGE: -65° C TO +165° C

4. PACKAGING:

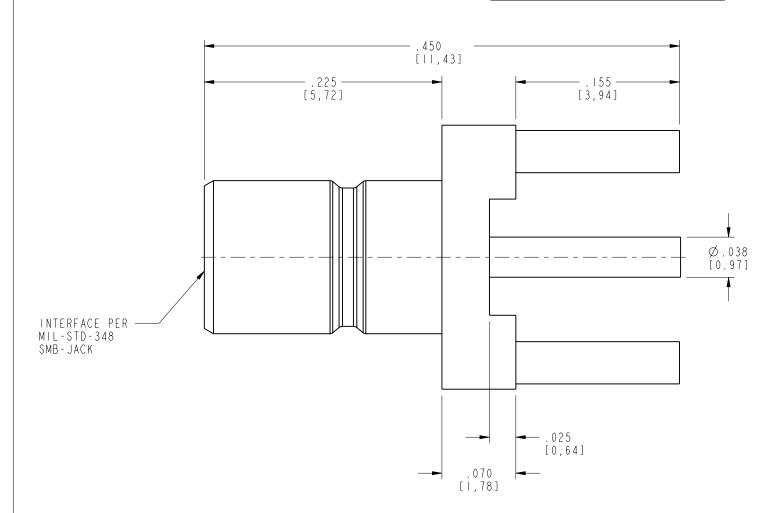
A. QUANTITY: SINGLE PACK

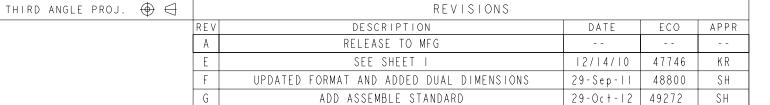
B. MARKING: BAG TO BE MARKED

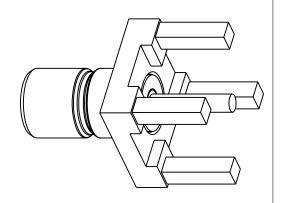
"AMPHENOL, 903-415J-51P, AND DATE CODE"



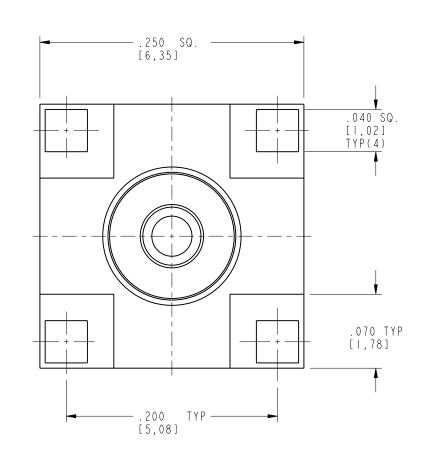
RECOMMENDED PCB MOUNTING DIMENSIONS







SCALE 5.000



CUSTOMER OUTLINE DRAWING

ALL OTHER SHEETS ARE FOR INTERNAL USE ONLY

UNLESS OTHERWISE SPECIFIED, DIMENSIONS ARE IN METRIC AND TOLERANCES ARE:	T
< 0.5mm 0.5 - 6mm 6 - 30mm 30 - 120mm ANGLES	
\pm 0.05mm \pm 0.1mm \pm 0.2mm \pm 0.3mm \pm 1°	
	L
or disclosed by said drawings, specifications, or other data.	ł
	<0.5mm 0.5 - 6mm 6 - 30mm 30 - 120mm ANGLES

MATERIAL	DRAWN F.WANG	DATE 27-Sep-11	Ţ-
-	ENGINEER F.S. HULL	DATE 2 - 27 - 9 I	
REFERENCE EAR 961399 3 615X-976-100	APPROVED	DATE	1
	S. HSIEH	27-Sep-II	3
	CAD FILE		T
FINISH	Root Folder/SMB/	Root Folder/SMB/903-415J-51P	

ΤI	TLE	
		JACK MOUNT
	ICD	MOONI

SCALE: II.0:I.0 SHEET 2 OF 2 DWG SIZE REV G В

Amphenol RF Danbury CT USA, Tainan, Taiwan, Shenzhen, China www.amphenolrf.com

DRAWING NO.	903-415J-5IP
ITEM NO.	903-415J-51P
PART NO.	903-415J-51P

Mouser Electronics

Authorized Distributor

Click to View Pricing, Inventory, Delivery & Lifecycle Information:

<u>Amphenol</u>: 903-415J-51P