Vishay Dale

AUTOMOTIVE GRADE

RoHS


HALOGEN

FREE

GREEN

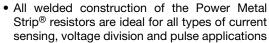
(5-2008)

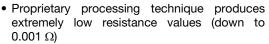
Power Metal Strip[®] Resistors, Low Value (down to 0.001 Ω), Surface Mount

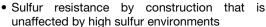


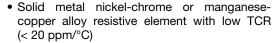
FEATURES

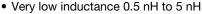
- Molded high temperature encapsulation
- Improved thermal management incorporated into design











- Low thermal EMF (< 3 μV/°C)
- • Integral heat sink not utilized for resistance values less than 0.0075 Ω
- AEC-Q200 qualified ⁽¹⁾
- Material categorization: for definitions of compliance please see <u>www.vishav.com/doc?99912</u>



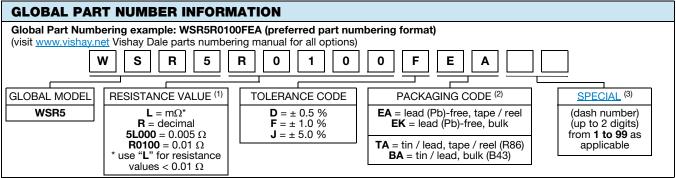
Models Available

- * This datasheet provides information about parts that are RoHS-compliant and/or parts that are non-RoHS-compliant. For example, parts with lead (Pb) terminations are not RoHS-compliant. Please see the information/tables in this datasheet for details
- Follow link to Overview of Automotive Grade Products for more details: www.vishay.com/doc?49924
- (1) Flame retardance test may not be applicable to some resistor technologies

STANDARD ELECTRICAL SPECIFICATIONS						
GLOBAL MODEL	SIZE	POWER RATING P _{70 °C}	RESISTANCE VALUE RANGE Ω		WEIGHT (typical)	
MODEL		W	Tol. ± 0.5 %	Tol. ± 1.0 %	g/1000 pieces	
WSR5	4527	5.0 ⁽¹⁾	0.01 to 0.3	0.001 to 0.3	476	

Notes

- · Part marking: DALE, model, value, tolerance, date code
- (1) The WSR5 is rated at 5 W with terminal temperature maintained ≤ 120 °C



Notes

Revision: 11-Jul-2018

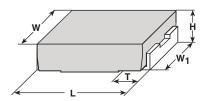
- (1) WSR Marking (<u>www.vishay.com/doc?30327</u>)
- (2) Packaging code: EB (lead (Pb)-free) and TB (tin / lead) are non-standard packaging codes designating 1000 piece reels. These non-standard packaging codes are identical to our standard EA (lead (Pb)-free) and TA (tin / lead), except that they have a package quantity of 1000 pieces
- ³⁾ Follow link for customization capabilities: www.vishay.com/doc?48163

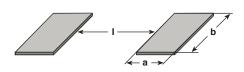
Document Number: 31059

Vishay Dale

TECHNICAL SPECIFICATIONS				
PARAMETER	UNIT	WSR5 RESISTOR CHARACTERISTICS		
Temperature coefficient	ppm/°C	$\begin{array}{l} \pm \ 75 \ \text{for} \ 0.01 \ \Omega \ \text{to} \ 0.3 \ \Omega; \pm \ 110 \ \text{for} \ 0.005 \ \Omega \ \text{to} \ 0.0099 \ \Omega; \\ \pm \ 300 \ \text{for} \ 0.004 \ \Omega \ \text{to} \ 0.0049 \ \Omega; \pm \ 450 \ \text{for} \ 0.003 \ \Omega \ \text{to} \ 0.0039 \ \Omega; \\ \pm \ 600 \ \text{for} \ 0.002 \ \Omega \ \text{to} \ 0.0029 \ \Omega; \pm \ 750 \ \text{for} \ 0.001 \ \Omega \ \text{to} \ 0.0019 \ \Omega \end{array}$		
Element TCR	ppm/°C	< 20		
Dielectric withstanding voltage	V _{AC}	> 500		
Insulation resistance	Ω	> 109		
Operating temperature range	°C	-65 to +275		
Maximum working voltage	V	(P x R) ^{1/2}		

DIMENSIONS in inches (millimeters)





Notes

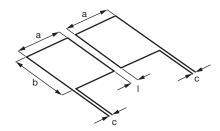
- 3D models available: www.vishay.com/doc?30342
- Surface mount solder profile recommendations: www.vishay.com/doc?31052

MODEL	DIMENSIONS				SOLDER PAD DIMENSIONS			
WIODEL	L	Н	Т	w	W ₁	а	b	- 1
WSR5	0.455 ± 0.032 (11.56 ± 0.813)		0.100 ± 0.010 (2.54 ± 0.254)			0.155 (3.94)	0.230 (5.84)	0.205 (5.21)

Note

• Sensing locations are based on the construction of the part; terminals are wrapped from the outside to underneath. These options place the sensing location nearest the temperature stable resistance element, which minimizes contact resistance and optimizes TCR

TYPICAL SENSING LAYOUT

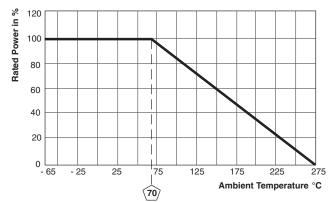


а	b	С	I
0.155	0.230	0.020	0.205
(3.94)	(5.84)	(0.51)	(5.21)

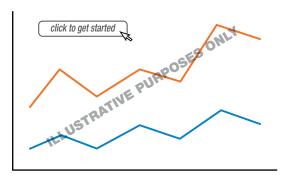
www.vishay.com

Vishay Dale

DERATING



PULSE CAPABILITY



www.vishay.com/resistors/power-metal-strip-calculator

PERFORMANCES				
TEST	CONDITIONS OF TEST			
Thermal shock	-55 °C to +150 °C, 1000 cycles, 15 min at each extreme	± 0.5 %		
Short time overload	3x rated power for 5 s	± 2.0 %		
Low temperature storage	-65 °C for 24 h	± 0.5 %		
High temperature exposure	1000 h at + 275 °C	± 1.0 %		
Bias humidity	+85 °C, 85 % RH, 10 % bias, 1000 h	± 0.5 %		
Mechanical shock	100 g's for 6 ms, 5 pulses	± 0.5 %		
Vibration	Frequency varied 10 Hz to 2000 Hz in 1 min, 3 directions, 12 h	± 0.5 %		
Load life	1000 h at 70 °C	± 2.0 %		
Resistance to solder heat	260 ± 3 °C 10 s to 12 s dwell, 25 mm/s emergence	± 0.5 %		
Moisture resistance	MIL-STD-202, method 106, 0 % power, 7a and 7b not required	± 0.5 %		

PACKAGING (1)					
MODEL	REEL				
	TAPE WIDTH	DIAMETER	PIECES/REEL	CODE	
WSR5	24 mm/embossed plastic	330 mm/13"	1500	EA	

Notes

- Embossed Carrier Tape per EIA-481
- (1) Additional packaging details at www.vishay.com/doc?20051



Legal Disclaimer Notice

Vishay

Disclaimer

ALL PRODUCT, PRODUCT SPECIFICATIONS AND DATA ARE SUBJECT TO CHANGE WITHOUT NOTICE TO IMPROVE RELIABILITY, FUNCTION OR DESIGN OR OTHERWISE.

Vishay Intertechnology, Inc., its affiliates, agents, and employees, and all persons acting on its or their behalf (collectively, "Vishay"), disclaim any and all liability for any errors, inaccuracies or incompleteness contained in any datasheet or in any other disclosure relating to any product.

Vishay makes no warranty, representation or guarantee regarding the suitability of the products for any particular purpose or the continuing production of any product. To the maximum extent permitted by applicable law, Vishay disclaims (i) any and all liability arising out of the application or use of any product, (ii) any and all liability, including without limitation special, consequential or incidental damages, and (iii) any and all implied warranties, including warranties of fitness for particular purpose, non-infringement and merchantability.

Statements regarding the suitability of products for certain types of applications are based on Vishay's knowledge of typical requirements that are often placed on Vishay products in generic applications. Such statements are not binding statements about the suitability of products for a particular application. It is the customer's responsibility to validate that a particular product with the properties described in the product specification is suitable for use in a particular application. Parameters provided in datasheets and / or specifications may vary in different applications and performance may vary over time. All operating parameters, including typical parameters, must be validated for each customer application by the customer's technical experts. Product specifications do not expand or otherwise modify Vishay's terms and conditions of purchase, including but not limited to the warranty expressed therein.

Except as expressly indicated in writing, Vishay products are not designed for use in medical, life-saving, or life-sustaining applications or for any other application in which the failure of the Vishay product could result in personal injury or death. Customers using or selling Vishay products not expressly indicated for use in such applications do so at their own risk. Please contact authorized Vishay personnel to obtain written terms and conditions regarding products designed for such applications.

No license, express or implied, by estoppel or otherwise, to any intellectual property rights is granted by this document or by any conduct of Vishay. Product names and markings noted herein may be trademarks of their respective owners.

Mouser Electronics

Authorized Distributor

Click to View Pricing, Inventory, Delivery & Lifecycle Information:

Vishay:

```
WSR5R0500DEK WSR5R1000DEK WSR5R0200FBA WSR5R1000FEA WSR5R0470FEA WSR5R0220DEA
WSR5R0250DEA WSR5R2700FEA WSR5R2800FEA WSR5R2000FTA WSR5R1000FEK WSR5R2000FEA
WSR5R2000FEB WSR5R0250FBA WSR5R0500FEK WSR5R0100FEA WSR5R0200FEA WSR5R0150FEA
WSR5R0500FEA WSR5R0500FEA WSR5R0249FEA WSR5R0180FEA WSR5R1800FEA WSR5R0300FEA
WSR5R2260FEA WSR5R0350FEA WSR5R0180FEK WSR5R0800FEA WSR5R0700FEA WSR5R0900FEA
WSR5R0100DEA WSR5R2500FEA WSR5R0400FEA WSR5R1500FEA WSR5R1620FEA WSR5R0400FEA
WSR5R1000DEA WSR5SR1500DEA WSR5R0250FEA WSR5R0300DEA WSR5R1580FEA WSR5R0450FEA
WSR5R0600FEA WSR5R1500DEA WSR5R1200FEA WSR5R0500DEA WSR5R0200DEA WSR5R1500FEA
WSR5R0100FEK WSR5R3000FEA WSR5SL000FEA WSR5R0500DEA WSR5R0200DEA WSR5R1500FEA
WSR5R0100FEK WSR5R3000FEA WSR5SL000FEA WSR5R0500DEA WSR5R0200DEA WSR5R0200FEA
WSR5R0100FEK WSR5R0150FEK WSR5R0200FEA WSR5R0200FEK WSR5R0300DEK
WSR5R0250FEK WSR5R0220DEK WSR5R0200FEK WSR5R0250DEK WSR5R0200DEK
WSR5R7700FEK WSR5R0400FEK WSR5R0200FEA WSR5R1000FEA WSR5R0330FEA
WSR5R7700FEK WSR5R0400FEK WSR5R0100DEK WSR5R11000FEA WSR5R0330FEA
WSR5SR2700FEA WSR5R0400FEK WSR5R0400FEA WSR5SL000FEA WSR5S11000FEA WSR5R0330FEA
WSR5SR2700FEK WSR5R0400FEK WSR5R0400FEA WSR5S11000FEA WSR5R0330FEA
WSR5S11000FEA WSR561000FEA WSR591000FEA WSR5711000FEA WSR5R0330FEA
WSR5S11000FEA WSR561000FEA WSR591000FEA WSR5711000FEA WSR5R03300FEA
WSR5S11000FEA WSR5R0400FEA WSR591000FEA WSR5711000FEA WSR5R03300FEA
WSR5S110000FEA WSR561000FEA WSR591000FEA WSR5511000FEA WSR5R03300FEA
```