
COMPLIANT HALOGEN

FREE



Ceramic Sandwich, Single-In-Line Thin Film Resistor, Through Hole Network (Low Profile 0.20 Custom)



Actual Size

Vishay Dale Thin Film presents a design concept in precision thin film resistor networks. The essence of this new concept is the marriage of two principle design elements . . . a unique resistive film, having electrical properties comparable to those of wire-wound resistors, and a rugged, low cost, ceramic package and an almost limitless variety of sizes and configurations.

FEATURES

- Gold-to-gold terminations. External leads are attached directly to gold pads on the ceramic substrate by thermo-compression bonding (no internal solder)
- Low profile (0.200 min.)
- · Custom pin-outs available
- Compliant to RoHS Directive 2002/95/EC
- Halogen-free according to IEC 61249-2-21 definition

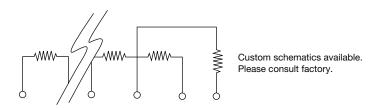
Note

* Pb containing terminations are not RoHS compliant, exemptions may apply

TYPICAL PERFORMANCE

	ABSOLUTE	TRACKING
TCR	25	2
	ABSOLUTE	RATIO
TOL.	0.05	0.01

SCHEMATIC

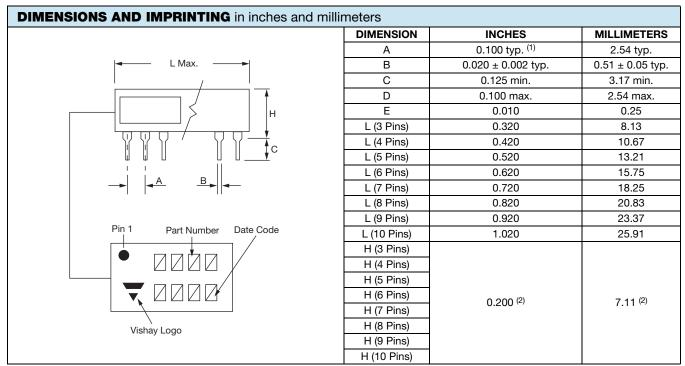


STANDARD ELECTRICAL SPECIFICATIONS					
TEST	SPECIFICATIONS		CONDITIONS		
Material	Passivated nichrome	Tantalum nitride	-		
Pin/Lead Number	3 to 10		-		
Resistance Range	20 Ω to 2000 k Ω (total)	20 Ω to 500 k Ω (total)	-		
TCR: Absolute	± 10 ppm/°C to ± 25 ppm/°C	± 50 ppm/°C to ± 100 ppm/°C	- 55 °C to + 125 °C		
TCR: Tracking	± 2 ppm/°C	± 5 ppm/°C	- 55 °C to + 125 °C		
Tolerance: Absolute	± 0.05 % to ± 1.0 %		+ 25 °C		
Tolerance: Ratio	± 0.01 % to ± 0.5 %	± 0.02 % to ± 0.5 %	+ 25 °C		
Power Rating: Resistor	100 mW (per element)		Typical at + 25 °C		
Power Rating: Package	-		-		
Stability: Absolute	$\Delta R \pm 0.05 \%$	$\Delta R \pm 0.1 \%$	2000 h at + 70 °C		
Stability: Ratio	ΔR ± 0.015 %	$\Delta R \pm 0.02 \%$	2000 h at + 70 °C		
Voltage Coefficient	< 0.1 ppm/V	< 0.1 ppm/V	-		
Working Voltage	100 V		-		
Operating Temperature Range	- 55 °C to + 125 °C		-		
Storage Temperature Range	- 55 °C to + 150 °C		-		
Noise	< - 30 dB		-		
Thermal EMF	< 0.08 μV/°C		-		
Shelf Life Stability: Absolute	ΔR ± 0.01 %		1 year at + 25 °C		
Shelf Life Stability: Ratio	ΔR ± 0.002 %		1 year at + 25 °C		

Revision: 20-Oct-11 Document Number: 60081



Vishay Dale Thin Film



Notes

- (1) Non-accum.
- (2) Resistance value and schematic dependent. By occupying more than one 0.100 inch square, higher values are available.

MECHANICAL SPECIFICATIONS		
Resistive Element	Passivated nichrome or tantalum nitride	
Substrate Material	Alumina	
Body	Ceramic	
Terminals	Copper alloy	
Plating	Gold	
Tin/Lead Option	Sn63	
Lead (Pb)-free Option	Sn96.5, Ag3.0, Cu0.5	
Tin/Lead and Lead (Pb)-free Finish	Hot solder dip	

ORDERING INFORMATION CHECK LIST Special requirements should be identified in advance, but as a minimum, you should have the following information ready. **ELECTRICAL MECHANICAL** 1. Resistors, by value and tolerance 1. Maximum allowable seated height (from PC board to top of 2. Reference resistor(s) and matching of which resistors to which reference resistors 2. Special marking concerns 3. Schematic pin out of package 3. Resistance by ratio 4. Absolute temperature coefficient of resistivity 4. Specify if lead (Pb)-free 5. Temperature tracking of subordinate resistors to reference resistor(s) 6. Maximum operating voltage 7. Resistor power ratings 8. Operating temperature range For additional assistance refer to Vishay Dale Thin Film's guide to understanding Thin Film precision.

Resistor networks or application engineering.

All standard products may be ordered directly from Vishay Dale Thin Film.





Vishay Dale Thin Film

GLOBAL PART NUMBER INFORMATION						
New Global Part Numbering: CS1xx-xxxBX						
C S 1 x GLOBAL MODEL (2 or 3 digits)	X X - X X X X X CUSTOM PART NUMBER (7 or 9 digits)	B X - x B X PACKAGING				
cs	1xx-xxx or	BX = Boxed				
	1xx-xxx-x					
Historical Part Number example: 1xx-xxx (for reference purposes only)						
1xx-xxx						
CUSTOM PART NUMBER						



Legal Disclaimer Notice

Vishay

Disclaimer

ALL PRODUCT, PRODUCT SPECIFICATIONS AND DATA ARE SUBJECT TO CHANGE WITHOUT NOTICE TO IMPROVE RELIABILITY, FUNCTION OR DESIGN OR OTHERWISE.

Vishay Intertechnology, Inc., its affiliates, agents, and employees, and all persons acting on its or their behalf (collectively, "Vishay"), disclaim any and all liability for any errors, inaccuracies or incompleteness contained in any datasheet or in any other disclosure relating to any product.

Vishay makes no warranty, representation or guarantee regarding the suitability of the products for any particular purpose or the continuing production of any product. To the maximum extent permitted by applicable law, Vishay disclaims (i) any and all liability arising out of the application or use of any product, (ii) any and all liability, including without limitation special, consequential or incidental damages, and (iii) any and all implied warranties, including warranties of fitness for particular purpose, non-infringement and merchantability.

Statements regarding the suitability of products for certain types of applications are based on Vishay's knowledge of typical requirements that are often placed on Vishay products in generic applications. Such statements are not binding statements about the suitability of products for a particular application. It is the customer's responsibility to validate that a particular product with the properties described in the product specification is suitable for use in a particular application. Parameters provided in datasheets and / or specifications may vary in different applications and performance may vary over time. All operating parameters, including typical parameters, must be validated for each customer application by the customer's technical experts. Product specifications do not expand or otherwise modify Vishay's terms and conditions of purchase, including but not limited to the warranty expressed therein.

Except as expressly indicated in writing, Vishay products are not designed for use in medical, life-saving, or life-sustaining applications or for any other application in which the failure of the Vishay product could result in personal injury or death. Customers using or selling Vishay products not expressly indicated for use in such applications do so at their own risk. Please contact authorized Vishay personnel to obtain written terms and conditions regarding products designed for such applications.

No license, express or implied, by estoppel or otherwise, to any intellectual property rights is granted by this document or by any conduct of Vishay. Product names and markings noted herein may be trademarks of their respective owners.

Mouser Electronics

Authorized Distributor

Click to View Pricing, Inventory, Delivery & Lifecycle Information:

Vishay:

CS6600552K000B8768 CS6201202K400B1661